AHAC-DT — MicroSet dual tech low/line voltage ceiling sensors

Project Name:	Prepared By:
Project Number:	Date:
Catalog Number:	Type:



AHAC-DT



AHSP20-MV

Ceiling sensors description

The dual technology sensor's combination of ultrasonic and passive infrared technologies offers the most complete sensing equipment available today. MicroSet self-adjusting dual technology sensors drastically simplify and reduce a contractor's installation and adjustment time period.

Design features

- · MicroSet self-adjusting time delay and sensitivity
- Products tested to NEMA WD 7 2011 Occupancy Motion Sensors Standard
- Built-in light level sensor (Low voltage only)
- BAS/HVAC isolated relay (Low voltage only)
- · Selectable walk-through mode (Low voltage only)
- Dual relay control (Low voltage only)
- Units available for control of single or two separate loads (Line voltage only)

Table 1. MicroSet dual tech - line voltage ceiling sensor

Catalog no.	Coverage	Field of view	Frequency	Features
☐ AHAC-DT-2000-MV	2000 sq. ft.	Two way (360°)	32 kHz	With daylight sensor
□ AHAC-DT-2000-DMV	2000 sq. ft.	Two way (360°)	32 kHz	Dual relay with daylight sensor
☐ AHAC-STEM	_	_		_

Table 2. MicroSet dual tech - low voltage ceiling sensor

Catalog no.	Coverage	Field of view	Frequency	Features
☐ AHAC-DT-2000	2000 sq. ft.	Two way (360°)	32 kHz	-
☐ AHAC-DT-1000	1000 sq. ft.	Two way (360°)	32 kHz	_
☐ AHAC-DT-0501	500 sq. ft	One way (180°)	40 kHz	_
☐ AHAC-STEM	_	_		_

Table 3. Heavy duty switchpack

Catalog no.	Description	Features
☐ AHSP20-MV*	Heavy duty switchpack	Capable of switching up to 20A

^{*}For more information about switchpack visit our website at www.eaton.com/wiringdevices

Compliances, specifications and availability are subject to change without notice.



Project Name:	Prepared By:				
Project Number:	Date:				
Catalog Number:	Type:				

Applications

The MicroSet self-adjusting technology continuously monitors multiple sub-frequencies in the event that if a continuous Doppler shift occurs, such as those created by airflow from an air duct, the sensor will identify the noise as continuous and then block it out of view at a select sub-frequency. It will continue to monitor other sub-frequencies for human motion. This avoids false-activation, while still maintaining the high level of sensitivity that is necessary for sensing minor motion in a changing environment. Separate concurrent time delays for both Passive Infrared and Ultrasonic technologies avoid false activations or deactivations. In Automatic ON Mode, the lights turn ON when a person enters the room.

Table 4. Specifications

Catalog no.	AHAC-DT - low voltage series							
Technology	Passive Infrared (PIR) and Ultrasonic (US)							
Power Requirements	Input 10-30 VDC from Greengate Switchpack or Greengate system Maximum current needed is 25mA per sensor							
	Output Open collector output to switch up to ten Greengate Switchpacks Isolated Form C Relay Ratings: 1A 30 VDC/V/AC							
Time Delays Self-adjustable, 15 seconds/test (10 minut Auto), or Selectable 5, 15, 30 minutes, or Time Delay								
Coverage	500, 1000, and 2000 sq. ft.							
Light Level Sensing	0 to 300 foot-candles							
Operating Environment	Temperature: 32°F - 104°F (0°C - 40°C) Relative humidity: 20% to 90%, non-condensing (For indoor use only)							
Housing	Durable, injection molded housing. Polycarbonate resin complies with UL 94V-0							
Size	1.42"H x 4.5"W (36.068mm x 114.3mm)							
Mounting	Mounts directly to ceiling tile, to a 4" square box and round mud ring or to 4" octagon box							
LED Indicators	Red LED for PIR detection; Green LED for Ultrasonic detection							
Standards	FCC Compliant cULus Listed RoHS Compliant							

Table 5. Specifications

Catalog no.	AHAC-DT - line voltage series							
Technology	Passive Infrared (PIR) and Ultrasonic (US)							
Power Requirements	120 to 347 V/AC, 50/60 Hz - Neutral required							
	120 V/AC Incandescent/Tungsten - 0 to 800W, 50/60 Hz Fluorescent/Ballast - 0 to 1200W, 50/60 Hz Motor Load: 1/4 HP @ 125 V/AC							
	230 V/AC Fluorescent/Ballast - 0 to 1200W, 50/60 Hz							
	277 V/AC Fluorescent/Ballast - 0 to 2700W, 50/60 Hz							
	347 V/AC Fluorescent/Ballast - 0 to 1500W, 50/60 Hz							
Time Delays	Self-Adjusting, 15 seconds/test (10 minutes Auto), or Selectable 5, 15, 30 minutes							
Coverage	2000 sq. ft							
Light Level Sensing	0 to 300 foot-candles							
Operating Environment	Temperature: 32°F - 104°F (0°C - 40°C) Relative humidity: 20% to 90%, non-condensing (For indoor use only)							
Housing	Durable, injection molded housing. Polycarbonate resin complies with UL 94V-0							
Size	1.42"H x 4.5"W (36.068mm x 114.3mm)							
Mounting	Mounts directly to ceiling tile, to a 4" square box and round mud ring or to 4" octagon box							
LED Indicators	Red LED for PIR detection; Green LED for Ultrasonic detection							
Standards	FCC Compliant cULus Listed RoHS Compliant							

Table 6. Color information

W (White)



AHAC-DT – MicroSet dual tech low/line voltage ceiling sensor

Project Name:	Prepared By:					
Project Number:	Date:					
Catalog Number:	Type:					

Wiring diagrams

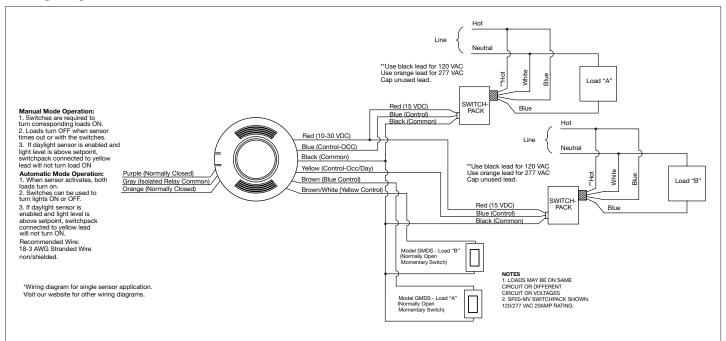


Figure 1. AHAC-DT-2000 Model

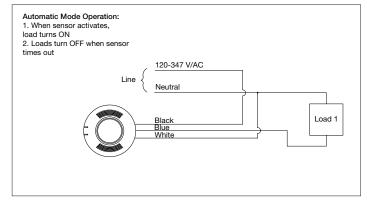


Figure 2. Single relay - line voltage series

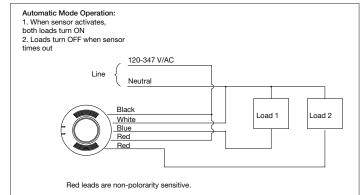
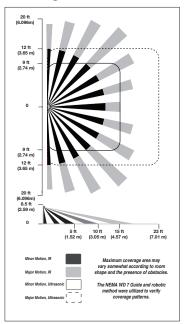
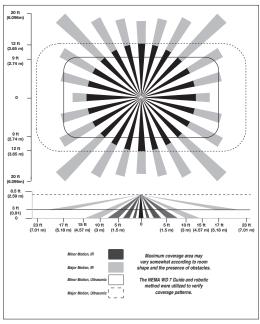


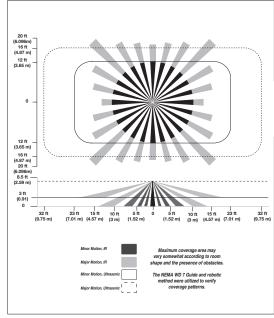
Figure 3. Dual relay - line voltage series

Project Name:	Prepared By:					
Project Number:	Date:					
Catalog Number:	Type:					

Coverage







AHAC-DT-0501 500 sq. ft.

AHAC-DT-1000 1000 sq. ft.

AHAC-DT-2000/MV/DMV 2000 sq. ft.

Controls (Low voltage)

DIP Switch Legend

	Time I	Delay		Activ	ation		PIR Sensi	tivity	Walk-Throug	gh Mode	LEDS	;	0verri	de	Swee	p	Full/Half	Logic	HVAC/Tra	acking	Zero Tim	e Dela
			Relay	1	Relay 2	!																
DIP Switch	1	2		3		4		5		6		7		8		9		10	11		12	
Auto*	▼	▼	Auto	•	Auto	▼	Full	▼	Disable	▼	Enable	▼	Disable	▼	Disable	\blacksquare	Normal	•	Disable	▼	Disable	•
5 Minutes	▼	A	Manual	A	Manual	lack	50%	A	Enable	A	Disable	•	Enable	•	Enable	A	Swap	A	Enable	A	Enable	A
15 Minutes	A	▼																				
30 Minutes	A	A							Dayl	ght Senso	r Adjustmen	: 1	Ultrasonic Sen	sitivity	Adjustment							
*Self-Adjusts to 10 min. user mode Default =														> PIR I	Detector							

Controls (Line voltage)

DIP Switch Le	gend																			
	Time D	Delay	Not	Used		PIR Sen	sitivity	Walk-Through Mode		LEDs		Override		Not Used	Daylighting		Bathroom Mode		Relay S	wap
DIP Switch	1	2	3		4		5		6		7		8	9		10	11		12	
Auto*	•	•				Full	_	Disable	•	Enable	•	Disable	•		Relay 2	•	Disable	•	Disable	•
5 Minutes	▼	A				50%	_	Enable	A	Disable	•	Enable	_		Relay 1 8	& 2 ▲	Enable	A	Enable	_
15 Minutes	A	•													(DMV mo	del only) (DMV mod	del only)	(DMV mod	lel only)
30 Minutes	A	A	1					Daylight Sens	or Adjustmen	it Ultrasor	ic Sen	sitivity Adjustme	ent		•		,	,	•	
*Self-Adjusts to 10 min. user mode Default =												> PIR Detector								

AHAC-DT – MicroSet dual tech low/line voltage ceiling sensor

Project Name:	Prepared By:					
Project Number:	Date:					
Catalog Number:	Type:					

Certifications & compliances

Catalog no.	cUL)∪s RoHS	
AHAC-DT-2000		
AHAC-DT-1000	• •	
AHAC-DT-0501	• •	
AHAC-DT-2000-MV	• •	
AHAC-DT-2000-DMV		
AHAC-STEM		
KFY: (U)us C	ILIIS ROHS ROHS	

Compliances, specifications and availability are subject to change without notice.

Electrical Sector 203 Cooper Circle Peachtree City, GA 30269 United States Eaton.com Eaton.com/wiringdevices Electrical Sector Canada Operations 5925 McLaughlin Road Mississauga, Ontario, L5R 1B8 Canada EatonCanada.ca Eaton.com/wiringdevices

> Mexico Eaton.mx Eaton.com/wiringdevices

Electrical Sector

Mexico Operations

Carr. Tlalnepantla -Cuautitlan Km 17.8 s/n

Cerrada 8 de Mayo Cuautitlan, Mexico CP 54800

Col. Villa Jardin esq.



Eaton 1000 Eaton Boulevard Cleveland, OH 44122 United States Eaton.com © 2018 Eaton All Rights Reserved Printed in USA Publication No. TD620042EN (REV 1) September 2018

Eaton is a registered trademark.

All other trademarks are property of their respective owners.