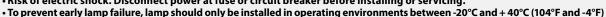
# **DLE LED Recessed Downlight**

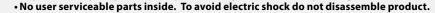
## INSTALLATION INSTRUCTIONS

Model(s): **DLE4-10-120-XX-RD-WH** Model(s): DLE4-10-120-XX-SQ-WH Model(s): DLE6-10-120-XX-RD-WH Model(s): DLE6-10-120-XX-SQ-WH

#### **WARNING:**

Risk of electric shock. Disconnect power at fuse or circuit breaker before installing or servicing.

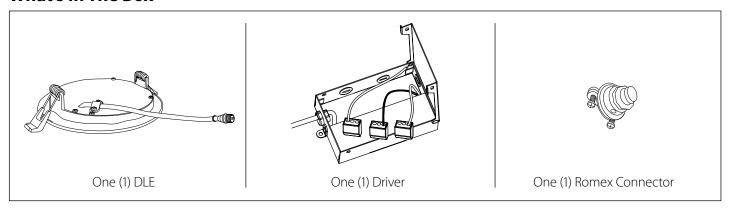




- This product is not intended for use in emergency light fixtures or exit signs.
- This product is contains a chemical know to the state of California to cause cancer, birth defects and other reproductive harm.
- Risk of fire or electrical shock. Install this kit only in luminaires that have the construction features and dimensions shown in the photographs and/or drawings.
- To prevent wiring damage or abrasion, do not expose wiring to edges of sheet metal or other sharp objects.

- Turn power off before inspection, installation, or removal.
- Suitable for use in dry, damp and wet indoor and outdoor locations. Use only on 120 VAC, 60Hz circuits.

### What's In The Box



## **Tools Needed**

This LED Recessed Downlight requires very few tools for installation. A screwdriver a wrench and a pair of wirecutters will help to install the driver and downlight.







# **Installing the DLE LED Recessed Downlight**



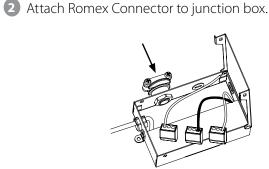
Make sure all power is turned off before beginning installation



Identify fixture location and cut rough-in hole per the following chart:

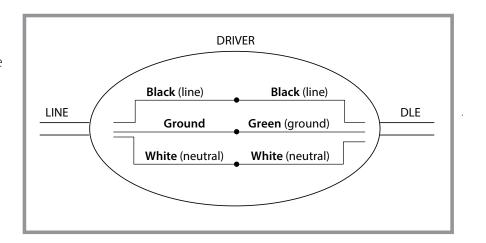
**DLE4-RD:** 4.25" - 4.75" Round **DLE4-SQ:** 4.25" x 4.25" Square

**DLE6-RD:** 6.00" - 7.25" Round **DLE6-SQ:** 6.5" x 6.5" Square

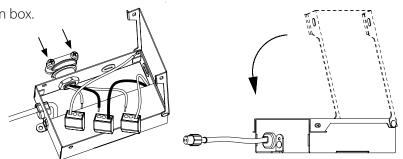




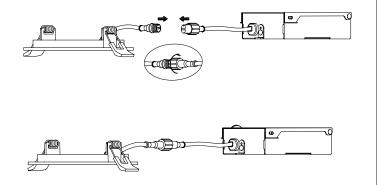
- Make wiring connections as follows:
  - a. Connect **Black** wire to line wire.
  - b. Connect White wire to neutral wire
  - c. Connect **Green** wire to ground wire



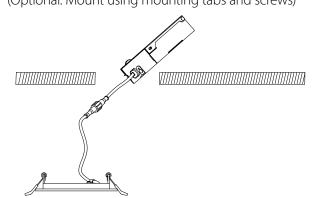
4 Tighten Romex connector clamp and close junction box.



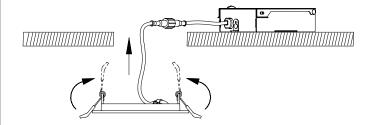
5 Connect light engine. Be sure to properly align connectors and fully screw down connector cover.

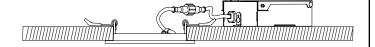


Place driver box into ceiling. (Optional: Mount using mounting tabs and screws)



Push up spring-arms on side of fixture, lift into ceiling, and release spring-arms.





Turn on power and enjoy your new lighting.

#### EXPRESS LIMITED WARRANTY

Subject to the exclusions contained below, NICOR Inc. (NICOR) warrants that all NICOR LED branded Solid State Lighting products made by NICOR to be free from defects in materials and workmanship, under normal consumer usage for a period of 5 years from date of purchase. This limited warranty is a consumer's exclusive remedy, and applies only to new products purchased and used by consumers in the United States or Canada, which are accompanied by this written warranty.

This limited warranty extends only to the first consumer purchaser, and is not transferable. A consumer wishing to invoke the terms of this warranty must first obtain a RGA number within 30 days of discovery of the defect, and return the product to NICOR for inspection. Once verified to be covered by this limited warranty, NICOR will, at its discretion, repair, replace or refund the purchase price of any product that does not conform to this limited warranty.

This limited warranty covers only defects in material and workmanship associated with normal installation and intended use of the product.

#### THIS LIMITED WARRANTY DOES NOT COVER THE FOLLOWING:

- Defects or damages resulting from improper operation, storage, misuse or abuse, accident or neglect;
- Defects or damages resulting from improper service, testing, adjustment, installation, maintenance, alteration, connection to out-of-specification electrical service, corrosive or damp environments, or connection to incompatible equipment or devices (e.g., connecting non-dimmable lighting products to dimmers);
- · Damage which occurs in transit; and
- Labor or other charges or expenses associated with the removal, repair, or re-installation of defective or replacement products.

ANY IMPLIED WARRANTIES, INCLUDING WITHOUT LIMITATION, THE IMPLIED WARRANTIES OF MERCHANTABILITY AND FITNESS FOR A PARTICULAR PURPOSE SHALL BE LIMITED TO THE DURATION OF THIS LIMITED WARRANTY, OTHERWISE THE REPAIR, REPLACEMENT OR REFUND AS PROVIDED UNDER THIS EXPRESS LIMITED WARRANTY IS THE EXCLUSIVE REMEDY OF THE CONSUMER, AND IS PROVIDED IN LIEU OF ALL OTHER WARRANTIES, EXPRESS OR IMPLIED. IN NO EVENT SHALL NICOR BE LIABLE, WHETHER IN CONTRACT OR IN TORT (INCLUDING NEGLIGENCE) FOR DAMAGES IN EXCESS OF THE PURCHASE PRICE OF THE PRODUCT, OR FOR ANY INDIRECT, INCIDENTAL, SPECIAL OR CONSEQUENTIAL DAMAGES OF ANY KIND, OR LOSS OF REVENUE OR PROFITS, LOSS OF BUSINESS OR OTHER FINANCIAL LOSS ARISING OUT OF OR IN CONNECTION WITH THE ABILITY OR INABILITY TO USE THE PRODUCT TO THE FULL EXTENT THESE DAMAGES MAY BE DISCLAIMED BY LAW.

Copyright 2016, NICOR, Inc. Revised November, 2016