

Juno® Trac-Lites™ Line Voltage Spotlights

A variety of line voltage spotlights suitable for various applications









П

Juno® Line Voltage Spotlights PAR16/MR16 GU10

R711 Open Back Spotlight



120V, 50W max. PAR16/MR16 GU10

Aiming lock helps retain fixture position during relamping.

Finishes: White (WH), Black (BL)



R712 Round Back Cylinder



120V, 50W max. PAR16/MR16 GU10

With black bezel.

Finishes: White (WH), Black (BL)



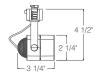
R714 Cast Cube



120V, 50W max. PAR16/MR16 GU10

Aiming locks help retain fixture position during relamping.

Finishes: White (WH), Black (BL), Satin Chrome (SC), Painted Bronze (BZ)



All Trac-Lites[™] line voltage fixtures feature an on/off switch and are also compatible with Juno Trac-Master[®] single and two-circuit track systems.







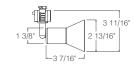
Juno® Line Voltage Spotlights PAR16/MR16 GU10

R715 Flare



120V, 50W max. PAR16/MR16 GU10

Finishes: White (WH), Black (BL), Satin Chrome (SC), Painted Bronze (BZ)

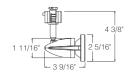


R717 Odyssey



120V, 50W max. PAR16/MR16 GU10

Finishes: White (WH), Satin Chrome (SC), Painted Bronze (BZ)



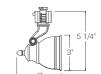
R718 Bell



120V, 50W max. PAR16/MR16 GU10

Integral baffle and deep lamp regression for optimal lamp shielding. Aiming locks help retain fixture position during relamping.

Finishes: Hand-Rubbed Bronze (BZ)



All Trac-Lites[™] line voltage fixtures feature an on/off switch and are also compatible with Juno Trac-Master® single and two-circuit track systems.



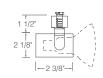
Juno® Line Voltage Spotlights Universal, Flared Gimbals and Flared Steps

R541 Universal



75W max. PAR20/PAR30

Finishes: White (WH), Black (BL)



R531

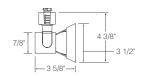




50W max. PAR20

Finishes: White (WH), Black (BL), Satin Chrome (SC) with Black yoke

and adapter



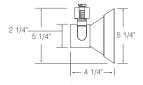
R532

Flared Gimbal



75W max. PAR30

Finishes: White (WH), Black (BL)



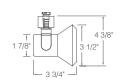
R551

Flared Step



50W max. PAR20

Finishes: White (WH), Black (BL), Satin Chrome (SC) with Black yoke and adapter, Painted Bronze (BZ)



All Trac-Lites[™] line voltage fixtures feature an on/off switch and are also compatible with Juno Trac-Master[®] single and two-circuit track systems.



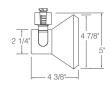
Juno® Line Voltage Spotlights Flared Steps

R552 Flared Step



75W max. PAR30

Finishes: White (WH), Black (BL), Satin Chrome (SC) with Black yoke and adapter, Painted Bronze (BZ)

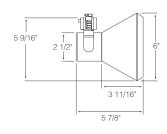


R550 Flared Step



120W max. PAR38

Finishes: White (WH), Black (BL)



All Trac-Lites[™] line voltage fixtures feature an on/off switch and are also compatible with Juno Trac-Master[®] single and two-circuit track systems.



Juno® Line Voltage Spotlights Round Back Cylinders and Flat Back Cylinders

R500

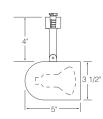
Round Back Cylinder



50W max. R20/PAR20

Without baffle

Finishes: White (WH), Black (BL)



R501

Round Back Cylinder



50W max. R20/PAR20

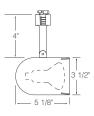
R501 BLB - With black baffle

Finishes: White (WH), Black (BL),

Polished Brass (PB)

R501 WHB - With white baffle

Finish: White (WH)



R502

Round Back Cylinder



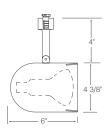
75W max. BR30/PAR30/PAR30L

(Short neck PAR30 requires T599 Socket Extender).

R502 BLB - With black baffle Finishes: White (WH), Black (BL) Painted Bronze (BZ)

R502 WHB - With white baffle

Finish: White (WH)



R521

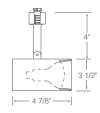
Flat Back Cylinder



50W max. R20/PAR20

R521 WHB - With white baffle

Finish: White (WH)



R522

Flat Back Cylinder

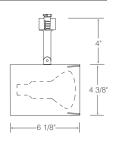


75W max. BR30/PAR30/PAR30L

(Short neck PAR30 requires T599 Socket Extender).

R522 WHB - With white baffle

Finish: White (WH)



All Trac-Lites™ line voltage fixtures feature an on/off switch and are also compatible with Juno Trac-Master® single and two-circuit track systems.











R534

Juno® Line Voltage Spotlights Step Cylinders and Open Backs

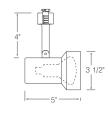
R510 **Step Cylinder**



50W max. R20/PAR20

Without baffle

Finishes: White (WH), Black (BL)



R511 Step Cylinder



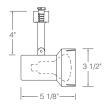
50W max. R20/PAR20

R511 BLB - With black baffle

Finishes: Black (BL)

R511 WHB - With white baffle

Finish: White (WH)



R512 Step Cylinder



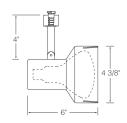
75W max. BR30/PAR30/PAR30L

(Short neck PAR30 requires T599 Socket Extender).

R512 BLB - With black baffle Finishes: White (WH), Black (BL)

R512 WHB - With white baffle

Finish: White (WH)

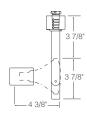


R533 Open Back



75W max. PAR30

Finishes: White (WH), Black (BL)



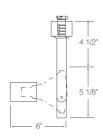
R534

Open Back Spotlight



120W max. PAR38

Finishes: White (WH), Black (BL)



All Trac-Lites™ line voltage fixtures feature an on/off switch and are also compatible with Juno Trac-Master® single and two-circuit track systems.



Juno® Trac-Lites™

Juno Trac-Lites bring you all the style, quality and lighting performance Juno is famous for at affordable prices that can be tailored to any budget.

Juno Trac-Lites offer a total system, featuring a wide assortment of low voltage and line voltage track fixtures, decorative pendants, system components and track kits. Track fixtures are available in all the popular classics and in exciting contemporary designs, from metal and glass cones to barn doors, rockets, and cubes.

For added versatility, all Trac-Lites fixtures are compatible with Juno Trac-Master™ track systems and all Juno Trac-Master fixtures may be used on Trac-Lites track systems.



The perfect blend of form, function and value, Juno Trac-Lites is the system of choice for illuminating many of today's most stylish interiors. No matter what your application, you are sure to find the solutions you need at prices you can afford.

