

Catalog Number: U4701-RL-QG

UPC Code:

Item Description: 200A 7T RL HD LVR OU

784572139541

Brand Name: Milbank

Type: Ringless Meter Socket

Application: Meter Socket

Standard: UL Listed

Voltage Rating: 600 Volts Alternating Current

Amperage Rating: 200 Continuous Ampere

Phase: 3 Phase

Frequency Rating: 60 Hertz

Number Of Cutouts: 0

Cable Entry: Overhead and Underground

Terminal: Lay in Line Side and Lay in Load Side

Mounting: Surface Mount

Enclosure: Type 3R, G90 Galvanized Steel with

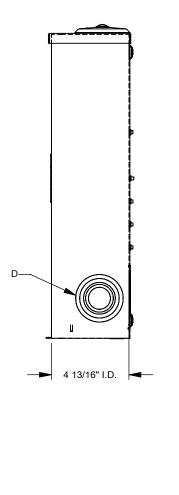
Powder Coat Finish

Additional Specifications: Number of Jaws:7 Terminal

Hub Opening and Closing Plates:Small Hub Opening



FEATURE TABLE			
ITEM	QTY	DESCRIPTION	
Α	5	U/L MNTG.EMBOSS	
В	1	1/4 SOLID K.O.	
С	1	1/4, 1/2 CONC. K.O.	
D	2	1, 1¼, 1½, 2, 2½ CONC. K.O.	
E	4	1¼, 1½, 2, 2½, 3 CONC. K.O.	



2 3/16"

└ 3/4"

- 2 1/16"

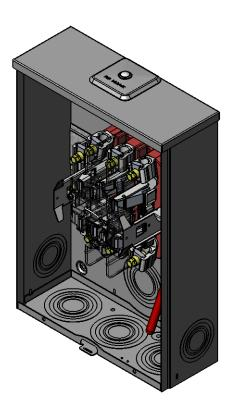
- 4 1/16"

0

13" O.D. -

19"

4 1/16" —





Version:

All dimensions are +/- 1/16". Drawing views are not to scale.

1

Utility requirements for this equipment may vary. Always consult the serving utility for their requirements prior to ordering or installing this equipment. This product must be installed by a licensed electrician. Installation of this equipment may require local electrical inspector approval.



Catalog Number: U4701-RL-QG

UPC Code:

Item Description: 200A 7T RL HD LVR OU

784572139541

Brand Name: Milbank

Type: Ringless Meter Socket

Application: Meter Socket

Standard: UL Listed

Voltage Rating: 600 Volts Alternating Current

Amperage Rating: 200 Continuous Ampere

Phase: 3 Phase

Frequency Rating: 60 Hertz

Number Of Cutouts: 0

Cable Entry: Overhead and Underground

Terminal: Lay in Line Side and Lay in Load Side

Mounting: Surface Mount

Enclosure: Type 3R, G90 Galvanized Steel with


Powder Coat Finish

Additional Specifications: Number of Jaws:7 Terminal

Hub Opening and Closing Plates:Small Hub Opening



FEATURE TABLE			
ITEM	QTY	DESCRIPTION	
Α	5	U/L MNTG.EMBOSS	
В	1	1/4 SOLID K.O.	
С	1	1/4, 1/2 CONC. K.O.	
D	2	1, 1¼, 1½, 2, 2½ CONC. K.O.	
E	4	1¼, 1½, 2, 2½, 3 CONC. K.O.	



2 3/16"

└ 3/4"

- 2 1/16"


- 4 1/16"

0

13" O.D. -

19"

4 1/16" —





Version:

All dimensions are +/- 1/16". Drawing views are not to scale.

1

Utility requirements for this equipment may vary. Always consult the serving utility for their requirements prior to ordering or installing this equipment. This product must be installed by a licensed electrician. Installation of this equipment may require local electrical inspector approval.