







Safe. Reliable. Efficient.

Featuring a broad range of LED luminaires for harsh industrial environments, Eaton's Crouse-Hinds delivers lighting solutions that perform reliably in even the worst operating conditions. This reduces energy, maintenance, and manpower costs.

Why LED?

Energy efficiency

LED average energy consumption is significantly less than traditional fluorescent and HID fixtures

Start/restart time

Instant illumination vs. 10 minute restrike time for HID

Light quality

Higher color rendering compared to fluorescent and HID

Environmental benefits

Mercury-free LED eliminates disposal costs and lower energy consumption for a smaller carbon footprint

Why Crouse-Hinds?

Industry-best reliability

Built to withstand a wide array of applications

Thermal management

Effective heat sinking ensures longer life

Quality of light

Custom optics designed to maximize light distribution and intensity

Globally certified

Designed to global specifications for IEC and NEC applications

Serviceable drivers

Easy access to drivers for service or replacement

Design features

Built to last:

- Type 4X rated
- Impact-resistant lens sealed from the outside environment provides ingress protection against water and dust
- 60,000+ hours of operation at 55°C
- 5 year fixture warranty†
- † Refer to the authorized distributor price book for Crouse-Hinds standard Terms and Conditions.

Simple installation and replacement:

- Contractor-friendly design is ideal for both retrofit and new construction
- Available with lever lock connectors





High efficiency:

• Up to 116 lumens per watt

Multiple lens options:

- · Clear glass lens standard
- Optional lenses include:
 - Diffused glass
- Clear polycarbonate
- Diffused polycarbonate

Additional options:

- Hub and yoke mounts
- Photocell

Rugged design

- Engineered to perform in ambient temperatures from -40°C to +55°C
- Die cast aluminum LED housing provides efficient thermal path to heat sink assembly
- Vertical fin design facilitates air flow and dust shedding

CROUSE-HINDS

Why choose Champ-Pak LED wall packs?

Reliable floodlights. WPMV LED wall packs are engineered to deliver high lumen output and maintenance-free long life in the toughest conditions.

WPMV7L vs. 150 watt HID



70% ENERGY EFFICIENC



65% TOTAL COST OF OWNERSHIP



Assumptions: Calculations based on overall life of the LED system. Energy cost of \$.09 per kilowatt; 24 hour per day operation; labor rate of \$75 each for 2 workers; average time for fixture maintenance of 1 hour.

Champ-Pak WPMV LED wall pack



Rugged wall pack solutions.

Eaton's Crouse-Hinds Champ-Pak WPMV LED wall packs are engineered to provide maintenance-free illumination, long life and high performance in extreme conditions.

The Champ WPMV LED is available from 3,000 to 7,000 lumens and is designed for harsh and heavy industrial applications.

Available models:

Model number	Nominal lumens*	Watts	Efficacy	Equivalent MH luminaire
WPMV3L	3,400	30.6	111 Lm/W	70W
WPMV5L	5,200	44.8	116 Lm/W	100W
WPMV7L	6,800	58.9	115 Lm/W	150W-175W

^{*}Nominal lumens based on 5000K CCT with clear glass lens. Wattage measured at 120 VAC.

Primary applications:

- Indoor and outdoor wall mounting or vertical surfaces where minimal depth is required.
- Heavy industrial, mine site processing areas, platforms, loading docks, tunnels, outdoor wall and areas requiring frequent on-andoff of lights
- Locations requiring continuous and consistent light levels in extreme ambient temperatures
- Where extremely corrosive, wet, dusty, hot and/or cold conditions exist
- Type 4X, marine, wet locations and hose-down environments

Certifications & compliances:

- DesignLights Consortium® Qualified (pending)
- NEC and CEC
 - UL Standards: UL1598, UL1598A, UL8750
 - CSA Standard: C22.2 No. 250
- Marine and Wet Locations, NEMA 4X and IP66



Electrical ratings:

	12	ov	277V		347V		480V	
Model number	Input power	Input amps	Input power	Input amps	Input power	Input amps	Input power	Input amps
WPMV3L	30.6	0.26	30.6	0.11	29.9	0.09	30.3	0.07
WPMV5L	44.8	0.37	43.9	0.16	43.3	0.13	43.7	0.09
WPMV7L	58.9	0.50	57.8	0.23	56.0	0.16	56.2	0.12

All models

Voltage range, VAC	120-277V at 50/60 Hz, 347-480V at 60 Hz
Voltage range, VDC	125, 250VDC
Power factor	≥0.90
Surge	6kV standard
THD	≤ 20%

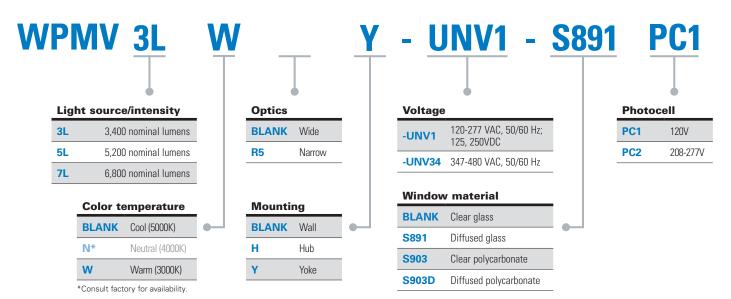


Champ-Pak WPMV wall packs are designed, tested and certified for extreme environments

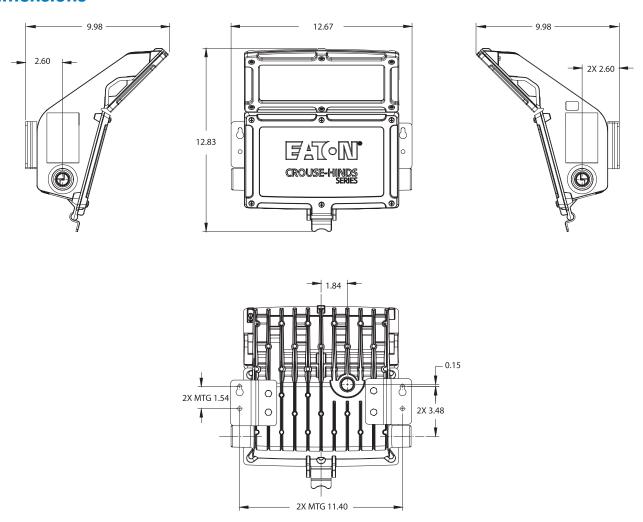
Ordering information

Part number example WPMV3LWY-UNV1-S891 PC1

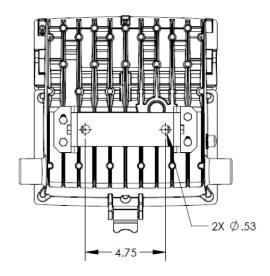
Champ-Pack WPMV LED wall pack, NEC/CEC rated, 3,400 lumens, 3000K warm white, wide optic, yoke mount, 120-277 VAC, diffused glass window, 120V photocell

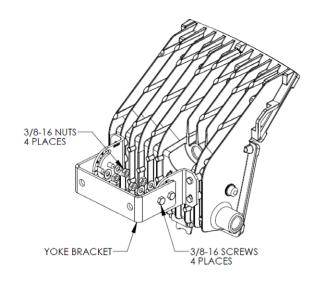


Dimensions

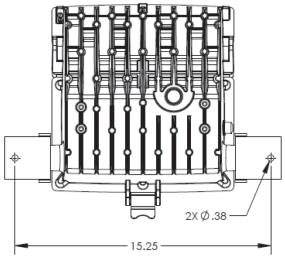


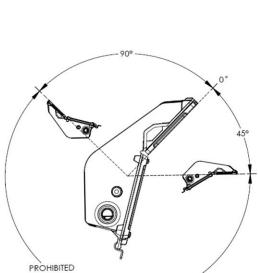
Dimensions: Yoke mount

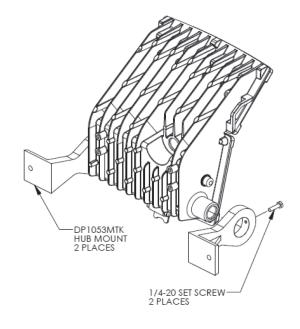




Dimensions: Hub mount







Mounting method	Angle range	Mounting surface
Wall (standard)	Fixed	Wall
Yoke	+45° to -90°	Wall, Ceiling, Horizontal Surface/Ground
Hub (DP1053MTK)	+45° to -90°	Wall, Ceiling, Horizontal Surface/Ground

RANGE!

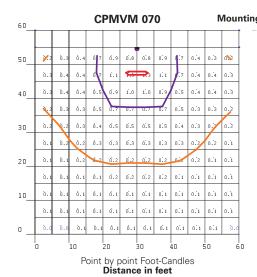
Photometrics

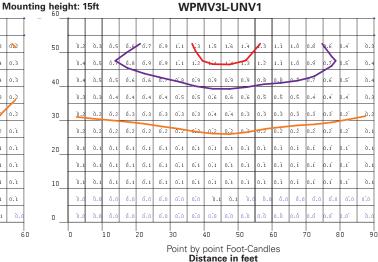
WPMV3L-UNV1 Illuminance (Fc)

Average	0.3	
Min.	0.0	
Max.	1.6	

CPMVM 070

Average	0.3
Min.	0.0
Max.	1.3



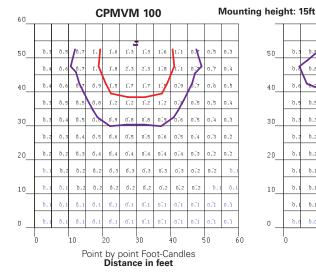


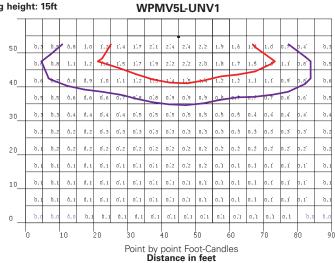
WPMV5L-UNV1 Illuminance (Fc)

Average	0.5
Min.	0.0
Max.	2.4

CPMVM 100 Illuminance (Fc)

Average	0.5
Min.	0.1
Max.	2.3





WPMV7L-UNV1

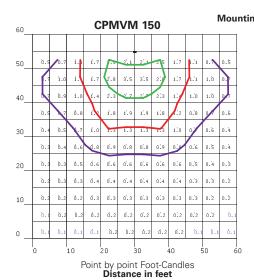
Illuminance (Fc)

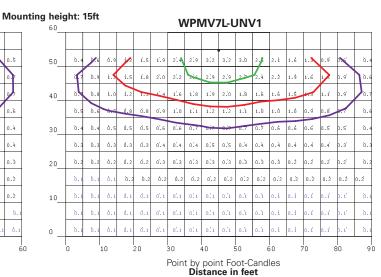
mumance (i c)		
Average	0.7	
Min.	0.1	
Max.	3.2	

CPMVM 150

Illuminance (Fc)

0.8
0.1
1.5





U.S. (global headquarters): **Eaton's Crouse-Hinds Division**

1201 Wolf Street Syracuse, NY 13208

(866) 764-5454 FAX: (315) 477-5179 FAX Orders Only: (866) 653-0640

crousecustomerctr@eaton.com

For more information:

If further assistance is required, please contact an authorized Eaton Distributor, Sales Office, or Customer Service Department.

Canada

Toll Free: 800-265-0502 FAX: (800) 263-9504

FAX Orders only: (866) 653-0645

Middle East

971 4 8066100 FAX: 971 4 8894813 chmesales@eaton.com

Mexico/Latin America/Caribbean

52-555-804-4000 FAX: 52-555-804-4020

ventascentromex@eaton.com

Singapore

65-6645-9888 FAX: 65-6297-4819 chsi-sales@eaton.com

China

86-21-2899-3600 FAX: 86-21-2899-4055 echsales@eaton.com

Korea

82 2 6380 4032 82-2-6380-4070 ECHKsales@eaton.com

Australia

1300-332-866 FAX: 61-2-9693-5127 crousehindsanz@eaton.com

India

91-124-4683888 FAX: 91-124-4683899 cchindia@eaton.com

49 (0) 6271 806-500 49 (0) 6271 806-476 info-ex@eaton.com

Europe (Germany)

1000 Eaton Boulevard Cleveland, OH 44122 United States Eaton.com

© 2019 Eaton All Rights Reserved Printed in USA Publication No. 5430-0520 May 2020

Eaton is a registered trademark.

All other trademarks are property of their respective owners.