

12124-SC1




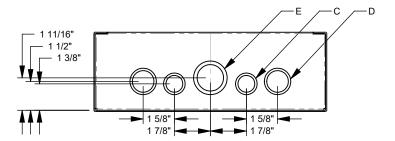
Catalog Number	12124-SC1
Marketing Product Description	12x4X12 Screw Cover Type 1 UL Listed Steel Knockouts ANSI 61 Gray Cover With Teardrop Slots Mounting Holes In Back
UPC	784572101135
Length (IN)	4
Width (IN)	12
Height (IN)	12
Weight (LB)	9.2
Brand Name	Milbank
Туре	Screw Cover
Application	Enclosure for Mounting Electrical Equipment
Application Standard	
	Electrical Equipment
Standard	Electrical Equipment UL Listed
Standard Number Of Outlet	Electrical Equipment UL Listed 0
Standard Number Of Outlet Material	UL Listed O Steel with Powder Coat Finish
Standard Number Of Outlet Material Size	UL Listed O Steel with Powder Coat Finish 4L x 12W x 12H
Standard Number Of Outlet Material Size Color	UL Listed O Steel with Powder Coat Finish 4L x 12W x 12H ANSI 61 Gray
Standard Number Of Outlet Material Size Color Construction	Electrical Equipment UL Listed 0 Steel with Powder Coat Finish 4L x 12W x 12H ANSI 61 Gray Welded
Standard Number Of Outlet Material Size Color Construction Cable Entry	Electrical Equipment UL Listed 0 Steel with Powder Coat Finish 4L x 12W x 12H ANSI 61 Gray Welded Knockouts

Тор	Plain Top
Door	Cover
Latch	Cover Secured with Plated Screws
Support	Formed and Spot Welded

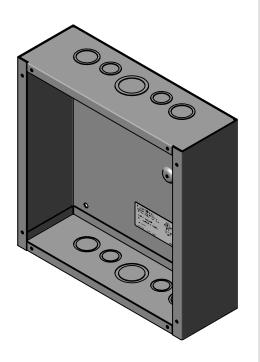
Please consult serving utility for their requirements prior to ordering or installing, as specifications and approvals vary by utility and may require local electrical inspector approval. All installations must be installed by a licensed electrician and must comply with all national and local codes, laws and regulations. Milbank reserves the right to make changes in specifications and features shown without notice or obligation.

	_			
A	l	0 0	- 1	
T	0	0 0	۰	
	ľ		- !	
	i		i	A
	i		\neg	
	l			
	l			
12"	ľ			
	ľ		- 1	
	i		i	
	i		i	
	l			
				В
	l			_
	0	o of	اه	
+	ľ	0 0	. !	
	Щ	<u> </u>		
	_	12 1/8" O.D. —		
		12 1/0 U.D. —		





FEATURE TABLE		
ITEM	QTY	DESCRIPTION
Α	1	GROUNDING EMBOSS
В	4	Ø.28 MOUNTING HOLE
С	4	½, ¾ CONC. K.O.
D	4	3/4, 1 CONC. K.O.
Е	2	1, 1¼ CONC. K.O.





All dimensions are +/- 1/16". Drawing views are not to scale.

Version:

1

Please consult serving utility for their requirements prior to ordering or installing, as specifications and approvals vary by utility, and may require local electrical inspector approval. All installations must be installed by a licensed electrician and must comply with all national and local codes, laws and regulations. Milbank reserves the right to make changes in specifications and features shown without notice or obligation.



12124-SC1





Catalog Number	12124-SC1
Marketing Product Description	12x4X12 Screw Cover Type 1 UL Listed Steel Knockouts ANSI 61 Gray Cover With Teardrop Slots Mounting Holes In Back
UPC	784572101135
Length (IN)	4
Width (IN)	12
Height (IN)	12
Weight (LB)	9.2
Brand Name	Milbank
Туре	Screw Cover
Application	Enclosure for Mounting Electrical Equipment
Application Standard	
	Electrical Equipment
Standard	Electrical Equipment UL Listed
Standard Number Of Outlet	Electrical Equipment UL Listed 0
Standard Number Of Outlet Material	UL Listed O Steel with Powder Coat Finish
Standard Number Of Outlet Material Size	UL Listed O Steel with Powder Coat Finish 4L x 12W x 12H
Standard Number Of Outlet Material Size Color	UL Listed O Steel with Powder Coat Finish 4L x 12W x 12H ANSI 61 Gray
Standard Number Of Outlet Material Size Color Construction	Electrical Equipment UL Listed 0 Steel with Powder Coat Finish 4L x 12W x 12H ANSI 61 Gray Welded
Standard Number Of Outlet Material Size Color Construction Cable Entry	Electrical Equipment UL Listed 0 Steel with Powder Coat Finish 4L x 12W x 12H ANSI 61 Gray Welded Knockouts

Тор	Plain Top
Door	Cover
Latch	Cover Secured with Plated Screws
Support	Formed and Spot Welded


Please consult serving utility for their requirements prior to ordering or installing, as specifications and approvals vary by utility and may require local electrical inspector approval. All installations must be installed by a licensed electrician and must comply with all national and local codes, laws and regulations. Milbank reserves the right to make changes in specifications and features shown without notice or obligation.

	_			
A	l	0 0	- 1	
T	0	0 0	۰	
	ľ		- !	
	i		i	A
	i		\neg	
	l			
	l			
12"	ľ			
	ľ		- 1	
	i		i	
	i		i	
	l			
				В
	l			_
	0	o of	اه	
+	ľ	0 0	. !	
	Щ	<u> </u>		
	_	12 1/8" O.D. —		
		12 1/0 U.D. —		





FEATURE TABLE		
ITEM	QTY	DESCRIPTION
Α	1	GROUNDING EMBOSS
В	4	Ø.28 MOUNTING HOLE
С	4	½, ¾ CONC. K.O.
D	4	3/4, 1 CONC. K.O.
Е	2	1, 1¼ CONC. K.O.





All dimensions are +/- 1/16". Drawing views are not to scale.

Version:

1

Please consult serving utility for their requirements prior to ordering or installing, as specifications and approvals vary by utility, and may require local electrical inspector approval. All installations must be installed by a licensed electrician and must comply with all national and local codes, laws and regulations. Milbank reserves the right to make changes in specifications and features shown without notice or obligation.