







Switches

Our comprehensive line of switches encompasses everything from upscale decorator designs to standard toggle switches and even special-use replacement switches. All our switches are engineered for smooth action and years of safe, dependable service no matter what the application, type of load or use.

Switch Families



Almond
(A)Black
(BK)Brown
(B)Gray
(GY)Ivory
(V)Light Almond
(LA)White
(W)



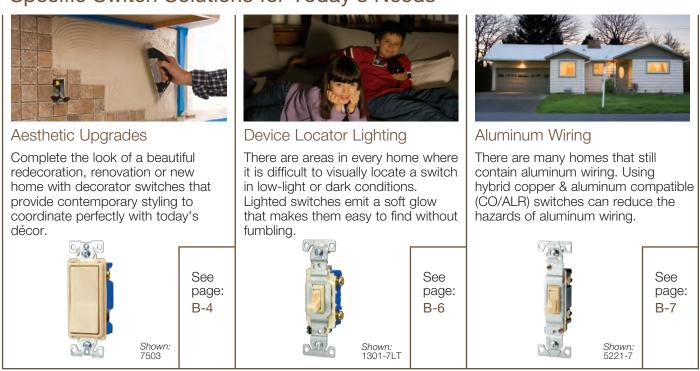
The Cooper Wiring Devices Difference

COOPER Wiring Devices

- Built-in wire stripper provides handy backup for misplaced tools
- 2 Longer, wider strap provides 40% more contact area to wallboard, virtually eliminating floating installations
- 3 Ultrasonic welded thermoplastic top and bottom housing eliminate call-backs due to job-site breakage
- 4 Cam action mechanism inside for quiet switch action
- 5 Built-in wire looper to speed termination of both #14 and #12 AWG wire
- 6 Slotted, Phillips and Robertson Tri-Combo screw heads offer greater installation flexibility



Specific Switch Solutions for Today's Needs





Standard Grade Toggle Switches

Single-Pole, 3-Way, 4-Way 15A, 120V/AC

Features

- 3-Way switches feature additional push-in common termination for feed-through tapping
- Push-in terminals accept #14 AWG solid wire only; side wire terminals accept up to #10 AWG solid wire
- Long, broad mounting strap virtually eliminates floating installations
- Patented built-in wire stripper for #12 and #14 AWG wire to speed installation
- Patented built-in wire looper for pre-looping
- Tri-Combo screws accept Slotted, Phillips, and Robertson-head tools for installation flexibility
- · Lighted models' toggle glows in "OFF" position

Toggle Switches, Non-Grounding 🖓 🗤 🚻							
Ra A	iting V/AC	Description	Color Suffix	Catalog No.	٩		
15	120	Single-Pole, Side Wire & Push Wire	B, V, W	□ 1301	•		
		3-Way, Back Wire, Side Wire & Push Wire	B, V, W	□ 1303	•		

cULus Listed to UL20, file no. E18704; NOM certified

Toggle Switches, Grounding 🛛 🕕 🤀

Rating							
Α	V/AC	Description	Color Suffix	Catalog No.			
15	120	Single-Pole, Side Wire & Push Wire	A, B, LA, V, W	□ 1301-7	•		
		3-Way, Back Wire, Side Wire & Push Wire	A, B, LA, V, W	□ 1303-7	•		
		4-Way, Side Wire & Push Wire	A, B, LA, V, W	□ 1242-7	•		
		Single-Pole, Less Ears, Side Wire & Push Wire	A, B, LA, W	□ 1301-73	•		
		Lighted, Single-Pole, Side Wire & Push Wire	V, W	□ 1301-7LT	•		
		Lighted, 3-Way, Side Wire & Push Wire	V, W	□ 1303-7LT	•		

cULus Listed to UL20, file no. E18704; NOM certified. Lighted models also CSA certified to C22.2, no. 111.

Color Ordering Information:


For ordering devices, include Catalog No. followed by the Color Suffix: A (Almond), B (Brown), LA (Light Almond), V (Ivory), W (White)



Dimensional Information: B-68 Specification Information: Please visit www.cooperwiringdevices.com. Specifications and availability are subject to change without notice.

Specifications and availability are subject to change without

🕒 NAFTA Compliant - see page F-21





1303

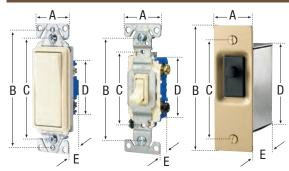




1301-7

Dimensional Data

Switches



Family	A	В	С	D	E
Decorator Standard Grade, Single-Pole & 3-Way	1.44" (36.6mm)	3.81" (96.8mm)	3.28" (83.3mm)	2.74" (69.6mm)	0.97" (24.6mm)
Decorator Standard Grade, 4-Way	1.44" (36.6mm)	3.81" (96.8mm)	3.28" (83.3mm)	2.60" (66.1mm)	1.18" (30.0mm)
Heavy Duty Grade Toggle	1.31" (33.3mm)	3.28" (83.3mm)	2.38" (60.5mm)	2.00" (50.8mm)	1.05" (26.7mm)
Standard Grade Toggle	1.31" (33.3mm)	3.28" (83.3mm)	2.38" (60.5mm)	2.13" (54.1mm)	0.88" (22.4mm)
Standard Grade Toggle, Less Ears	0.75" (19.1mm)	3.28" (83.3mm)	2.38" (60.5mm)	2.13" (54.1mm)	0.88" (22.4mm)
CO/ALR Standard Grade Toggle	1.31" (33.3mm)	3.28" (83.3mm)	2.38" (60.5mm)	2.13" (54.1mm)	0.88" (22.4mm)
Door Operated Canopy Switch Assembly	1.25" (31.8mm)	3.94" (100.1mm)	3.13" (79.5mm)	2.63" (66.8mm)	1.25" (31.8mm)

Circuit Control Switches

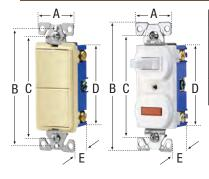
A	Cat. No.	А	В	С
	452	0.50" (12.7mm)	0.88" (22.4mm)	0.53" (13.5mm)
Y,				

Feed-Through Cord Switches

ι Λ ιι	Cat. Nos.	А	В	С
	410	1.35" (34.5mm)	0.91" (23.1mm)	0.55" (14.0mm)
₽ ₩	933	2.49" (63.4mm)	1.47" (36.7mm)	1.25" (31.6mm)

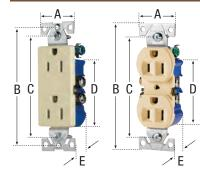
Combination Devices

- C



Family	А	В	С	D	E
Decorator Combination	1.30"	3.81"	3.28"	2.65"	1.08"
	(33.0mm)	(96.8mm)	(83.3mm)	(67.3mm)	(27.4mm)
Traditional Combination	1.30"	4.19"	3.28"	2.65"	1.08"
	(33.0mm)	(106.4mm)	(83.3mm)	(67.3mm)	(27.4mm)
Nightlight Combination	1.30"	3.81"	3.28"	2.65"	1.08"
	(33.0mm)	(96.8mm)	(83.3mm)	(67.3mm)	(27.4mm)

Duplex Receptacle



Family or Cat. No.	A	В	С	D	E
Heavy Duty Grade	1.24"	4.00"	3.23"	2.63"	1.04"
Tamper Resistant	(31.5mm)	(101.6mm)	(82.0mm)	(66.8mm)	(26.4mm)
Decorator Standard	1.30"	3.81"	3.28"	2.12"	0.69"
Grade	(33.0mm)	(96.8mm)	(83.3mm)	(53.8mm)	(17.5mm)
Standard Grade,	1.31"	4.19"	3.28"	2.63"	0.69"
except 298	(33.3mm)	(106.4mm)	(83.3mm)	(66.8mm)	(17.5mm)
298	1.31"	4.19"	3.28"	2.63"	0.74"
	(33.3mm)	(106.4mm)	(83.3mm)	(66.8mm)	(18.8mm)
CO/ALR Standard Grade	1.38"	4.06"	3.28"	2.61"	0.71"
	(35.1mm)	(103.1mm)	(83.3mm)	(66.3mm)	(18.0mm)

