
Project	Catalog #	Туре	
Prepared by	Notes	Date	



Metalux

FPS LED

LED Flat Panel with Selectable Lumens and CCT

Typical Applications

 $\bullet \text{ Offices} \bullet \text{Education} \bullet \text{Healthcare} \bullet \text{Retail}$

IP5X

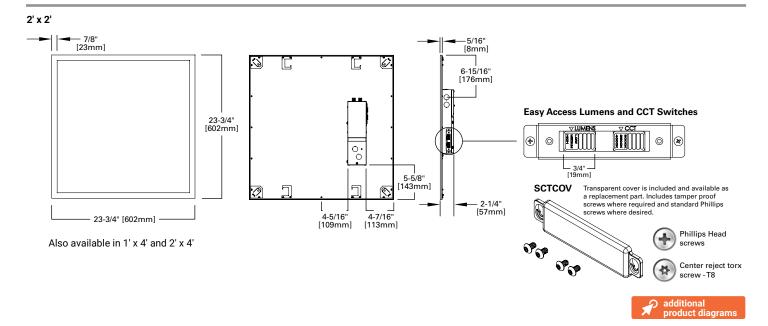
- Order Information page 2
- Photometric Data page 3
- Product Warranty



CLICK HERE

Top Product Features

- · Ultra-thin approx. 2 inch height fits in shallow plenums with room to spare
- · Simple switch to adjust lumens, watts and CCT on site as desired
- · Switch tamper cover included
- Projected lumen maintenance based on TM21 testing standards is L87 > 60,000 hours
- 1x4, 2x2, and 2x4 sizes available, all rated for direct insulation contact (IC rated)





Ordering Information/Performance

		Low	Medium	High
	4000K	27.2W 3180lm 117LPW	40.2W 4620lm 115LPW	56.3W 6300lm 112LPW
24FPSL2SCT3	3500K	27.2W 3150lm 116LPW	40.2W 4550lm 113LPW	56.3W 6250lm 111LPW
	3000K	27.2W 3100lm 114LPW	40.2W 4500lm 112LPW	56.3W 6200lm 110LPW
	4000K	18W 2070lm 115LPW	27W 3100lm 115LPW	36.3W 4100lm 113LPW
14FPSL1SCT3	3500K	18W 2040lm 113LPW	27W 3050lm 113LPW	36.3W 4050lm 111LPW
	3000K	18W 2000lm 112LPW	27W 3000lm 111LPW	36.3W 4000lm 110LPW
	4000K	15.2W 1750lm 115LPW	21.6W 2460lm 114LPW	31W 3500lm 113LPW
22FPSL2SCT3	3500K	15.2W 1720lm 113LPW	21.6W 2420lm 112LPW	31W 3440lm 111LPW
	3000K	15.2W 1700lm 112LPW	21.6W 2400lm 111LPW	31W 3400lm 110LPW

Options/Ordering Information

EL14W=EBPLED14W battery installed ⁽²⁾ EL7W=EBPLED7W battery installed ⁽²⁾ Example catalog number=24FPSL2SCT3-EL14W

A3/8-4/18GDIM=6' 3/8" flex with dimming leads installed Example catalog number=24FPSL2SCT3-A3/8-4/18GDIM

Notes : (2) Indicator/test switch to be installed separately. For approximate delivered lumens multiply the lumens per watt of the desired fixture by the wattage of the emergency battery pack (100 lm/W x 7=700 lumens). In Emergency mode the fixture will default to 4000K regardless of the CCT setting.

Shipping Data

Fixture Size	Pallet Size	Units per Pallet
1' x 4'	52" x 49"	48
2' x 2'	53" x 30"	44
2' x 4'	53" x 30"	22



Metalux

FPS LED

Phillips Head screws

Center reject torx screw - T8

Transparent cover is included and available as a replacement part. Includes tamper proof screws where required and standard Phillips screws where desired.

 $(\mathbf{+})$

(#)

SCTCOV

or Or

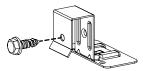
or_or

Accessories/Ordering Information Drywall Frame Kit

Diywall Flaine Kit			
Catalog	UPC	Size	
DF-24W-U	662401232970	2x4	
DF-22W-U	662401232963	2x2	
DF-14W-U	662401232949	1x4	

Ceiling Retention

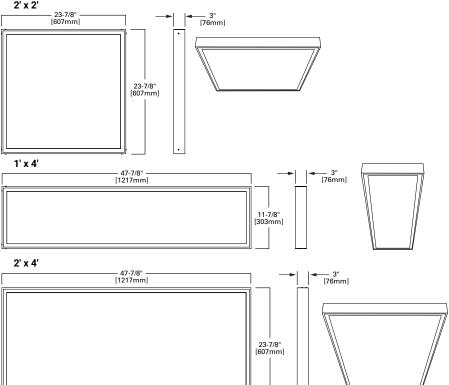
Catalog	UPC
FPEQ	080083802685
Required by some local codes. Order one set for each fixture (Four clips per kit)	





Surface Mount Kit

Catalog	UPC	Size	
FPXSURF24	080083867400	2x4	
FPXSURF22	080083867387	2x2	
FPXSURF14	080083867424	1x4	
Note: Use surface kit to suspend 2x4 and 1x4.			
2' x 2'			





Metalux

FPS LED

Product Specifications

Construction

- Narrow aluminum bezel is tightly held to code gauge steel back plate
- Seamless corners to maximize the light emitting surface with a refined finish

Mounting

- Integral grid clips and separate suspension clips provided for installation flexibility
- Junction box constructed of code gauge galvanized steel with an easy access hinged door
- Multiple Trade size KO provided and JBox is suitable for up to 12AWG wiring
- Topside KO for use with MWS
- Stock luminaire is less than 2 inches for use in shallow plenum or low ceiling spaces
- Surface or suspension mounting kits available.
 Direct suspension of 2x2 only. 2x4 and 1x4 suspend with the surface mount kit.
- Factory installed flexible cable with dimming leads
 options available

Controls

- Standard UNV 120-277V driver with 0-10V dimming to 10% standard
- Compatible with field installed wireless controls available for either Wavelinx or LumaWatt Pro

Electrical

- 3000K/3500K/4000K at minimum 80 CRI and three lumen options
- Projected lumen maintenance based on TM21 testing standards is L87 > 60,000 hours
- Complies with FCC Class B rating for use in residential spaces
- Emergency battery pack options available in 7W and 14W options
- · Installed Flex options available

Optical Shielding

- Light guide with specialized features to optimize light extraction
- White frost lens with smooth pattern for uniform illumination
- · Scratch and impact resistant lens

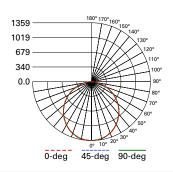
Compliance

- Indoor luminaires are cULus listed for 25C ambient environments
- · IC rated for direct insulation contact
- RoHS compliant
- Damp location listed
- IESNA LM-79 and LM-80 standards compliant
- DesignLights Consortium qualified and classified for DLC Standard
- Meets IP5X rating from the room side with no modification needed.

Warranty

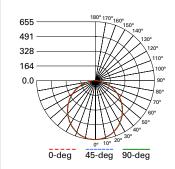
Five-year warranty.

Photometric Data



14FPSL2SCT3-3500K-HI

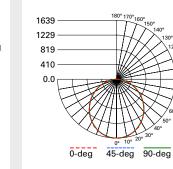
Electronic Driver Linear LED 3500K Spacing criterion: (II) $1.25 \times mounting$ height, (\perp) $1.25 \times mounting$ height Lumens: 3883 Input Watts: 36.3W Efficacy: 107.0 LPW Test Report: 14FPSL2SCT3-3500K-HI.IES



22FPSL2SCT3-3500K-LOW

Electronic Driver Linear LED 3500K Spacing criterion: (II) $1.25 \times mounting$ height, (\perp) $1.24 \times mounting$ height Lumens: 1864 Input Watts: 16W Efficacy: 116.5LPW Test Report: 22FPSL2SCT3-3500K-LOW.IES

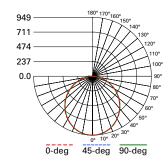
View IES files



24FPSL2SCT3-3500K-MID

100

Electronic Driver Linear LED 3500K Spacing criterion: (II) 1.24 x mounting height, (\perp) 1.24 x mounting height Lumens: 4642 Input Watts: 41.5W Efficacy: 111.9 LPW Test Report: 24FPSL2SCT3-3500K-MID.IES



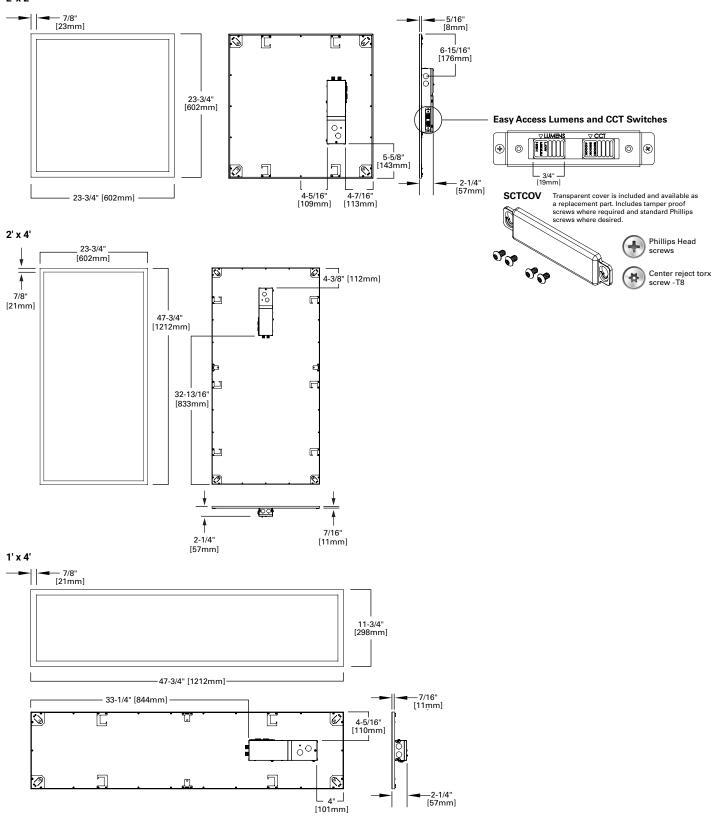
Electronic Driver Linear LED 3500K Spacing criterion: (II) 1.25 x mounting height, (L) 1.24 x mounting height Lumens: 2694 Input Watts: 24.1W Efficacy: 111.8 LPW Test Report: 22FPSL2SCT3-3500K-MID IES

22FPSL2SCT3-3500K-MID



Dimensional and Mounting Details







Cooper Lighting Solutions 1121 Highway 74 South Peachtree City, GA 30269 P: 770-486-4800 www.cooperlighting.com

© 2022 Cooper Lighting Solutions All Rights Reserved. Specifications and dimensions subject to change without notice.