

#### DIGITAL NAVIGATION

Ordering Tree nLight Platform Sensor Switch JOT Photometrics Performance Data

## **FEATURES & SPECIFICATIONS**

**INTENDED USE** — The BLT Best-in-Value Low Profile LED luminaire features a popular center basket design that offers a clean, versatile style and volumetric distribution. High efficacy LED light engines deliver energy savings and low maintenance compared to traditional sources. An extensive selection of configurations and options make the BLT the perfect choice for many lighting applications including schools, offices and other commercial spaces, retail, hospitals and healthcare facilities. The low profile BLT design (2-3/8") also makes it an excellent choice for renovation projects.

**CONSTRUCTION** — Prior to fabrication, BLT components are coated with a proprietary paint blend and die-formed for dimensional consistency.

The BLT reflector is available in both smooth and ribbed finishes. Choose RB from the fixture style section below for a ribbed finish.

End plates contain easy-to-position integral T-bar clips for securely attaching the luminaire to the T-grid. For additional T-grid security, optional screw on T-bar clips are available.

Diffusers are extruded from impact modified acrylic for increased durability.

LED boards and drivers are accessible from the plenum.

**OPTICS** — Volumetric illumination is achieved by creating an optimal mix of light to walls, partitions and vertical and horizontal work surfaces – rendering the interior space, objects and occupants in a more balanced, complimentary luminous environment. A typically configured 2BLT4 features a **Unified Glare Rating (UGR)** starting at 17, UGR data available on page 8. High performance extruded acrylic diffusers conceal LEDs and efficiently deliver light in a volumetric distribution. Five diffuser choices available – curved and square designs with ribbed or a smooth frosted finish.

**ELECTRICAL** — Long-life LEDs, coupled with high-efficiency drivers, provide superior quantity and quality of illumination for extended service life. 80% LED lumen maintenance at 60,000 hours (L80/60,000). Color Variation within 3-step MacAdam ellipse (3SDCM).

Non-Configurable BLT: Generic 0-10 volt dimming driver. Dims to 10%

Configurable BLT: available in High Efficiency (HE) versions for applications where a lower wattage (over the standard product) is required. The High Efficiency versions deliver > 130 LPW and can be specified via the Lumen Package designations in the Ordering Information below.

eldoLED driver options deliver choice of dimming range, and choices for control, while assuring flicker-free, low-current inrush, 89% efficiency and low EMI.

Optional integrated nLight\* controls make each luminaire addressable - allowing it to digitally communicate with other nLight enabled controls such as dimmers, switches, occupancy sensors and photocontrols. Connection to nLight is simple. It can be accomplished with integrated nLight AIR wireless RIO, RES7 sensors, or through standard Cat-5 cabling. nLight offers unique plug-and-play convenience as devices and luminaires automatically discover each other and self-commission. nLight AIR is commissioned easily through an intuttitive mobile app.

Lumen Management: Unique lumen management system (option N80) provides on board intelligence that actively manages the LED light source so that constant lumen output is maintained over the system life, preventing the energy waste created by the traditional practice of over-lighting.

Step-level dimming option allows system to be switched to 50% power for compliance with common energy codes while maintaining fixture appearance.

**SENSOR**— Integrated sensor (individual control): Sensor Switch MSD7ADCX ((Passive infrared (PIR)) or MSDPDT7ADCX ((PIR/Microphonics Dual Tech (PDT)) integrated occupancy sensor/automatic dimming photocell allows the luminaire to power off when the space is unoccupied or enough ambient light is entering the space. See page 4 for more details on the integrated sensor.

Integrated Sensor (nLight Wired Networking): This sensor is nLight-enabled, meaning it has the ability to communicate over an nLight network. When wired, using CAT-5 cabling, with other nLight-enabled sensors, power packs, or WallPods, an nLight control zone is created. Once linked to a Gateway, directly or via a Bridge, the zone becomes capable of remote status monitoring and control via SensorView software. See page 4 for the nLight sensor options.

Integrated Smart Sensor (nLight Air Wireless Platform): The RES7 sensor is nLight AIR enabled, meaning it has the ability to communicate over the wireless nLight control platform. It is available with an automatic dimming photocell, and either a digital PIR or a microphonics (PDT) dual technology occupancy sensor. It pairs to other luminairs and wall switches through our mobile app, CLAIRITY+, which allows for simple sensor adjustment. See page 4 for more details on the Integrated Smart Sensor.

Integrated Wireless Sensor (single room control): Sensor Switch VERTEX JOT or JOTVTX15 luminaire-embedded occupancy and ambient light sensor allows the luminaire to power off when the space is unoccupied or when enough ambient light is entering the space. See page X for more details on the integrated wireless sensor.

**INSTALLATION** — The BLT's low profile design of only 2-3/8" provides increased installation flexibility especially in restrictive plenum applications. Designed for use in NEMA standard Type G (1" & 15/16"), NFG (9/16"), and SS (9/16") grid ceilings. Consult factory about other ceiling types.

For recessed mounting in hard ceiling applications, Drywall Grid Adapters (DGA) are available as an accessory. See Accessories section. Suitable for damp location.

 $\textbf{LISTINGS} \ -- \ \text{CSA Certified to meet U.S. and Canadian standards. IC rated.} \ \text{Tested in accordance with ISO 14644-1; suitable for ISO Class 5-9 positive and negative pressure clean rooms.}$ 

DesignLights Consortium® (DLC) Premium qualified product and DLC qualified product. Not all versions of this product may be DLC Premium qualified or DLC qualified. Please check the DLC Qualified Products List at <a href="www.designlights.org/QPL">www.designlights.org/QPL</a> to confirm which versions are qualified.

**BUY AMERICAN ACT**— Product with the BAA option is assembled in the USA and meets the Buy America(n) government procurement requirements under FAR, DFARS and DOT regulations. Please refer to <a href="https://www.acuitybrands.com/buy-american">www.acuitybrands.com/buy-american</a> for additional information.

**WARRANTY** — 5-year limited warranty. This is the only warranty provided and no other statements in this specification sheet create any warranty of any kind. All other express and implied warranties are disclaimed. Complete warranty terms located at: <a href="www.acuitybrands.com/support/warranty/terms-and-conditions">www.acuitybrands.com/support/warranty/terms-and-conditions</a>

**NOTE:** Actual performance may differ as a result of end-user environment and application. All values are design or typical values, measured under laboratory conditions at 25 °C. Specifications subject to change without notice.

Catalog Number	
Notes	
Туре	



### **Embed nLight controls today. Prepare for tomorrow.**



## 4 Capable Luminaire

This item is an A+ capable luminaire, which has been designed and tested to provide consistent color appearance and out-of-the-box control compatibility with simple commissioning when used with Acuity Brands controls products.

All configurations of this luminaire are calibrated and tested to meet the Acuity Brands' specifications for chromatic consistency – including color rendering, color fidelity, and color temperature tolerance around standard CIE chromaticity coordinates.

To learn more about Acuity A+ standards, specifications, and testing visit www.acuitybrands.com/aplus.



design selecti

Items marked by a shaded background qualify for the Design Select program and ship in 15 days or less. To learn more about Design Select, visit <a href="https://www.acuitybrands.com/designselect">www.acuitybrands.com/designselect</a>. \*See ordering tree for details

COMMERCIAL INDOOR BLT-2X4



ORDERING INFORMATION

Lead times will vary depending on options selected. Consult with your sales representative.

**Example:** 2BLT4 40L ADP EZ1 LP840

Series   Fixture State   Fixture State   Fixture State   Sta	2BLT4							
Reflector   RB   Ribbed   Reflector   RB   Ribbed   Reflector   RB   Ribbed   Reflector   RB   Ribbed   Reflector   Reflector   RB   Ribbed   RB   Ribbed   Reflector   RB   Ribbed   Reflector   RB   Ribbed   RB   RB   Ribbed   RB   RB   RB   RB   RB   RB   RB   R	Series	Fixture Style	Air function	Lumens ‡	Diffuser	Voltage	Driver	Color temperature
	2BLT4 2x4 BLT	Reflector RB Ribbed	A Air supply/	efficiency (>100 LPW)  30L 3000 30LHE 3000  40L 4000 40LHE 4000  48L 4800 48LHE 4800  60L 6000 60LHE 6000  72L 7200 72LHE 7200  85L 8500 85LHE 8500  100L 10000	ADSM Curved, smooth SDP Square, ribbed SDSM Square, smooth LUGR Low UGR lens‡ Includes trim rings to match sensored version ADPT Curved, ribbed ADSMT Curved, smooth SDPT Square, ribbed SDSMT Square, smooth LUGRT Low UGR lens	120 120V 277 277V	1% (0-10 volt dimming)  GZ1 Dims to 1% (0-10V dimming)  GZ10 Dims to 10% (0-10V dimming)  SLD Step-level	LP835 82CRI, 3500 K LP840 82CRI, 4000 K LP850 82CRI, 5000 K LP930 90CRI, 3000K LP935 90CRI, 3500K LP940 90CRI, 4000K

nLight Interface	Control ‡		
nLight Wired	nLight Wired ‡	Individual Control	
(blank) no nLight ® interface N80 nLight with 80% lumen manager N80EMG nLight with 80% lumen manager or use with generator supply E N100 nLight without lumen manager N100EMG nLight without lumen manager For use with generator supply E	NESTADCX nLight™ nES 7 ADCX PIR integral occupancy sensor with automatic dimming photocell NESPDT7ADCX nLight™ nES PDT 7 dual technology integral occupancy sensor with automatic dimming photocell	MSD7ADCX  MSDPDT7ADCX	PIR integral occupancy sensor with automatic dimming control photocell ‡ PDT integral occupancy sensor with automatic dimming control photocell ‡
nLight Wireless (blank) no nLight AIR ® interface NLTAIR2 nLight AIR Generation 2 enabled	RES7 nLight AIR control with PIR integral occupancy sensor and automatic dimming photocell \$  RES7PDT nLight AIR control with PDT dual technology integral occupancy sensor and automatic dimming photocell \$  RIO nLight AIR radio module without sensor \$  RES7EM nLight AIR PIR integral occupancy sensor with automatic dimming photocell and UL924 Emergency Operation, via power interrupt detection \$  RES7PDTEM nLight AIR microphonics dual technology occupancy sensor with automatic dimming photocell and UL924 Emergency Operation, via power interrupt detection \$  RIOEM nLight AIR radio module less sensor, with UL924 Emergency Operation, via power interrupt detection \$	JOT JOTVTX15	Wireless room control with "Just One Touch" pairing ‡ Wireless occupancy sensor with "Just One Touch" pairing ‡


Standy Mode	Options				
NOC NOC Occupancy sensor disabled ‡	EL7L 700 lumen battery pack (Noncompliant with CA T20) ‡  EL14L 1400 lumen battery pack (Noncompliant with CA T20) ‡  E10WLCP EM Self-Diagnostic battery pack, 10W Constant Power, Certified in CA Title 20 MAEDBS ‡	CP BGTD PWS1836 PWS1846 PWS1846 PWSLV PWS1856LV	Chicago plenum \$  Bodine Generator Transfer Device \$ 6' pre-wire, 3/8" diameter, 18 gauge, 1 circuit 6' pre-wire, 3/8" diameter, 18 gauge, 2 circuit Two cables: one 6' pre-wire, 3/8" diameter, 18 gauge, 2 circuits; one 6' pre-wire, 3/8" diameter, 18 gauge \$ 6' pre-wire, 3/8" diameter, 18 gauge, 1 circuit w/ low voltage wires \$	GLR GMF NPLT RRL_ LATC WH DWAM JP14 JP22 IP5X	Fast-blowing fuse ‡ Slow-blowing fuse ‡ Narrow pallet RELOC®-ready luminaire ‡ Earthquake clip Glossy White Anti-Microbial paint Job packaging ‡ Job packaging ‡ Gasketed diffuser compartment to meet IP5X rating ‡ Buy America(n) Act Compliant

NOTE: ‡ indicates option value has ordering restrictions. Please reference the Option Value Ordering Restrictions chart on the next page. Options are sorted alphanumerically.

## **2BLT** Volumetric Recessed Lighting 2'x4'

‡ Option Value Ordering Restrictions					
Option value	Restriction				
347	Not available with SLD, EL7L, EL14L, or E10WLCP options.				
A	Not available with RB fixture style, consult factory for air flow data. If a job pack is selected, use JP14 only.				
BGTD	Not available with TD, JOT, JOTVTX15 sensor options or emergency battery options. Must specify voltage. Requires BSE labeling, voltage specific. Consult factory for options. Example: BGTD BSE10.				
Controls	Must specify diffuser with trim rings.				
СР	Not available with N80, N80EMG, N100, N100EMG, PWS1836, PWS1846, PWS1846 PWSLV or PWS1856LV.				
E10WLCP, EL7L, EL14L	When using pre-wire option, use PWS1846 or PWS1846 PWSLV.				
FAO	EZ1 driver required. Not available with USPOM, FAO or lumen packages > 6000LM. FAO restricts use of external Dimming controls. See chart on page 3 for additional details.				
GLR, GMF	Must specify voltage. 120 or 277, with GLR and GMF fusing.				
IP5X	Not available with air supply/return or Wired Networking (NES_) and Individual Control (MSD_) sensors.				
JOT, JOTVTX15	Not available with standard efficiency 85L, 85LHE, 100L or 120L lumen options. Not available with SLD, nLight, NLTAIR2, NOC, or BGTD options.				
JP14	Only available on fixtures with NES7, NESPDT7, NESPDT7ADCX, MSD7ADCX, MSDPDT7ADCX, RES7, RES7PDT, RIO, JOT, JOTVTX15. Not available when 'A' air supply/return function and sensor options are combined.				
JP22	Not available with option: NES7, NESPDT7, NESPDT7ADCX, MSD7ADCX, MSDPDT7ADCX, RES7, RES7PDT, RIO, JOT, JOTVTX15. Not available when 'A' air supply/return function option.				
Lumens	Approximate lumen output. For high Efficiency, all versions may not achieve 130+ LPW. Refer to photometry on www.acuitybrands.com. Air supply/return option, 90 CRI, and versions with integral sensor trim rings may not achieve 130 LPW.				
LUGR, LUGRT	Due to the unique optics used to drive the low UGR distribution, the LUGR lens is not uniformly lit and presents visible striping.				
MSD7ADCX, MSDPDT7ADCX	Only available with EZ1 driver option. 0-10v dimming wires not accessible via access plate.				
NES7, NESPDT7, NES7ADCX, NESPDT7ADCX	Requires N80, N80EMG, N100, or N100EMG. Only available with EZ1 driver.				
NLTAIR2	Must order with nLight Wireless option from Control section. Not available with GZ10 driver. Not available with 85L, 85LHE, 100L, or 120L options.				
NOC	Can only be ordered in conjunction with EZ1 or GZ1, NLTAIR2, RES7/RES7PDT. Occupancy sensor disabled at factory but can be re-enabled upon commissioning.				
N80EMG, N100EMG	nLight EMG option requires a connection to existing nLight network. Power is provided from a separate N80 or N100 enabled fixture.				
PWS1846 PWSLV, PWS1856LV	Not available with nLIGHT wired network or individual controls.				
RES7, RES7PDDT, RIO	See UL 924 Sequence of Operation chart on page 3. When combined with the EZ1 option, can be used as a normal power sensing device for nLight AIR devices and luminaires with EM emergency options.				
RES7EM, RES7PDT, RIOEM	See UL924 Sequence of Operation chart on page 3. Not available with 72L, 72LHE, 85L or 85LHE lumen packages. Not available with GZ10 or GZ1 driver.				
RRL_	For ordering logic consult: RRL_2013.				
SLD	Not available with any nLight Interface or Control options.				

## **Multiple Diffuser Options**

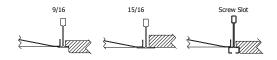


## Non-Configurable BLT

Non-Configurable	Non-Configurable BLT									
Stock/MT0	Catalog Description *	UPC	Lumens	Wattage	LPW	Color Temperature	Voltage	Pallet Qty		
Stock	2BLT4 40L ADP LP835	00190887470789	4000	31.69	126.22	3500K/82 CRI	120-277	28		
	2BLT4 40L ADP LP840	00190887470765	4063	31.69	128.23	4000K/82CRI	120-277	28		
	2BLT4 46L ADP LP835	00190887468656	4960	38	130.5	3500K/82 CRI	120-277	28		
	2BLT4 46L ADP LP840	00190887468649	5039.18	38	132.58	4000K/82CRI	120-277	28		
	2BLT4 40L ADP EL14L LP835	00190887470925	4000	31.69	126.22	3500K/82 CRI	120-277	28		
	2BLT4 40L ADP EL14L LP840	00190887470918	4063	31.69	128.23	4000K/82 CRI	120-277	28		
	2BLT4 46L ADP EL14L LP835	00190887468670	4960	38	130.5	3500K/82 CRI	120-277	28		
	2BLT4 46L ADP EL14L LP840	00190887468663	5039.18	38	132.58	4000K/82 CRI	120-277	28		

<sup>\*</sup>Generic 0-10V Dimming to 10%.

MOUNTING DATA					
Ceiling Type	Appropriate Trim Type				
Exposed grid tee (1' and 9/16")	G				
Concealed grid tee	G				
Plaster or plasterboard	G*				



\*DGA accessory available to provide ceiling trim flange and fixture support for plaster or plasterboard ceiling. Recommended rough-in dimensions for DGA installation is 24-3/4" x 24-3/4" (Tolerance is +1/8", -0").

### **UL924 Sequence of Operation**

The below information applies to all nLight AIR devices with an EM option.

- EM devices will remain at their high-end trim and ignore wireless lighting control commands, unless a normal-power-sensed (NPS) broadcast is received at least every 8 seconds.
- Using the CLAIRITY+ mobile app, EM devices must be associated with a group that includes a normal power sensing device to receive NPS broadcasts.
- Only non-emergency rPP20, rLSXR, rSBOR, rSDGR, and nLight AIR luminaires with version 3.4 or later firmware can provide normal power sensing for EM devices. See specification sheets for control  $devices \ and \ luminaires \ for \ more \ information \ on \ options \ that \ support \ normal \ power \ sensing.$

## **Accessories & Replacement Parts**

Accessories: Orde	r as separate catalog number.
DGA24	Drywall grid adapter for 2x4 recessed fixture
2X4SMKSHP PAF	Surface Mount Troffer Kit Post Paint
RK8BDP 2P U	Disconnect Plug (BDP), 2 Pole, Package of 1
RK8BDP 3P U	Disconnect Plug (BDP), 3 Pole, Package of 1
RK8BDP 2P J10	Disconnect Plug (BDP), 2 Pole, Package of 10
RK8BDP 2P J40	Disconnect Plug (BDP), 2 Pole, Package of 40

Replacement Parts: Order as separate catalog number.							
*249P2N	2DBLT48 ADP LENS ASSEMBLY	4 ft. replacement lens					
*249P2T	2DBLT48 SDP LENS ASSEMBLY	4 ft. replacement lens					
*249P30	2DBLT48 ADSM LENS ASSEMBLY	4 ft. replacement lens					
*249P33	2DBLT48 SDSM LENS ASSEMBLY	4 ft. replacement lens					
*237LT2	2DBLT48 ADPT LENS ASSEMBLY	4 ft. replacement lens					
*237LT4	2DBLT48 SDPT LENS ASSEMBLY	4 ft. replacement lens					
*237LT6	2DBLT48 ADSMT LENS ASSEMBLY	4 ft. replacement lens					
*237LT8	2DBLT48 SDSMT LENS ASSEMBLY	4 ft. replacement lens					
*237LTA	2DBLT48 ADPT SENSOR LENS ASSEMBLY	4 ft. replacement lens					
*237M52	2DBLT48 SDPT SENSOR LENS ASSEMBLY	4 ft. replacement lens					
*237M5A	2DBLT48 ADSMT SENSOR LENS ASSEMBLY	4 ft. replacement lens					
*237M5L	2DBLT48 SDSMT SENSOR LENS ASSEMBLY	4 ft. replacement lens					

## **Emergency Battery Pack Options - Field Installable**

Battery Model Number Wattage		odel Number Wattage Runtime Lumen Output* (Minutes) @ 120 Lumens/Watt		Other
ILB CP07 2H A	7W	120	840	Storm Shelter/ 2-hour Runtime
ILB CP10 A	10W	90	1200	
ILBLP CP10 HE SD A	10W	90	1200	Title 20, Self Diagnostic
ILBLP CP15 HE SD A	15W	90	1800	Title 20, Self Diagnostic
ILB CP20 HE A	20W	90	2400	Title 20
ILB CP20 HE SD A	20W	90	2400	Title 20, Self Diagnostic

All the above are UL Listed products that are certified for field install external/remote to the fixture.

The CP10 delivered emergency illumination outperforms legacy 1400 lumen fluorescent emergency ballast.

 $Please\ contact\ us\ at\ \underline{techsupport@iotaengineering.com}\ for\ any\ Emergency\ Battery\ related\ questions.$ 

## **JOT Wireless**



#### Sensor Switch JOT Enabled Wireless Solution

Designed with contractors in mind, the Sensor Switch JOT enabled wireless solution offers a straightforward approach to the installation and pairing of lighting fixtures and controls. Absolutely no 0-10V control wires and no mobile apps are needed with JOT enabled products, allowing for lightning speed installation right out of the box.

- Power: Install JOT enabled fixtures and controls as instructed.
   Pair: Insert the pairing tool into the pinhole on the wall switch; press and hold any button for 6 seconds.
   Play: Once paired, each fixture will individually dim down to 10% brightness. All products will be fully functional.





Sensor Switch













with integrated JOT OCC Sensors

Sensor Switch SPODMRA JOT

🖊 LITHONIA LIGHTING

<sup>\*</sup>Minimum delivered lumen output to assist in product selection for increased fixture mounting height.

## nLight Platform

nLight embedded fixtures offer:	Customers get:
Manual Dimming	Convenience and visual comfort for occupants
Motion Sensing and/or Daylight Harvesting	Energy savings and code compliance
Fixture or Group Level Control	Ability to configure lighting to the space requirements
Flexibility	Ease of fixture moves, adds and changes
Wireless Wall Switch (nLight AIR Only)	Ease and flexibility of placement
Astronomical and Time of Day Scheduling	Energy savings and building security
Scalable Solution	nLight controls to grow with your business
Future-Ready	nLight platform to set foundation for future upgrades and capabilities

## nLight Air Wireless








Simple as 1,2,3

- 1. Install the nLight® AIR fixtures with embedded smart sensor
- 2. Install the wireless battery-powered wall switch
- 3. With CLAIRITY+ app, pair the fixtures with the wall switch and if desired, customize the sensor settings for the desired



## **nLight Wired Networking**



## **2BLT** Volumetric Recessed Lighting 2'x4'

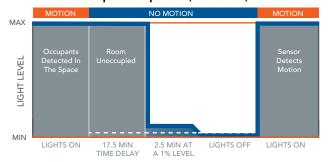
Sensor Options							
Ontion	Automatic Dimming Photocell	Occupano	y Sensing	nLight Wired Networking	nLight AIR Networking		
Option		PIR	PDT				
MSD7ADCX	Х	Х					
MSDPDT7ADCX	Х		Х				
NES7		Х		Х			
NES7ADCX	Х	Х		Х			
NESPDT7			Х	Х			
NESPDT7ADCX	Х		Х	Х			
RES7	Х	Х			Х		
RESPDT7	Х	Х	Х		Х		

#### **Integrated Sensor with Individual Control**

The MSD7ADCX PIR occupancy sensor/automatic dimming photocell is ideal for areas without obstructions and where daylight harvesting may be desired. Suggested applications include, but not limited to, hallways, corridors, storage rooms, and breakrooms or other areas where people are typically moving.

The MSDPDT7ADCX PIR/Microphonics Dual Tech occupancy sensor/automatic dimming photocell is ideal for areas with obstructions and where daylight harvesting is desired. Suggested applications include, but not limited to, open offices, private offices, classrooms, public restrooms, and conference rooms.

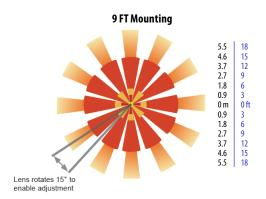
#### Sequence of Operation (MSD7 Sensor)



<sup>\*</sup>The presetting on the automatic dimming photocell is 5fc.

#### Sensor Coverage Pattern Mini 360° Lens

- Recommended for walking motion detection from mounting heights between 8 ft (2.44 m) and 20 ft (6.10 m)
- Initial detection of walking motion along sensor axes at distances of 2x the mounting height up to 15 ft (4.57 m) and
- 1.75x up to 20 ft (6.10 m)
- Provides 12 ft (3.66 m) radial detection of small motion when mounted at 9 ft (2.74 m)
- Initial detection will occur earlier when walking across sensor's field of view than when walking directly at sensor



#### nLight AIR Wireless

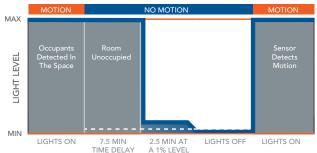
nLight AIR is the ideal solution for retrofit or new construction spaces where adding additional wiring can be labor intensive and nLight AIR is available with or without an integral sensor. The integrated rES7 or rES7PDT smart sensors are part of each luminaire in the nLight AIR network, which can be grouped to control multiple luminaires. The granularity of control with the digital PIR occupancy detection and daylight sensing makes a great solution for any application.

#### nLight Wired Networking

The nES 7 is ideal for small rooms without obstructions or areas with primarily walking motion. Ideal areas include hallways, corridors, storage rooms, and breakrooms. Additionally, the nES7ADCX includes an integrated photocell, which enables daylight harvesting controls.

For areas like restrooms, private offices, open offices, conference rooms or any space with obstructions, the nES PDT 7 dual technology sensor is recommended. The nES PDT 7 utilizes both PIR (passive infrared) and Microphonics technologies to detect occupancy. Additionally, the nESPDT7ADCX includes an integrated photocell, which enables daylight harvesting controls which is ideal for areas where windows are present.

### Sequence of Operation (nES7 and rES7 and Sensor)

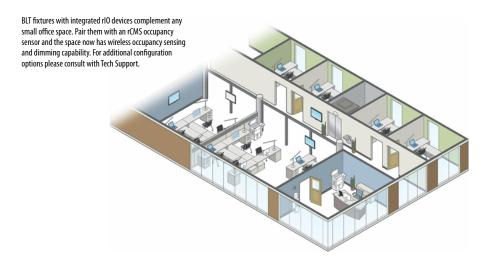


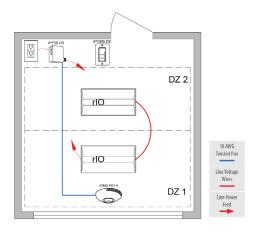
<sup>\*</sup>The presetting on the automatic dimming photocell is 5fc (NES7) and 10fc (RES7).

### **Controls Accessories**

#### nLight® Wired Control Accessories: Order as separate catalog number. Visit www.acuitybrands.com/products/controls/nlight. **WallPod stations** Model number Model number **Occupancy sensors** 0n/0ff nPODMA [Color] Small motion 360°, ceiling (PIR / dual tech) nCM 9 RJB / nCM PDT 9 RJB On/Off & raise/lower nPODMA DX [Color] Large motion 360°, ceiling (PIR / dual tech) nCM10 RJB / nCM PDT 10 RJB Graphic touchscreen nPOD TOUCH [Color] Wall switch with raise/lower nWSX PDT LV DX [color] Model number Cat-5 cable (plenum rated) **Photocell controls** Model number Full range dimming nCM ADCX RJB 10' cable CAT5 10FT J1 30' cable CAT5 30FT J1

#### nLight® AIR Control Accessories: Order as separate catalog number. Visit www.acuitybrands.com/products/ controls/nlightair. **Wall switches** Model number rPODBA [color] G2 On/Off single pole rPODB A2P [color] G2 On/Off two pole On/Off & raise/lower single pole rPODBA DX [color] G2 On/Off & raise/lower two pole rPODBA 2P DX [color] G2





rCMS <sup>1</sup>				Exan	nple: RCMS PDT 10 AR G2	
Series / Detection	Power Supply <sup>1</sup>	Occupancy Detection	Lens (Required)	Operating Mode	Generation	
RCMS nLight AIR occupancy and daylight sensor	[blank] Power Supply ordered separately PS 150 Standard 150 mA Power Supply	[blank] PIR Detection PDT Dual Tech PIR/ Microphonics	10 Large Motion/ Extended Range 360° 9 Small Motion/ Extended Range 360° 6 High Bay 360° Lens	[BLANK] None AR Auxiliary Relay	G2 Generation 2 compatibility	

#### Notes

RCMS requires low voltage power from either RPP20 DS 24V G2 or PS150.



**Sensor Switch** 



nLight WIRED **NPOD UNITOUCH** 



nLight WIRED nPODMA DX



nLight AIR rPODBA



BLT with rIO



rPODBA



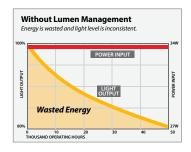


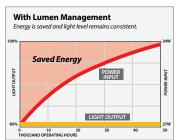


RCMS

## **Constant Lumen Management**

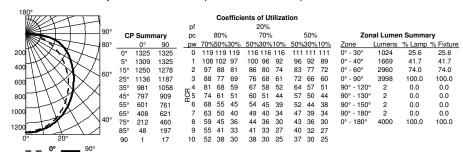
Enabled by the embedded nLight control, the BLT actively tracks its run-time and manages its light source such that constant lumen output is maintained over the system life. Referred to as lumen management, this feature eliminates the energy waste created by the traditional practice of over-lighting.



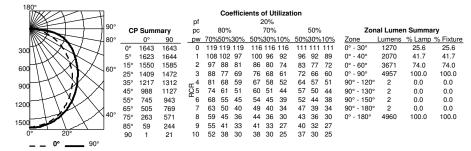


### **PHOTOMETRICS**

2BLT4 40L ADP LP835, 4000 delivered lumens, test no. ISF36900P109, tested in accordance to IESNA LM-79



#### 2BLT4 48L ADP LP835, 4960 delivered lumens, test no. ISF 36900P117, tested in accordance to IESNA LM-79



## **UNIFIED GLARE RATING (UGR)**

	UGR Values of BLT 2x4 @ <b>80CRI</b> and 3500K																			
Lumen																				
Package	Package ADP		ADPT		ADSM		ADSMT		SDP		SDPT		SDSM		SDSMT		LUGR		LUGRT	
	Crosswise	Endwise	Crosswise	Endwise	Crosswise	Endwise	Crosswise	Endwise	Crosswise	Endwise	Crosswise	Endwise	Crosswise	Endwise	Crosswise	Endwise	Crosswise	Endwise	Crosswise	Endwise
30L	16.7	20.5	16.6	20.7	16.8	20.5	16.7	20.5	16.9	20.4	16.6	20.5	16.9	20.4	16.9	20.4	17	17.2	16.8	17.4
30LHE	16.8	20.7	16.8	20.8	16.9	20.6	16.8	20.7	17	20.6	16.8	20.7	17.1	20.5	17.1	20.6	16.9	17.2	16.8	17.3
40L	17.7	21.5	17.7	21.7	17.8	21.5	17.7	21.5	17.8	21.4	17.7	21.6	18	21.4	18	21.5	17.9	18.2	17.8	18.3
40LHE	17.8	21.6	17.8	21.8	17.9	21.6	17.8	21.6	18	21.5	17.7	21.6	18.1	21.5	18	21.6	17.9	18.1	17.7	18.2
48L	18.5	22.3	18.4	22.5	18.5	22.3	18.5	22.3	18.7	22.2	18.4	22.3	18.7	22.1	18.7	22.2	18.6	18.8	18.4	18.9
48LHE	18.3	22.2	18.3	22.3	18.4	22.1	18.3	22.2	18.5	22.1	18.3	22.2	18.6	22	18.6	22.1	18.8	19.1	18.7	19.2
60L	19.1	23	19.1	23.1	19.2	22.9	19.1	23	19.3	22.9	19.1	23	19.4	22.8	19.4	22.9	19.2	19.5	19.1	19.6
60LHE	19.1	22.9	19	23.1	19.1	22.9	19.1	22.9	19.3	22.8	19	22.9	19.3	22.7	19.3	22.8	19.2	19.4	19	19.5
72L	19.8	23.6	19.7	23.8	19.9	23.6	19.8	23.6	20	23.5	19.7	23.6	20.1	23.5	20	23.5	19.9	20.2	19.8	20.3
72LHE	19.7	23.6	19.7	23.7	19.8	23.5	19.7	23.6	19.9	23.5	19.7	23.6	20	23.4	20	23.5	19.8	20.1	19.7	20.2
85L	20.4	24.2	20.3	24.4	20.4	24.1	20.4	24.2	20.6	24.1	20.3	24.2	20.6	24	20.6	24.1	20.4	20.7	20.3	20.8
85LHE	20.2	24	20.2	24.2	20.3	24	20.2	24	N/A	N/A	N/A	N/A	N/A	N/A	N/A	N/A	20.2	20.5	20.1	20.6
100L	20.8	24.7	20.8	24.8	20.9	24.6	20.8	24.7	21	24.6	20.8	24.7	21.1	24.5	21.1	24.6	20.9	21.2	20.7	21.3
120L	21.5	25.3	21.4	25.5	21.5	25.2	21.4	25.3	21.6	25.2	21.4	25.3	21.7	25.1	21.7	25.2	21.5	21.8	21.3	21.9
	UGR varies based on luminaire options and is affected by application dependent parameters. Numbers depicted here are considered "Luminaire-UGR and/or "Point-UGR" values.																			

To determine a more precise maximum UGR value ("Application-UGR"), a full lighting design layout should be completed with the selected luminaire configuration for each application

# 2BLT Volumetric Recessed Lighting 2'x4'

Performance Data									
Model Number	Lumens	LPW	Watts	DLC Listing	DLC ID				
2BLT4 30L ADP EZ1 (GZ1, GZ10) LP835 [All Options]	3188	141.56	22.5	Premium	PWJDEMHS				
2BLT4 30L ADP EZ1 (GZ1, GZ10) LP840 [All Options]	3276	145.44	22.5	Premium	P18J5GLD				
2BLT4 30L ADPT EZ1 (GZ1, GZ10) LP840 [All Options]	3201	142.13	22.5	Premium	P3HB2XSG				
2BLT4 40L ADP EZ1 (GZ1, GZ10) LP835 [All Options]	4197	137.81	30.5	Premium	PDWKYXFD				
2BLT4 40L ADP EZ1 (GZ1, GZ10) LP840 [All Options]	4312	141.58	30.5	Premium	PEYXAZWD				
2BLT4 40L ADPT EZ1 (GZ1, GZ10) LP835 [All Options]	4102	134.67	30.5	Premium	PS63CPK6				
2BLT4 40L ADPT EZ1 (GZ1, GZ10) LP840 [All Options]	4214	138.36	30.5	Premium	PK79UR9W				
2BLT4 48L ADP EZ1 (GZ1, GZ10) LP835 [All Options]	5032	128.09	39.3	Premium	PJ9CK6C1				
2BLT4 48L ADP EZ1 (GZ1, GZ10) LP840 [All Options]	5169	131.6	39.3	Premium	P9W2R5AK				
2BLT4 48L ADPT EZ1 (GZ1, GZ10) LP835 [All Options]	4917	125.17	39.3	Premium	PPFKZU3U				
2BLT4 48L ADPT EZ1 (GZ1, GZ10) LP840 [All Options]	5052	128.6	39.3	Premium	РС8НМСН9				
2BLT4 60L ADP EZ1 (GZ1, GZ10) LP835 [All Options]	6083	130.54	46.6	Premium	PSJ6QERM				
2BLT4 60L ADP EZ1 (GZ1, GZ10) LP840 [All Options]	6250	134.12	46.6	Premium	PVXQXPUV				
2BLT4 60L ADPT EZ1 (GZ1, GZ10) LP835 [All Options]	5944	127.57	46.6	Premium	PHT84BW4				
2BLT4 60L ADPT EZ1 (GZ1, GZ10) LP840 [All Options]	6107	131.06	46.6	Premium	PXV55BC8				
2BLT4 72L ADP EZ1 (GZ1, GZ10) LP840 [All Options]	7493	126.6	59.2						
2BLT4 72L ADPT EZ1 (GZ1, GZ10) LP835 [All Options]	7322	123.7	59.2						
2BLT4 72L ADPT EZ1 (GZ1, GZ10) LP835 [All Options]	7322	123.69	59.2	Standard	PDQS3CYK				
2BLT4 72L ADPT EZ1 (GZ1, GZ10) LP840 [All Options]	7523	127.08	59.2	Standard	P2KKMMVN				
2BLT4 85L ADP EZ1 (GZ1, GZ10) LP835 [All Options]	8572	128.43	66.7	Standard	PYD2G06V				
2BLT4 85L ADP EZ1 (GZ1, GZ10) LP840 [All Options]	8699	130.33	66.7	Standard	P8Z4IV4X				
2BLT4 85L ADPT EZ1 (GZ1, GZ10) LP835 [All Options]	8377	125.5	66.7	Standard	PTZEW3QM				
2BLT4 85L ADPT EZ1 (GZ1, GZ10) LP840 [All Options]	8501	127.36	66.7	Standard	P01DMEK9				
2BLT4 120L ADP EZ1 (GZ1, GZ10) LP835 [All Options]	11716	130.63	89.7	Standard	PGM4Y7DP				
2BLT4 120L ADP EZ1 (GZ1, GZ10) LP840 [All Options]	11889	132.56	89.7	Standard	P00DDCG2				
2BLT4 120L ADPT EZ1 (GZ1, GZ10) LP835 [All Options]	11449	127.65	89.7	Standard	PXM0FS09				
2BLT4 120L ADPT EZ1 (GZ1, GZ10) LP840 [All Options]	11619	129.54	89.7	Standard	PJ4GEBZM				

DLC information is subject to change, for the most up-to-date information please refer to www.dlc.org. Above listings do not cover 347v or SLD.

HE Performance Data									
Model Number	Lumens	LPW	Watts	DLC Listing	DLC ID				
2BLT4 30LHE ADP EZ1 (GZ1, GZ10) LP835 [All Options]	3138	135.16	23.2	Premium	P7KEICW5				
2BLT4 30LHE ADP EZ1 (GZ1, GZ10) LP840 [All Options]	3224	138.86	23.2	Premium	PDOM06BH				
2BLT4 30LHE ADPT EZ1 (GZ1, GZ10) LP835 [All Options]	3067	132.08	23.2	Premium	P7PZAJDZ				
2BLT4 30LHE ADPT EZ1 (GZ1, GZ10) LP840 [All Options]	3151	135.7	23.2	Premium	P2N23EBP				
2BLT4 40LHE ADP EZ1 (GZ1, GZ10) LP835 [All Options]	4111	142.98	28.8	Premium	P67P6S5Y				
2BLT4 40LHE ADP EZ1 (GZ1, GZ10) LP840 [All Options]	4224	146.9	28.8	Premium	P95UQD66				
2BLT4 40LHE ADPT EZ1 (GZ1, GZ10) LP835 [All Options]	4018	139.73	28.8	Premium	PC15DQEC				
2BLT4 40LHE ADPT EZ1 (GZ1, GZ10) LP840 [All Options]	4128	143.55	28.8	Premium	PGRCSJ2T				
2BLT4 48LHE ADP EZ1 (GZ1, GZ10) LP835 [All Options]	5424	158.16	34.3	Premium	PXBJBGN8				
2BLT4 48LHE ADP EZ1 (GZ1, GZ10) LP840 [All Options]	5573	162.5	34.3	Premium	P5PQ5RRX				
2BLT4 48LHE ADPT EZ1 (GZ1, GZ10) LP835 [All Options]	5301	154.56	34.3	Premium	P2NK2H33				
2BLT4 48LHE ADPT EZ1 (GZ1, GZ10) LP840 [All Options]	5446	158.8	34.3	Premium	PK8C1321				
2BLT4 60LHE ADP EZ1 (GZ1, GZ10) LP835 [All Options]	5970	139.64	42.8	Premium	PQZN176R				
2BLT4 60LHE ADP EZ1 (GZ1, GZ10) LP840 [All Options]	6134	143.46	42.8	Premium	PG5CYJUC				
2BLT4 60LHE ADPT EZ1 (GZ1, GZ10) LP835 [All Options]	5834	136.46	42.8	Premium	PZ72TAWM				
2BLT4 60LHE ADPT EZ1 (GZ1, GZ10) LP840 [All Options]	5994	140.19	42.8	Premium	PRC4W72B				
2BLT4 72LHE ADP EZ1 (GZ1, GZ10) LP835 [All Options]	7275	144.19	50.5	Standard	PUB38GEQ				
2BLT4 72LHE ADP EZ1 (GZ1, GZ10) LP840 [All Options]	7475	148.14	50.5	Standard	P7GDHZTN				
2BLT4 72LHE ADPT EZ1 (GZ1, GZ10) LP835 [All Options]	7110	140.91	50.5	Standard	P5CC2VKV				
2BLT4 72LHE ADPT EZ1 (GZ1, GZ10) LP840 [All Options]	7304	144.77	50.5	Standard	P6P1BKDM				
2BLT4 85LHE ADP EZ1 (GZ1, GZ10) LP835 [All Options]	8162	130.76	62.4	Standard	PRTW6BXW				
2BLT4 85LHE ADP EZ1 (GZ1, GZ10) LP840 [All Options]	8283	132.69	62.4	Standard	P6H1V2D6				
2BLT4 85LHE ADPT EZ1 (GZ1, GZ10) LP835 [All Options]	7977	127.78	62.4	Standard	P1VG5TA3				
2BLT4 85LHE ADPT EZ1 (GZ1, GZ10) LP840 [All Options]	8095	129.67	62.4	Standard	PN5BKJ6E				

 $DLC\ information\ is\ subject\ to\ change, for\ the\ most\ up-to-date\ information\ please\ refer\ to\ www.dlc.org.\ Above\ listings\ do\ not\ cover\ 347v\ or\ SLD.$ 

#### How to Estimate Delivered Lumens in Emergency Mode Use the formula below to estimate the delivered lumens in

#### Delivered Lumens = 1.25 x P x LPW

emergency mode

P = Ouput power of emergency driver. P = 10W for E10WLCP option. LPW = Lumen per watt rating of the luminaire. This information is available on the ABL luminaire spec sheet. LPW = Lumen per watt  $rating\ of\ the\ luminaire.\ LPW\ information\ available\ in\ Performance$  ${\bf Data\ section.}$