# Fluorescent Lampholders and Starters

Medium Bi-Pin 660W 600V Fluorescent Starters



\*\*\*\*\*\*\*\*\*\*

**R-6** 

Lampholders

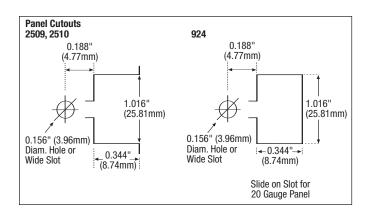
# **Fluorescent Lampholders**

## **FEATURES**

fixtures.

- Molded of white thermoset plastic for neat appearance and durability.
  For replacement use in fluorescent lighting
- Use for flush or surface mounting.
- Captive pal nut for easy mounting.
- Push-in wire terminals feature release slots.

Med	ium Bi-P	Pin				
Ratir	ıg					
W	V	Description	Terminals	Mounting	Color	Catalog No.
660	600	Standard	Push Wire	Slide-On & Screw	White	2509W
660	600	Short	Push Wire	Slide-On & Screw	White	2510W
660	600	Standard	Screw Terminals	Screw	White	924W

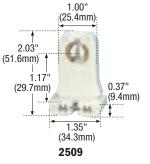



## Fluorescent Starters – Condenser Type

#### **FEATURES**

- All-purpose two-terminal standard starter accurately timed to combine starts with long bulb life.
- For use where lights are turned on more than five times daily. Also in devices where bulb life expectancy is two years or less.

Fluorescent Starters – Condenser Type					
Rating W	Lamp Size	Catalog No.			
15-20	18" (45.72cm) -15W or 24" (60.96cm)-20W	45FS2			
30-40	36" (91.44cm) -30W or 48" (121.92cm)-40W	45FS4			









45FS2

#### TESTING & CODE COMPLIANCE

• UL Listed, Meet UL requirements • CSA Certified, Meet CSA requirements, C22.2 no. 43

## MATERIAL CHARACTERISTICS Temperature Rating: -40°C to 65°C

