

# Industrial grade L7-15 locking devices

Project Name:	Prepared By:
Project Number:	Date:
Catalog Number:	Type:



CWL715P



CWL715C



CWL715R



CWL715FO

## **Description**

NEMA L7-15 15A, 277V/AC, 2P-3W





L7-15R

#### Design features for plug & connector

- · Nylon construction
- · EPDM gasket seals cord hole from dust and debris
- · Dual range cord grip for solid cord clamping
- · Back wire terminal clamps for easy secure wiring
- Individual wiring compartments with tapered channel for easy insertion of wires
- Clear cover over wiring compartments allows easy inspection of wiring terminations

#### Design features for receptacles

- · Glass reinforced nylon body and face
- One piece brass contacts offer superior performance and minimal heat rise
- · Back and side wire terminal clamps for easy secure wiring
- Duplex receptacles feature a break off tab for split circuit wiring

### Design features for flanged inlet & outlet

- Nylon construction
- Mounting holes interchangeable with competitive units
- · Back wire terminal clamps for easy secure wiring
- Individual wiring compartments with tapered channel for easy insertion of wires

Table 1. NEMA L7-15 Industrial Grade Locking Devices

Catalog No.	Description	Amps	Volts	Color
☐ CWL715P	Safety grip plug	15	277	Black & white
CWL715C	Safety grip connector	15	277	Black & white
□ 4750	Duplex receptacle	15	277	Black
CWL715R	Single receptacle	15	277	Black
CWL715F0	Flanged outlet	15	277	Black & white
□ CWL715FI	Flanged inlet	15	277	Black & white



Project Name:	Prepared By:
Project Number:	Date:
Catalog Number:	Туре:

# **Plug & Connector**

NEMA L7-15 15A, 277V/AC, 2P-3W

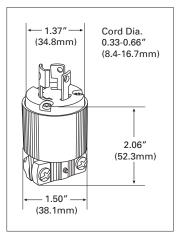
Table 2. Specifications

Catalog No.	NEMA L7-15 Plug & Connector	
NEMA Config	NEMA L7-15	
Wiring Type	Back wire	
<b>Environmental Specifications</b>	Flammability: Meets UL94 requirements; V2 rated Temperature Rating: -40°C to 60°C (-40°F to 140°F)	
Electrical Specifications	Dielectric Voltage: Twice the device rating + 1000V per UL498 Current Interrupting: Yes, at full-rated current Temperature Rise: Max. 30°C (86°F) after 250 cycles of overload at 200% of rated current (DC)	
Mechanical Specifications	Terminal Accommodation: #16 - #12 AWG Voltage Ratings: Permanently marked on device	

Table 3. Materials

Catalog No.	NEMA L7-15 Plug & Connector
NEMA Config	NEMA L7-15
Outer Shell	Nylon
Interior Body	Nylon
Terminal Retainer	Polycarbonate
Blades	Brass
Line Contacts	Brass
Terminal Clamps	Steel, zinc plated
Terminal Screws	#8-32 brass, nickel plated (neutral screw)
Ground Screw	#8-32 brass plated (green)
Assembly Screws	Steel, nickel plated
Gasket/Dust Shield	EPDM
Cord Clamp Screws	Steel, nickel plated
Cord Clamp	Nylon

## **Product Dimensions**



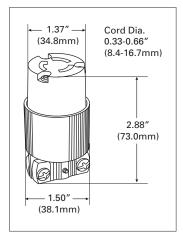


Figure 1. CWL715P

Figure 2. CWL715C

# Industrial grade L7-15 locking devices

Project Name:	Prepared By:
Project Number:	Date:
Catalog Number:	Type:

# **Single & Duplex Receptacles**

NEMA L7-15 15A, 277V/AC, 2P-3W

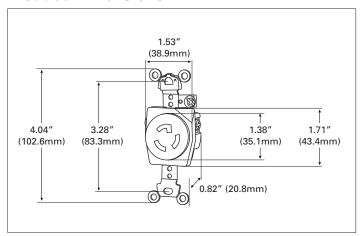
Table 4. Specifications

Catalog No.	NEMA L7-15 Single & Duplex Receptacles	
NEMA Config	NEMA L7-15	
Wiring Type	Back & side wire	
Environmental Specifications	Flammability: Meets UL94 requirements; V0 rated Temperature Rating: -40°C to 115°C (-40°F to 239°F)	
Electrical Specifications	Dielectric Voltage: ≤300V: 2000V, 301-600V: 3000V per UL498 Current Interrupting: Yes, at full-rated current Temperature Rise: Max. 30°C (86°F) after 250 cycles of overload @ 200% of rated current (DC)	
Mechanical Specifications	Terminal Accommodation: #14 - #10 AWG Voltage Ratings: Permanently marked on device	

#### Table 5. Materials

Catalog No.	NEMA L7-15 Single & Duplex Receptacles
NEMA Config	NEMA L7-15
Face	Glass-filled nylon
Base	Glass-filled nylon
Mounting Strap	0.050" thick pre-plated steel
Auto Ground Clip	Yes
Line Contacts	0.036" thick brass
Terminal Screws	#8-32 brass screws, nickel plated
Ground Screw	#8-32 brass screw (green)
Mounting Screws	Steel, zinc plated

## **Product Dimensions**



1.55" (39.4mm) 4.03" 3.28" (102.4mm) (83.3mm) (27.9mm) (70.1mm)

Figure 3. CWL715R

Figure 4. 4750

Project Name:	Prepared By:
Project Number:	Date:
Catalog Number:	Type:

# Flanged Inlet & Outlet

NEMA L7-15 15A, 277V/AC, 2P-3W

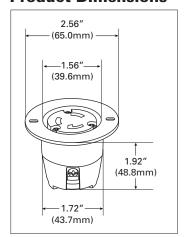
Table 6. Specifications

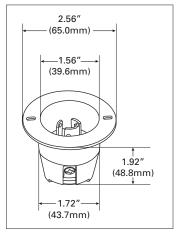
Catalog No.	NEMA L7-15 Flanged Inlet & Outlet	
NEMA Config	NEMA L7-15	
Wiring Type	Back wire	
<b>Environmental Specifications</b>	Flammability: Meets UL94 requirements; V2 rated Temperature Rating: -40°C to 75°C (-40°F to 167°F)	
Electrical Specifications	Dielectric Voltage: <300V: 2000V, 301-600V: 3000V per UL498 Current Interrupting: Yes, at full-rated current Temperature Rise: Flanged outlets: max. 30°C (86°F) after 50 cycles of overload @ 150% of rated current (DC); flanged inlets; max. 30°C (86°F) @ maximum rated current (DC)	
Mechanical Specifications	Terminal Accommodation: #14 - #10 AWG Voltage Ratings: Permanently marked on device	

## Table 7. Materials

Catalog No.	NEMA L7-15 Flanged Inlet & Outlet
NEMA Config	NEMA L7-15
Outer Shell	Nylon
Interior Body	Nylon
Terminal Retainer	Polycarbonate
Blades	0.062" thick brass
Line Contacts	0.031" thick brass
Terminal Clamps	Steel
Terminal Screws	#8-32 brass
<b>Ground Screw</b>	#8-32 brass (green)
Assembly Screws	Steel, zinc plated
Mounting Screws	Steel, zinc plated

## **Product Dimensions**





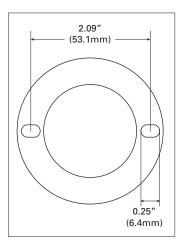


Figure 5. CWL715FO

Figure 6. CWL715FI

Figure 7. Top View

# Industrial grade L7-15 locking devices

Project Name:	Prepared By:
Project Number:	Date:
Catalog Number:	Type:

Catalog No		c(UL)us	(li)	€	F (l) S	4	<b>②</b>
CWL715P		•			•	•	•
CWL715C		•			•	•	•
4750			•	•	•	•	•
CWL715R			•	•	•	•	•
CWL715F0			•	•		•	•
CWL715FI		•		•			•
KEY:	c (UL) us	cULu	S	(II)	UL	(	CS

Parts are manufactured and designed in accordance with article 4 of the European Union's RoHS2 directive 2011/65/EU

NAFTA

ROHS

Compliances, specifications and availability are subject to change without notice.

Electrical Sector 203 Cooper Circle Peachtree City, GA 30269 United States Eaton.com Arrowhart.com

Electrical Sector Canada Operations 5925 McLaughlin Road Mississauga, Ontario, L5R 1B8 Canada EatonCanada.ca Arrowhart.com

Electrical Sector Mexico Operations
Carr. Tlalnepantla Cuautitlan Km 178 s/n
Col. Villa Jardin esq.
Cerrada 8 de Mayo
Cuautitlan, Mexico CP 54800 Mexico Eaton.mx Arrowhart.com



Eaton 1000 Eaton Boulevard Cleveland, OH 44122 United States Eaton.com

© 2014 Eaton All Rights Reserved Printed in USA Publication No. 125-0072-13 January 2014

Eaton is a registered trademark.

All other trademarks are property of their respective owners.

