



Item#: 55226 LED FLAT HIGH BAY **HIGH-BAY LUMINAIRES FOR COMMERCIAL**

AND INDUSTRIAL BUILDINGS

FEATURES

- · Provides smooth uniform light.
- · Low-profile which meets limitless range of applications.
- Use 30% less energy than a linear fluorescent fixtures
- 24 gauge cold rolled steel
- · All steel surfaces are painted after fabrication with high gloss baked white matte powder paint.

MOUNTING

- Designed for surface, pendant or stem mounted.

APPLICATION

Ideal for larger warehouses, retail applications, commercial buildings and work areas.

| ELECTRICAL | |
|---------------------------------|---|
| Wattage | 90W |
| Voltage | 120-277V |
| Current | 0.742A |
| Power Factor | 0.9 |
| Total Harmonic Distortion (THD) | 10 |
| LIGHTING PERFORMANCE | |
| Lumens | 11790 |
| Lumens Per Watt (Lm/W) | 131 |
| Color Temperature (CCT) | 5000K |
| Color Rendering (CRI) | 80 |
| R9 (Red Value) | 17 |
| R13 (Skin Tones) | 86 |
| Beam Angle | 120° |
| Light Distribution | Type II, Very Short |
| Dimmable Lighting Control | (Dimmable 0-10V, Range 10% - 100% |
| ENVIRONMENT | |
| Operating Temperature | -4° ~ 122°F |
| Suitable Location | DAMP |
| Ingress Protection Rating | IP40 |
| LIFESPAN | |
| Average Life (Hours) | 50,000 |
| Warranty (Years) | 5 |
| COMPONENTS | |
| LED Light Source | Seoul STWxA2PD-xx |
| Driver | VPL100-200 |
| CONSTRUCTIONS | |
| Housing | 24 Gauge C.R.S. |
| Base / Power Supply | Hard Wired |
| Lens | Acrylic (PMMA) |
| Finish | White |

CERTIFICATIONS



Published lumens on LED products are approximate and may vary slightly. • Please check DLC website for the most current list of approved items • www.designlights.org

Item#: **55226** LED FLAT HIGH BAY

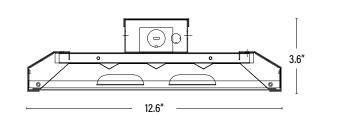


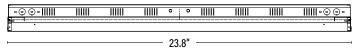
DIMENSIONS (Inches)

| Length | 23.8" |
|----------------|----------------|
| Width/Diameter | 12.6″ |
| Height | 3.6" |
| Chain | 41.34" (2 ea.) |

Line drawings may not be to scale and are for general reference only.

| SUPPORTING DOCUMENTS (Grey = not available at this time.) | | |
|---|------|--|
| Product Sheet | VIEW | |
| Install Instructions | VIEW | |
| Photometric | VIEW | |
| IES Download from Web Item | VIEW | |
| LM79 | VIEW | |
| LM80 | VIEW | |
| L70 | VIEW | |
| L90 | VIEW | |





| PACKAGING | | UPC | DIMENSIONS (LxWxH) | GROSS WEIGHT (Lbs) |
|-------------------|--------------|--------------|--------------------|--------------------|
| Master Carton | 1 | 811768027273 | | |
| Country of Origin | China | | | |
| HS Tariff | 9405.40.8200 | | | |

ORDERING

| ITEM# | DESCRIPTION | CASE |
|----------|---|------|
| 55226 | LED FLAT 2' HIGH BAY 90W/5000K/FROSTED LENS/V-HOOKS & 41.3" CHAINS/DIMMABLE - SUPERIOR LIFE® DLC | 1 |
| ACCESSOR | IES/REPLACEMENT PARTS | |
| 55205 | WIRE GUARD WITH CLIPS FOR LED FLAT 2' HIGH BAY 90W | 1 |
| 55220 | 3.3" PENDANT MOUNT FOR STANDARD FLAT HIGH BAY (1/2" THREADED HOLE) | 25 |
| 54899 | HIGH BAY/LOW BAY PASSIVE INFARED OCCUPANCY SENSOR | 50 |
| 552038 | REPLACEMENT LENS FOR LED FLAT 2' 4L HIGH BAY/FROSTED | 1 |
| 55319 | EMERGENCY PACK FOR LED FIXTURE 8W/90 MIN | 1 |
| 55320 | EMERGENCY PACK FOR LED FIXTURE 16W/90 MIN | 1 |
| 55321 | EMERGENCY PACK FOR LED FIXTURE 25W/90 MIN | 1 |

PERFORMANCE DATA





Item#: 55226 LED FLAT HIGH BAY **HIGH-BAY LUMINAIRES FOR COMMERCIAL**

AND INDUSTRIAL BUILDINGS

FEATURES

- · Provides smooth uniform light.
- · Low-profile which meets limitless range of applications.
- Use 30% less energy than a linear fluorescent fixtures
- 24 gauge cold rolled steel
- · All steel surfaces are painted after fabrication with high gloss baked white matte powder paint.

MOUNTING

- Designed for surface, pendant or stem mounted.

APPLICATION

Ideal for larger warehouses, retail applications, commercial buildings and work areas.

| ELECTRICAL | |
|---------------------------------|---|
| Wattage | 90W |
| Voltage | 120-277V |
| Current | 0.742A |
| Power Factor | 0.9 |
| Total Harmonic Distortion (THD) | 10 |
| LIGHTING PERFORMANCE | |
| Lumens | 11790 |
| Lumens Per Watt (Lm/W) | 131 |
| Color Temperature (CCT) | 5000K |
| Color Rendering (CRI) | 80 |
| R9 (Red Value) | 17 |
| R13 (Skin Tones) | 86 |
| Beam Angle | 120° |
| Light Distribution | Type II, Very Short |
| Dimmable Lighting Control | (Dimmable 0-10V, Range 10% - 100% |
| ENVIRONMENT | |
| Operating Temperature | -4° ~ 122°F |
| Suitable Location | DAMP |
| Ingress Protection Rating | IP40 |
| LIFESPAN | |
| Average Life (Hours) | 50,000 |
| Warranty (Years) | 5 |
| COMPONENTS | |
| LED Light Source | Seoul STWxA2PD-xx |
| Driver | VPL100-200 |
| CONSTRUCTIONS | |
| Housing | 24 Gauge C.R.S. |
| Base / Power Supply | Hard Wired |
| Lens | Acrylic (PMMA) |
| Finish | White |

CERTIFICATIONS



Published lumens on LED products are approximate and may vary slightly. • Please check DLC website for the most current list of approved items • www.designlights.org

Item#: **55226** LED FLAT HIGH BAY





DIMENSIONS (Inches)

| Length | 23.8" |
|----------------|----------------|
| Width/Diameter | 12.6″ |
| Height | 3.6" |
| Chain | 41.34" (2 ea.) |

Line drawings may not be to scale and are for general reference only.

| SUPPORTING DOCUMENTS (Grey = not available at this time.) | | |
|---|------|--|
| Product Sheet | VIEW | |
| Install Instructions | VIEW | |
| Photometric | VIEW | |
| IES Download from Web Item | VIEW | |
| LM79 | VIEW | |
| LM80 | VIEW | |
| L70 | VIEW | |
| L90 | VIEW | |





| PACKAGING | | UPC | DIMENSIONS (LxWxH) | GROSS WEIGHT (Lbs) |
|-------------------|--------------|--------------|--------------------|--------------------|
| Master Carton | 1 | 811768027273 | | |
| Country of Origin | China | | | |
| HS Tariff | 9405.40.8200 | | | |

ORDERING

| ITEM# | DESCRIPTION | CASE |
|----------|---|------|
| 55226 | LED FLAT 2' HIGH BAY 90W/5000K/FROSTED LENS/V-HOOKS & 41.3" CHAINS/DIMMABLE - SUPERIOR LIFE® DLC | 1 |
| ACCESSOR | IES/REPLACEMENT PARTS | |
| 55205 | WIRE GUARD WITH CLIPS FOR LED FLAT 2' HIGH BAY 90W | 1 |
| 55220 | 3.3" PENDANT MOUNT FOR STANDARD FLAT HIGH BAY (1/2" THREADED HOLE) | 25 |
| 54899 | HIGH BAY/LOW BAY PASSIVE INFARED OCCUPANCY SENSOR | 50 |
| 552038 | REPLACEMENT LENS FOR LED FLAT 2' 4L HIGH BAY/FROSTED | 1 |
| 55319 | EMERGENCY PACK FOR LED FIXTURE 8W/90 MIN | 1 |
| 55320 | EMERGENCY PACK FOR LED FIXTURE 16W/90 MIN | 1 |
| 55321 | EMERGENCY PACK FOR LED FIXTURE 25W/90 MIN | 1 |

PERFORMANCE DATA