

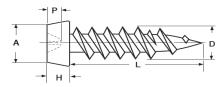
Atlanta, Georgia

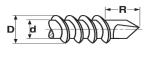
Phone 800-521-7326

Fax 770-745-1333

Pan Phillip Framing Screw







Section 2 of Peco Catalog

	Self - Drill Point											
	,	В		н м		D		P				
Size	Top of Hea	Bottom of Head Diameter		Height of Head		Major D	iameter	Recess D	Recess Diameter		Recess Depth	
	Min	Max	Min	Max	Min	Max	Min	Max	Min	Max	Min	Max
7	0.224	0.263	0.295	0.314	0.098	0.114	0.171	0.197	0.171	0.197	0.086	0.106
	Length Tolerance = +0.015m -0.020											

Section 1 of Peco Catalog

	Sharp Point															
		Α		В		Н		d		D		M		P		R
	Size Top of		Top of Head Diameter		Bottom of Head Diameter		Height of Head Minor Diameter		Major D	Diameter	Recess D	Diameter Rece		Depth	Protrusion Allowance	
		Min	Max	Min	Max	Min	Max	Min	Max	Min	Max	Min	Max	Min	Max	#2 Point
'	6	0.224	0.263	0.295	0.314	0.098	0.114	0.099	0.104	0.135	0.139	0.171	0.197	0.086	0.106	0.190
							M	in Torrional C	trongth = 24	lbc / inch /Stool S	crow Only)					

Material	
Heat Treatment	
Core Hardness	
Case Depth	
Case Hardness	

Peco Fasteners specification sheets are a reference guide to help in the selection of fasteners. Peco has made every effort to ensure the accuracy of the information. However, Peco Fasteners is not responsible for any errors that may be contained within these sheets. Peco Fasteners makes no claim of warranty in the accuracy of this information. Users of this information are solely responsible for protecting themselves against liability. It is solely the responsibility of the purchasers and users of these fasteners to consult with Engineers that are experts in an applicable field. Peco Fasteners is not responsible for any loss, claim, or damage due to these specification sheets.




Atlanta, Georgia


Phone 800-521-7326

Fax 770-745-1333

Pan Phillip Framing Screw







Section 2 of Peco Catalog

	Self - Drill Point											
	,	В		н м		D		P				
Size	Top of Hea	Bottom of Head Diameter		Height of Head		Major D	iameter	Recess D	Recess Diameter		Recess Depth	
	Min	Max	Min	Max	Min	Max	Min	Max	Min	Max	Min	Max
7	0.224	0.263	0.295	0.314	0.098	0.114	0.171	0.197	0.171	0.197	0.086	0.106
	Length Tolerance = +0.015m -0.020											

Section 1 of Peco Catalog

	Sharp Point															
		Α		В		Н		d		D		M		P		R
	Size Top of		Top of Head Diameter		Bottom of Head Diameter		Height of Head Minor Diameter		Major D	Diameter	Recess D	Diameter Rece		Depth	Protrusion Allowance	
		Min	Max	Min	Max	Min	Max	Min	Max	Min	Max	Min	Max	Min	Max	#2 Point
'	6	0.224	0.263	0.295	0.314	0.098	0.114	0.099	0.104	0.135	0.139	0.171	0.197	0.086	0.106	0.190
							M	in Torrional C	trongth = 24	lbc / inch /Stool S	crow Only)					

Material	
Heat Treatment	
Core Hardness	
Case Depth	
Case Hardness	

Peco Fasteners specification sheets are a reference guide to help in the selection of fasteners. Peco has made every effort to ensure the accuracy of the information. However, Peco Fasteners is not responsible for any errors that may be contained within these sheets. Peco Fasteners makes no claim of warranty in the accuracy of this information. Users of this information are solely responsible for protecting themselves against liability. It is solely the responsibility of the purchasers and users of these fasteners to consult with Engineers that are experts in an applicable field. Peco Fasteners is not responsible for any loss, claim, or damage due to these specification sheets.