

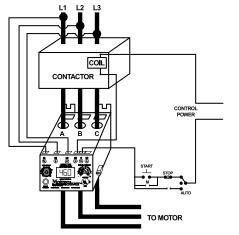
777 SERIES

3-Phase Current & Voltage Monitor

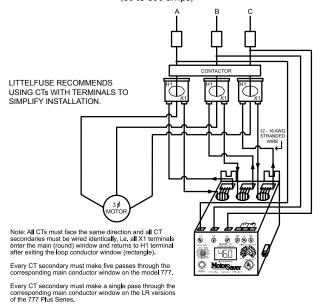


Wiring Diagram

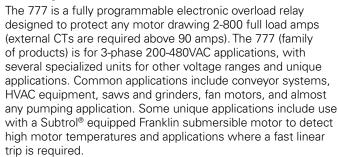
TYPICAL WIRING DIAGRAM FOR MODEL 777 (2 to 90 amps)



CURRENT TRANSFORMER WIRING DIAGRAM FOR MODEL 777 (80 to 800 amps)



Description



All of the overload relays provide unsurpassed protection by combining overload, voltage, phase loss and reversal, voltage and current unbalance, power monitoring, and underload based on current in one package. For standalone applications, the units incorporate a 3-digit LED display that is used for programming, providing real-time operational information and displaying diagnostic codes to aid in troubleshooting a fault condition. The units also feature a communications port that can be used with communication modules listed in the 777 accessories section to form a Modbus, DeviceNetTM, Profibus, or Ethernet network. Up to 99 units can be remotely monitored and controlled from a PC, PLC, or SCADA system, and data logging through a PC with the optional Solutions software. This capability allows for a simple, cost-effective way to meet new requirements for arc-flash safety.

Features & Benefits

| FEATURES | BENEFITS | | |
|---|---|--|--|
| Built-in display | Visual indication for programming, viewing real-time voltage or current, and last fault code | | |
| Programmable voltage and current settings | Allows usage on wide range of systems | | |
| 3 selectable restart options | Choose from automatic, semi-automatic, or manual to best meet individual application needs | | |
| 3 programmable restart delay timers | Program separate restart delay time for rapid cycle protection, motor cool down, and dry-well recovery | | |
| Remote display compatibility | Increases safety through remote display of real-time data and fault history, without the need to open the cabinet. Aids with arc flash safety regulations | | |
| Flexible reset | Reset can be done through pushbutton on relay or remotely with optional 777-MRSW or OL-RESET remote reset kit | | |
| Network communications capability | Compatible with Modbus, DeviceNet [™] , Profibus, or Ethernet using optional communications module | | |

Ordering Information

See next page.

For dimensional drawing see: Appendix page 507, Figure 1.



777 SERIES

Accessories



RS485MS-2W Communication Module

Required to enable the Modbus communications function on Model 77X-type products.



CIO-MB/CIO-120-MB Communication Module

Modbus-RTU interfaces capable of providing discrete control and monitoring of an overload relay over a Modbus network.



CIO-DN-P/CIO-120-DN-P **Communication Module**

DeviceNet[™] interfaces capable of providing discrete control and monitoring of motor starters, drives and other devices over a DeviceNet™ network.



CIO-777-PR Communication Module

Profibus interface capable of providing discrete control and monitoring of motor starters, drives and other devices over a Profibus network.



CIO-EN (non-POE) Communication Module

Modbus-TCP and Modbus-RTU interface capable of providing discrete control and monitoring of an overload relay over a Modbus network.



Communication Adapters

- RS485-RS232-Converter with cable & plug
- RS485-USB-Converter with cable & plug
- RS232-USB-Converter

Specifications match industry standard.



RM1000 Remote Monitor

The RM1000/777 motor management system combines unsurpassed electronic motor protection and critical, user-friendly, motor monitoring for up to 16 devices.



RM2000 Remote Monitor

The RM2000/777 motor management system combines unsurpassed electronic motor protection and critical, user-friendly, motor monitoring with event storage and real-time clock for date and time stamp.



Solutions Software: Solutions-M

Software features include data logging, real-time data monitoring and fault and event monitoring.



777-MRSW Manual Remote Reset Kit

Allows the 777 line of MotorSaver® and PumpSaver® products to be manually reset without opening the panel door.



OL-RESET Manual Remote Reset Kit

Allows the 777 line of MotorSaver® and PumpSaver® products to be manually reset without opening the panel door.

Specifications

Functional Characteristics

Frequency **TC- Overcurrent Trip Class** (777 Plus Series units) **TC- Overcurrent Trip Class**

(77C, 777 non-Plus

Series units) 5, 10, 15, 20, 30

50/60Hz

(J prefix enables jam protection feature)

02-60, J02-J60, L00-L60 or Off

Output Characteristics

Output Contact Rating (SPDT - Form C)

Pilot duty rating 480VA @ 240VAC, B300 General purpose 10A @ 240VAC

Pilot duty rating for

HVR models 470VA @ 600VAC, B600

General Characteristics

Ambient Temperature Range

Operating -20° to 70°C (-4° to 158°F) Storage -40° to 80°C (-40° to 176°F)

Accuracy

Voltage ±1%

Current ±3%(<100 amps direct)

GF Current ±15% Timing (777 Plus Series units) ±0.5 second

Timing (77C, 777 non-Plus

Series units) 5% +1 second

Repeatability

±0.5% of nominal voltage Voltage Current ±1% (<100 amps direct)

Maximum Input Power 10 W **Pollution Degree** 3 **Class of Protection** IP20

Relative Humidity 10-95%, non-condensing per IEC 68-2-3

Terminal Torque 7 in.-lbs.

Standards Passed

Electrostatic Discharge (ESD) IEC 61000-4-2, Level 3, 6kV contact, 8kV air

Radio Frequency Immunity (RFI), Conducted

Radio Frequency Immunity

(RFI), Radiated

Fast Transient Burst

Short Circuit

IEC

Surge

IEC 61000-4-4, Level 3, 3.5kV input power 100kA

61000-4-5, Level 3, 2kV line-to-line: Level 4, 4kV line-to-ground

IEC 61000-4-6, Level 3 10V/m

IEC 61000-4-3, Level 3 10V/m

C62.41 Surge and Ring Wave Compliance to a ANSI/IEEE

level of 6kV line-to-line

Hi-potential Test Meets UL508 (2 x rated V +1000V for 1 minute) IEC 68-2-6, 10-55Hz, 1mm peak-to-peak, **Vibration**

2 hours, 3 axis

Shock IEC 68-2-27, 30g, 3 axis, 11ms duration,

half-sine pulse



777 SERIES

Safety Marks

UL UL508, UL1053 (File #E68520) CE IEC 60947-1, IEC 60947-5-1

CSA C22.2 No. 14

Maximum Conductor Size (with insulation) through

0.65" 777/77C

Dimensions H 77.47 mm (3.05"); **W** 97.79 mm (3.85");

D 128.27 mm (5.05")

Weight 1.56 lbs. (24.96 oz., 707.6 g)

Surface mount (4 - #8 screws) or DIN rail mount **Mounting Method**



REMOTE INDICATION & MONITORING

| REMOTE INDICATORS & MONITORS | | | |
|---|--|---|---|
| Product | | Features | Accessory For |
| RM1000 RM1000-3R RM1000 NEMA 4 Motor-monitoring Device | COUC GO | Motor-monitoring device to be used in conjunction with the 777 family of products (excluding the P1 Series), 77C family of products, and the 601 voltage monitors, via Modbus protocol with a communications module. The RM1000/777 motor management system combines unsurpassed electronic motor protection and critical, user-friendly, motor monitoring. For full datasheet, see pg. 246 | 777 Series 77C Series 601 Series |
| RM2000 RM2000CBM+ RM2000-RTDW Motor-monitoring Device | | Motor-monitoring device to be used in conjunction with the 777 family of products (excluding the P1 Series), 77C family of products and the Model 601 voltage monitors, via Modbus protocol with a communications module. The RM2000/777 motor management system combines unsurpassed electronic motor protection and critical, user-friendly, motor monitoring. | 777 Series 77C Series 601 Series |
| INFORMER Remote diagnostic tool | 000 | Hand-held diagnostic tool designed for use with single-phase pump relays. The Informer uses an infrared receiver to access information sent from the relay which can be helpful for troubleshooting the system. Comes with IR Kit-12 (12" long). For full datasheet, see pg. 250 | 111P 111-Insider-P 111P-ENCL 231-Insider-P 232-Insider 233P-1.5 233P-ENCL 233P-1.5-ENCL 234-P 235P 235P-ENCL |
| IR Kit-36 (36" long) Informer Fiber Optic Kit | (v) | Use with the Informer. Simply attaches to the face of the unit to provide remote diagnostics without opening the panel. | LSRX1 111-Insider-P 455 LSRX-C 231-Insider-P |
| INFORMER-MS Remote diagnostic tool | ** | Hand-held diagnostic tool designed for use with the Littelfuse 455 Series. The Informer-MS uses an infrared receiver to read valuable information transmitted from the 455, which can be helpful for troubleshooting the system For full datasheet, see pg. 252 | 455 Series |
| OL-RESET Remote Reset Module | Marsher O. and Q. and Q. and C. and C | Allows the 777 line of motor and pump relay products to be manually reset without opening the panel door. Simply connect the module to the 777 communication port, connect a wire to each of the two applicable pins on the OL-RESET and to a normally-open push-button switch (sold separately). Mount the push-button switch in a convenient location. | 777 Series |
| 777-MRSW Manual Remote Reset Kit (24" long) | P | Allows the 777 line of motor and pump relay products to be manually reset without opening the panel door. Simply connect the 9-pin adapter to the 777 communication port and mount the push-button switch in a convenient location. | 777 Series |
| M500 Electronic Megohmmeter | | Automatic, portable, battery-powered insulation tester. This unit is specifically designed as an inexpensive alternative to costly swing needle megohmmeters. The M500 measures insulation resistance values of motors, generators and transformers up to 1000 megohms at 500VAC, indicating the condition of insulation on the zone scale. Its compact design and ease of use makes the M500 a | |

great diagnostic tool for motor rewind shops, electrical maintenance personnel and pump installers.