Premium hospital grade straight blade receptacles

Project Name:	Prepared By:
Project Number:	Date:
Catalog Number:	Type:



AH8200



8410



AH8400



8210



Description

2 Pole, 3-Wire Grounding 15A 125V/AC; 15A 250V/AC 20A 125V/AC; 20A 250V/AC NEMA 5-15, 5-20, 6-15, 6-20









Design features

- Exclusive screw terminal guards provide fast, easy insulation from conductive surfaces (duplex only)
- Exclusive 5-leaf brass line contacts provide consistent performance and superior plug resistance (duplex only)
- Rigid, glass reinforced nylon base lends ultimate strength and superior high heat resistance in contact carrier (duplex only)
- 0.05" (1.27mm) solid brass mounting strap with non-riveted, integral one-piece grounding system for highest durability – assures superior ground integrity and corrosion resistance under heaviest use (duplex only)
- · High impact and chemical-resistant nylon face
- Tapered back wiring lead-in slots assist in gathering stranded wires for faster, more secure connections
- All terminal and mounting screws are plated, triple combination (Slot/Phillips/Robertson) head for superior corrosion resistance and maximum flexibility
- Long, broad mounting strap helps reach large panel cutouts for code compliance
- Automatic grounding system eliminates need for bonding jumper in grounded metal enclosure, provides redundant measure of ground continuity where jumper used

Table 1. Premium Hospital Grade Receptacles, Back & Side Wire

Catalog No.	Description	Amps	Volts	Color Suffix
☐ AH8200	NEMA 5-15R Premium Duplex Receptacle, Back & Side Wire		125	B, BK, GY, RD, V, W
☐ AH8200LT	NEMA 5-15R Premium Illuminated Duplex Receptacle, Back & Side Wire	15	125	V, W
□ 8210 <u></u>	NEMA 5-15R Premium Single Receptacle, Back & Side Wire	15	125	B, GY, V, W
□ AH8300	NEMA 5-20R Premium Duplex Receptacle, Back & Side Wire	20	125	B, BK, GY, LA, RD, V, W
☐ AH8300LT	NEMA 5-20R Premium Illuminated Duplex Receptacle, Back & Side Wire	20	125	RD, V
□ 8310 <u></u>	NEMA 5-20R Premium Single Receptacle, Back & Side Wire	20	125	B, RD, V, W
□ AH8600	NEMA 6-15R Premium Duplex Receptacle, Back & Side Wire	15	250	V, W
□ 8610 <u></u>	NEMA 6-15R Premium Single Receptacle, Back & Side Wire	15	250	V, W
□ AH8400	NEMA 6-20R Premium Duplex Receptacle, Back & Side Wire	20	250	B, GY, RD, V, W
□ 8410 <u></u>	NEMA 6-20R Premium Single Receptacle, Back & Side Wire	20	250	B, RD, V, W

Project Name:	Prepared By:
Project Number:	Date:
Catalog Number:	Type:

Applications

Arrow Hart's feature-rich line of hospital grade receptacles have been designed to meet and exceed the demanding requirements of UL498 and Federal Specification WC-596G to provide a consistent means of connectivity where downtime can be crucial. Features include high-impact and chemical-resistant nylon faces to withstand abuse and maintain structural integrity plus durable contact designs for long life blade retention. The entire line of hospital grade receptacles fulfill the requirements for long-term reliability, low maintenance and assured performance.

Table 2. Specifications

Catalog No.	AH8200, AH8300, AH8400, AH8600 Series	8210, 8310, 8410, 8610 Series			
Device Type	Premium Hospital Grade Duplex Receptacles	Hospital Grade Premium Receptacles			
Wiring Type	Back & side wire	Back & side wire			
Testing & Code Compliance	 cULus Listed to UL 498, file no. E15058 UL verified to Federal Spec. WC-596G cULus certified to CSA spec C22.2, no. 42 NOM certified 	 Listed to UL 498, file no. E15058 UL verified to Federal Spec. WC-596G CSA certified to C22.2, no. 42, file no. 6914 (6233-01) NOM certified 			
Environmental Specifications	Flammability: Meets UL 94 requirements; V2 rated Temperature Rating: -20°C to 70°C (-4°F to 158°F)	Flammability: Meets UL 94 requirements; V2 rated Temperature Rating: -20°C to 90°C (-4°F to 194°F)			
Electrical Specifications	Dielectric Voltage: Withstands 2000V per UL 498 Current Interrupting: Yes, at full-rated current Temperature Rise: Max. 30°C (86°F) after 250 cycles of overload @ 200% of rated current (DC)	Dielectric Voltage: Withstands 2000V per UL 498 Current Interrupting: Yes, at full-rated current Temperature Rise: Max. 30°C (86°F) after 250 cycles of overload @ 200% of rated current (DC)			
Mechanical Specifications	Terminal Accommodation: #14 - 10 AWG Voltage Ratings: Permanently marked on device	Terminal Accommodation: #14 - 10 AWG Voltage Ratings: Permanently marked on device			

Table 3. Materials

Catalog No.	AH8200, AH8300, AH8400, AH8600 Series	8210, 8310, 8410, 8610 Series	
Face	Nylon	Nylon	_
Base	Glass-filled nylon	Nylon	
Strap	0.05" thick solid brass, nickel plated	0.05" thick steel, zinc plated	
Auto Ground	Brass (nickel plated for AH8200/AH8300) clip	Phosphor bronze staple	
Line Contacts	0.031" thick 5-leaf 688 grade high-performance brass	0.037" thick 3-leaf brass	
Ground Contact	Integral	Riveted	
Terminal Screws	#8-32 brass, neutral screw nickel plated	#8-32 steel, neutral screw nickel plated	
Ground Screw	#8-32 steel, zinc plated (green)	#8-32 steel (green)	
Screw Terminal Guards	PVC hinged doors	N/A	

Table 4. Color Ordering Information

For ordering devices, include Cat. No. followed by the color code: B (Brown), BK (Black), GY (Gray) LA (Light Almond), RD (Red), V (Ivory), W (White)



	Project Name:	Prepared By:				
Project Number:		Date:				
	Catalog Number:	Type:				

Product Dimensions

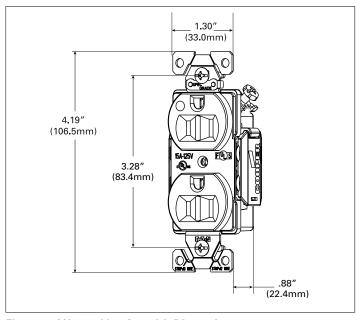


Figure 1. AH8200 Line Art with Dimensions

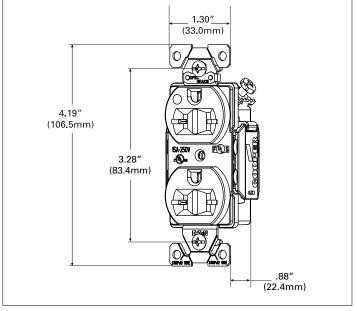


Figure 3. AH8600 Line Art with Dimensions

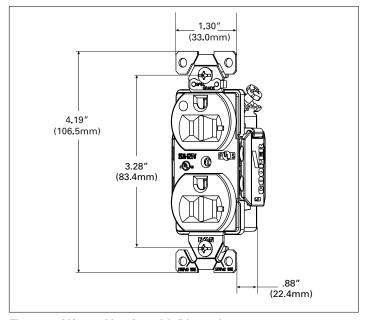


Figure 2. AH8300 Line Art with Dimensions

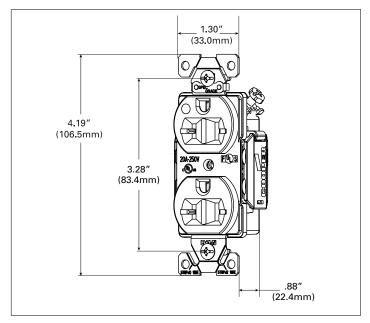


Figure 4. AH8400 Line Art with Dimensions

Project Name:	Prepared By:		
Project Number:	Date:		
Catalog Number:	Type:		

Product Dimensions

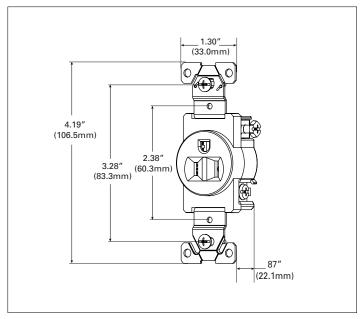


Figure 5. 8210 Line Art with Dimensions

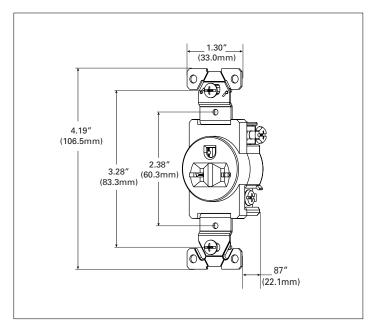


Figure 7. 8610 Line Art with Dimensions

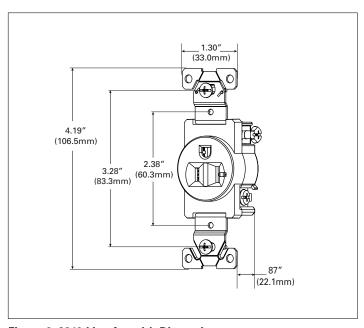


Figure 6. 8310 Line Art with Dimensions

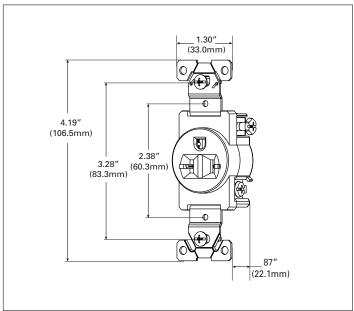


Figure 8. 8410 Line Art with Dimensions

Premium hospital grade straight blade duplex receptacles

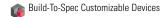
Project Name:	Prepared By:
Project Number:	Date:
Catalog Number:	Type:

Certifications & Compliances

Catalog No.	¢ (Ս) ⊍s	(4)	F ∰ S	•	€	NOM 426	> 2	(2
AH8200	•		•			•	•	•	•
AH8200LT	•		•			•	•	•	
8210		•	•	•	•	•	•	•	•
AH8300	•		•			•	•	•	•
AH8300LT	•		•			•	•	•	
8310		•	•	•	•	•	•	•	•
AH8600	•		•			•	•	•	•
8610		•	•	•	•	•		•	•
AH8400	•		•			•	•	•	•
8410		•	•	•	•	•		•	•



Parts are manufactured and designed in accordance with article 4 of the European Union's RoHS2 directive 2011/65/EU



Compliances, specifications and availability are subject to change without notice.

Electrical Sector 203 Cooper Circle Peachtree City, GA 30269 United States Eaton.com Eaton.com/arrowhart Electrical Sector Canada Operations 5925 McLaughlin Road Mississauga, Ontario, L5R 1B8 Canada EatonCanada.ca Eaton.com/arrowhart

© 2017 Eaton All Rights Reserved Printed in USA Publication No. TD620026EN June 2017 Carr. TlaInepantla -Cuautitlan Km 17.8 s/n Col. Villa Jardin esq. Cerrada 8 de Mlayo Cuautitlan, Mexico CP 54800 Mexico Eaton.mx Eaton.com/arrowhart

Electrical Sector

Mexico Operations

Eaton is a registered trademark.

All other trademarks are property of their respective owners.

