# Smart AL series dimmers

Project Name:	Prepared By:
Project Number:	Date:
Catalog Number:	Type:

AAL06



ARD

### **Description**

Single pole & 3-Way 300W Dimmable LED/CFL 600 INC, HAL, FLR, MLV, ELV 120V/AC

### **Design features**

- Preset feature allows user to return to previous light setting when turning lights ON
- Master/Accessory units for multi-location control
- Amber LED at bottom of LED display indicates ON/OFF load status
- Seven step green LED display indicates selected light level and reduces brightness when OFF (nightlight feature)
- Pressing and holding push pad for 2 seconds when dimmer is OFF brings light to full brightness without affecting preset levels
- Offers a 10 second delayed-OFF feature by pressing and holding push pad for 2 seconds when dimmer is ON
- Aesthetically pleasing soft-ON/fade-OFF that extends lamp life
- Neutral is required for installation of device
- Programmable rapid start feature ensures lamp start-up even at low dim levels
- · Adjustable low-level trim setting for optimal lamp compatability
- · Faceplate is removable to allow for color change
- Air-gap switch disconnects power from load, forcing an OFF condition
- · Adjustable high-level trim setting for additional energy savings
- Compatible with most common dimmable lighting loads (phase-cut)
- Color change kits are available with packout of 3 different colors for increased flexibility and convenience

Table 1. Smart AL Dimmers, Wire Leads

Catalog No.	Description	Compatible Lamp Types	Rat Watt	ting V/AC	Color Suffix
□ AAL06	Smart dimmer master, AL series, single pole/	Dimmable LED/CFL	300	120	C1, C2, C4, C5
	multi-location with presets and LEDs. Neutral required.	INC, HAL, FLR, MLV, ELV	600	120	C1, C2, C4, C5
□ ARD	Accessory dimmer, multi-location, with preset and LEDs. Must be used with AAL06	_	_	120	A, B, BK, C1, C2, GY, LA, V, W
☐ AMCBP	Master dimmer color change faceplate				A, B, BK, GY, LA, V, W
☐ ARCBP	Accessory dimmer color change faceplate	_	_	_	A, B, BK, GY, LA, V, W

Powering Business Worldwide

Compliances, specifications and availability are subject to change without notice.

Project Name:	Prepared By:
Project Number:	Date:
Catalog Number:	Type:

### **Applications**

The AL series smart dimmer provides smooth, full-range digital dimming for incandescent, halogen, electronic low-voltage, magnetic low-voltage, dimmable LED/CFL, and fluorescent lighting. In addition, an accessory dimmer is included in the product series for multi-location control for up to 5 locations. This line offers a combined single pole/multi-location unit for nearly all lamp loads. All AL smart dimmers are compatible with any decorator, designer-style wallplates.

Table 2. Specifications

Catalog No. AALO6, ARD, AMC-BP, ARC-BP Series	
Device Type Smart AL Dimmers	
Wiring Type	6" pre-stripped wire leads, #14 AWG
Testing & Code Compliance	cULus Listed to UL1472, file no. E47967     NOM Certified
Environmental Specifications	Flammability: Meets UL 94 requirements; V2 rated Temperature Rating: 0°C to 40°C (32°F to 104°F)
Electrical Specifications	Rating: 120V/AC 60 Hz Light Intensity Control: Full-range, continuously variable dimming Dimming Performance: Smooth and continuous Square Law Dimming curve Solid State Dimming Radio Frequency Interference: Designed to reduce interference with radio, audio and video equipment Lamp Ratings: 300W dimmable LED/CFL 600W incandescent, halogen, dimmable fluorescent, electronic low-voltage, magnetic low-voltage
Mechanical Specifications	Wiring Types: Single pole & multi-location LED Indicators: Load status indicator, light level & locator Air-gap Switch: Meets UL1472 for inclusion of visible, accessible air-gap off switch Voltage Ratings: Permanently marked on device

Table 3. Materials

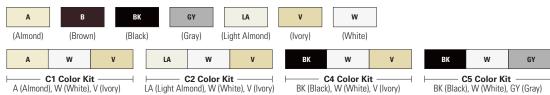
Catalog No.	AAL06, ARD, AMC-BP, ARC-BP Series	
Top Housing	Polycarbonate	
Bottom Housing	Polycarbonate	
Strap	Aluminum	
Form Factor	Decorator	
Finish	Gloss	

Table 4. De-Rating Chart - 600W Models

Lamp Type	1-Gang 2-Gang 3-Gange +		
LED/CFL	300W max.	300W max.	300W max.
INC, HAL, ELV	600W max.	550W max.	500W max.
MLV	600W max.	550W max.	500W max.
FLR	See Ballast Performance Data pages		

### **Table 5. Color Ordering Information**

For ordering devices, include Catalog no. followed by the Color suffix: A (Almond), B (Brown), BK (Black), GY (Gray), LA (Light Almond), V (Ivory), W (White), C1 (Color Change Kit: A, W, V), C2 (Color Change Kit: LA, W, V), C4 (Color Change Kit: BK, W, V), C5 (Color Change Kit: BK, W, GY)



Project Name:		Prepared By:	
	Project Number:	Date:	
	Catalog Number:	Type:	

### **Product Dimensions**

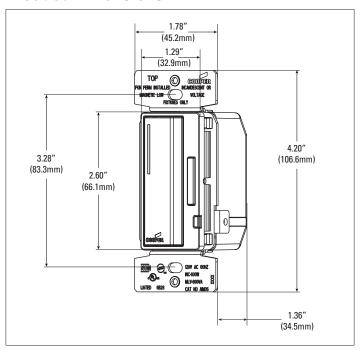


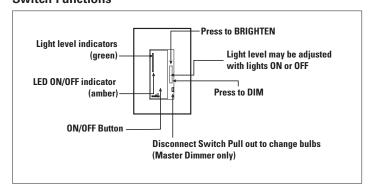
Figure 1. AAL06 Line Art with Dimensions

# 1.78" (45.2mm) 1.29" (32.9mm) 1.29" (32.9mm) 1.38" (83.3mm) 4.20" (106.6mm) 1.36" (34.5mm)

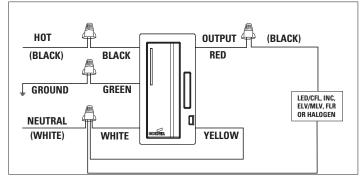
Figure 2. ARD Line Art with Dimensions

### **Wiring Diagrams**

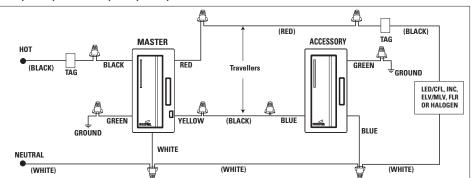
### **Switch Functions**



# Single Location Wiring Diagram INC, HAL, LED/CFL, FLR, MLV, ELV



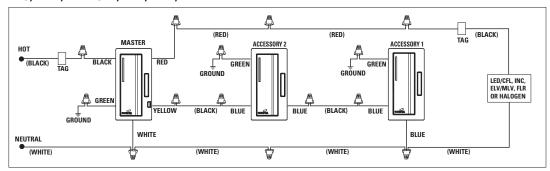
# Two Location Installation Wiring Diagram INC, HAL, LED/CFL, FLR, MLV, ELV



Project Name:		Prepared By:	
	Project Number:	Date:	
	Catalog Number:	Type:	

## **Wiring Diagrams**

Three Location Installation Wiring Diagram INC, HAL, LED/CFL, FLR, MLV, ELV



## **Certifications & Compliances**

Catalog No.	։(Մ) սո	NOM 426	
AAL06	•	•	
ARD	•	•	
AMC-BP	•	•	
ARC-BP	•	•	
ALIO DI			_

KEY: Our CULus NOM

Table 6. Listed Dimmable CFL Bulb List

Make	Catalog Number	Make	Catalog Number
Ecosmart         ES5M814DIM           ES5M10123         ES5R214DIM50K           ES5CCDF052         ES5R315DIM	ES5M10123	Neptune	24514-ADIM 32016-ADIM
	Sylvania	CF5EL/B10/C/DIM/827 CF5EL/A15/DIM/827	
Feit	BPESL15T/DM LBP13TC/DM BPESL23T/DIM ESL15R30/DM BPESL15R30/DM	CF5EL/DECO/DIM CF24EL/TWIST/827/DIM CF19EL/BR40/827/DIM CF15EL/BR30/DIM/827 CF14EL/TWIST/827/DIM CF14EL/R20/827/DIM	CF24EL/TWIST/827/DIM CF19EL/BR40/827/DIM CF15EL/BR30/DIM/827 CF14EL/TWIST/827/DIM
GE	FLE15/2/DV/R30 FLE15HT3/2/DV/ FLE26/2/DV/R40 FLE26HT3/2/DV/	TCP 40114 40123 2R2014DIM 2R3016DIM 2R4019DIM 10123 8T03CL 8T05CL 8T05CL 8T06CL 8T05F 8A08WH 8TF05F 2G2514DIM	40123 2R2014DIM
Globe	CCFL R20 CCFL VANITY CCFL A-TYPE CCFL PAR20		10123 8T03CL 8T05CL
Phillips	EL/ES Dim 20 Alto EL/A R30 DIM 16W EL/A R40 DIM 20W EL/A PAR38 DIM 20W EL/A R40 Dim 20W (150725) EL/mDT DIM 20W EL/Dt dim 32W EL/mdT Dim 15W EL/A R30 DIM 16W (150417)		8TC05F 8A08WH 8TF05F

Project Name:	Prepared By:
Project Number:	Date:
Catalog Number:	Type:

Table 7. Listed Dimmable LED Bulb List

Make	Catalog Number	Make	Catalog Number
Cooper Lighting	H455ICAT120D H455RICAT120D ML706827 ML706830 ML706835 ML706840 ML709827ICAT120D ML709830ICAT120D ML709835ICAT120D ML709840ICAT120D ML709840ICAT120D RL706830E26WBS RL706830WBS	Philips	EnduraLED 7A 2700 A19 Dimm (407956) EnduraLED 11W 2700K PAR30S Dimmable (408096) EnduraLED 11W 3000K PAR30S Dimmable (408104) EnduraLED 11W 4200K PAR30S Dimmable (408112) EnduraLED 11W 2700K PAR30L Dimmable (408120) EnduraLED 11W 3000K PAR30L Dimmable (408138) EnduraLED 11W 4200K PAR30S Dimmable (408146) EnduraLED 11W 4200K PAR30S Dimmable (410134) EnduraLED 11W 2700K PAR30L Dimmable (410142) EnduraLED 16W 2700K 120V PAR38 Dimmable (408153) EnduraLED 16W 3000K 120V PAR38 Dimmable (408161) EnduraLED 16W 4200K 120V PAR38 Dimmable (408179) EnduraLED 6W 3000K R20 Dimm (408203)
Cree BA19-080270MF-12DE26-1U100 BA21-160500MF-12DE26-1U110 BBR30-06527FLF LR6 LR6-DR650 LR6-DR1000 LE6	EnduralED 6W 3000K R20 Dimm (408203) 423400 (9290002192 on bulb) with 2+ lamps 423798 (9290002544 on bulb) 424382 (9290002268A on bulb) 425264 (9290002296A on bulb) 432195 (9290002596 on bulb) 433227 (9290002707 on bulb) 433235 (9290002709 on bulb)		
	CR6 LR4E-15 LR4E-30	Satco	S873X (PAR20) S874X, S877X (PAR30) S875X (PAR 38)
Ecosmart (Home Depot)	EC0-575L ECS19WW120 ECS20WWFL120 ECS30WWFL120 ECS38WWFL120 ECS25WW120	Solaris	LR30/10/30/750 LR30/25/30/750 LR30LN/10/30/850 LR30LN/25/30/850 LR38/10/30/1000 LR38/25/30/1000 LED15PAR30LN/DIM/830/FL40
Feit	BPAG1100DM/5K/LED BPCEBR30/DM/LED BPCEG25/LED/3	Sylvania	
	BPCEPAR38/930/LED		LED15PAR30LN/DIM/830/NFL25 LED15PAR30LN/DIM/827/NFL25
G7 Power	G7BR301527D		LED15PAR30LN/DIM/827/FL40
HitLights/Dura	HL-LED_5WWW_GU10		LED18PAR38/DIM/830/NFL25 LED18PAR38/DIM/830/FL40
Lighting Ever	200039 (not compatible with AAL06) 200055-WW-US 600026-WW-US		LED18PAR38/DIM/827/NFL25 LED18PAR38/DIM/827/FL40 LED8A/DIM/F/830
Lighting Science	DFN20NWFL120 DFN38NWFL120 DFN30NWFL120 DFN19NW120 DFN25NWFL120		LED8A/DIM/F/827 LED8G25/DIM/F/830 LED8G25/DIM/827 LED8PAR20/DIM/830/NFL25 LED8PAR20/DIM/830/FL36 LEDPAR20/DIM/827/NFL25 LEDPAR20/DIM/827/FL36
		Triangle	55961
		Utilitech	0599032 0519042 0113539 0519037
		Uber Haus	15735007 15735004 15735005

### Technical Data Effective April 2020

ļ	Project Name:	Prepared By:
	Project Number:	Date:
	Catalog Number:	Type:

### Table 8. Maximum Fluorescent Lamp Wattage

The following table lists the maximum number of Mark 10° or AmbiStar® ballasts that can be connected to a dimmer for single and multi-device installations in a wallbox.

				Max # of Ballasts per Dimmer for Multiganging		
Ballast Cast#	Lamp Type	# of Lamps	Lamp Watts	One Gang	Two Gang	Three Gange
REB-2S26	CFQ26W/G24q	1	26	20	18	16
REB-2S26	CFQ26W/G24q	2	26	10	9	8
REB-2S26	CFTR32W/GX24q	1	32	15	14	12
REB-2S26	CFTR42W/GX24q	1	42	11	10	9
REZ-1Q18	CFQ18W/G24q	1	18	26	23	21
REZ-1Q18	CFTR18W/GX24q	1	18	26	23	21
REZ-2018	CFQ18W/G24q	2	18	13	11	10
REZ-2018	CFTR18W/GX24q	2	18	13	11	10
REZ-2026	CFQ26W/G24g	2	26	9	8	8
REZ-2026	CFTR26W/GX24q	2	26	9	8	8
REZ-1T42	CFQ26W/G24q	1	26	18	16	14
REZ-1T42	CFTR26W/GX24q	1	26	18	16	14
REZ-1T42	CFTR32W/GX24q	1	32	14	13	12
REZ-1T42	CFTR42W/GX24q	1	42	11	10	9
REZ-2T42	CFTR32W/GX24g	2	32	7	6	6
REZ-2T42	CFTR42W/GX24q	2	42	5	5	4
REZ-2T42	CFTR57W/GX24q	1	57	8	7	7
REZ-2T42	CFTR70W/GX24q	1	70	7	6	5
IEZ-2S24	FT24W/2G11	2	24/27	9	8	8
IEZ-2S24	F24T5/H0	2	24	9	8	8
REZ-1TTS40	FT36W/2G11	1	36/39	14	13	12
REZ-1TTS40	FT40W/2G11/RS	1	40	14	13	12
REZ-2TTS40	FT36W/2G12	2	36/40	7	6	6
REZ-2TTS40	FT40W/2G11/RS	2	41	6	6	5
REZ-154	F54T5/H0	1	54	8	8	7
REZ-154	FC12T5/HO	1	55	9	8	7
REZ-154	FT55W/2G11	1	55	9	8	7
REZ-2S54	F54T5/H0	2	54	4	4	3
REZ-2S54	FC12T5/HO	2	55	4	4	4
REZ-2S54	FT55W/2G12	2	55	4	4	4
REZ-132	F17T8, FB016T8	1	17	23	21	19
REZ-132	F25T8, FB024T8	1	25	18	16	14
REZ-132	F32T8, FB031T8	1	32	16	14	13
REZ-2S32	F17T8, FB016T9	2	17	14	13	12
REZ-2S32	F25T8, FB024T9	2	25	10	9	8
REZ-2S32	F32T8, FB031T9	2	32	8	7	6
REZ-3S32	F17T8, FB016T10	3	17	10	9	8
REZ-3S32	F25T8, FB024T10	3	25	7	6	5
REZ-3S32	F32T8, FB031T10	3	32	5	4	4

**Lutron Tu-Wire® ballast.** The total of all line currents for the ballasts connected to the dimmer should be less than: 4-70A for one gang; 4-30A for two gang and 3-90A for three gang installations.

Electrical Sector 203 Cooper Circle Peachtree City, GA 30269 United States Eaton.com Eaton.com/wiringdevices Electrical Sector Canada Operations 5925 McLaughlin Road Mississauga, Ontario, L5R 1B8 Canada EatonCanada.ca Eaton.com/wiringdevices Electrical Sector Mexico Operations Carr. Tlalnepantla -Cuautitlan Km 17.8 s/n Col. Villa Jardin esq. Cerrada 8 de Mayo Cuautitlan, Mexico CP 54800 Mexico Eaton.mx

Eaton.com/wiringdevices



Eaton 1000 Eaton Boulevard Cleveland, OH 44122 United States Eaton.com © 2020 Eaton All Rights Reserved Printed in USA Publication No. TD610077EN (REV. 1) April 2020

Eaton is a registered trademark.

All other trademarks are property of their respective owners.