Effective January 2014

Technical Data

Industrial grade L10-30 locking devices

Project Name:	Prepared By:
Project Number:	Date:
Catalog Number:	Туре:



AHL1030P



AHL1030C



AHL1030R



AHL1030FO

Description

NEMA L10-30 30A, 125/250V/AC, 3P-3W



L10-30R L10-30P

Design features for plug & connector

- All nylon construction
- EPDM gasket seals cord hole from dust and debris
- · Back wire terminal clamps for easy secure wiring
- Individual wiring compartments with tapered channel for easy insertion of wires

ARROW/HART

- Clear cover over wiring compartments allows easy inspection of wiring terminations
- Rating printed on side of device
- · Largest-in-class grommet size allows for entire cord size range

Design features for receptacle

- Rugged glass filled nylon body
- Clearly marked rating, NEMA configuration and approval listings on receptacle face
- One piece brass contacts offer superior performance and minimum heat rise
- · Back and side wiring terminal clamps for easy, secure wiring

Design features for flanged inlet & outlet

- All nylon construction
- · Mounting holes interchangeable with competitive units
- · Back wire terminal clamps for easy, secure wiring
- Individual wiring compartments with tapered channel for easy insertion of wires

Table 1. NEMA L10-30 Industrial Grade Locking Devices

Catalog No.	Description	Amps	Volts	Color
AHL1030P	Ultra grip plug	30	125/250	Black & white
AHL1030C	Ultra grip connector	30	125/250	Black & white
AHL1030R	Single receptacle	30	125/250	Black
AHL1030FO	Flanged outlet	30	125/250	Black & white
AHL1030FI	Flanged inlet	30	125/250	Black & white



Project Name:	Prepared By:
Project Number:	Date:
Catalog Number:	Туре:

Plug & Connector

NEMA L10-30 30A, 125/250V/AC, 3P-3W

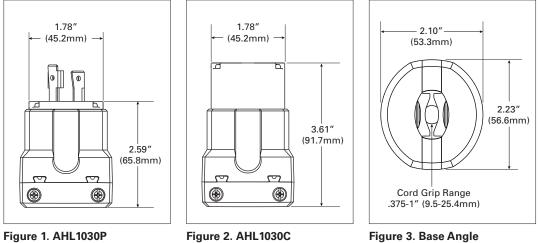
Table 2. Specifications

Catalog No.	NEMA L10-30 Plug & Connector	
NEMA Config	NEMA L10-30	
Wiring Type	Back wire	
Environmental Specifications	Flammability: Meets UL94 requirements; V2 rated Temperature Rating: -40°C to 60°C (-40°F to 140°F)	
Electrical Specifications	Dielectric Voltage: Twice the device rating + 1000V per UL498 Current Interrupting: Yes, at full-rated current Temperature Rise: Max. 30°C (86°F) after 50 cycles of overload at 150% of rated current (DC)	
Mechanical Specifications	Terminal Accommodation: #16 - #8 AWG Voltage Ratings: Permanently marked on device	

Table 3. Materials

Catalog No.	NEMA L10-30 Plug & Connector
NEMA Config	NEMA L10-30
Outer Shell	Nylon
Interior Body	Nylon
Terminal Retainer	Polycarbonate
Blades	Brass
Line Contacts	Bronze, tin plated
Terminal Clamps	Steel, tin plated
Terminal Screws	#10-32 brass, zinc plated (neutral screw)
Ground Screw	#10-32 brass
Assembly Screws	Steel, nickel plated
Gasket/Dust Shield	EPDM
Cord Clamp Screws	Steel, nickel plated
Cord Clamp	Nylon

Product Dimensions



Project Name:	Prepared By:
Project Number:	Date:
Catalog Number:	Type:

Single Receptacle

NEMA L10-30 30A, 125/250V/AC, 3P-3W

Table 4. Specifications

Catalog No.	NEMA L10-30 Single Receptacle	
NEMA Config	NEMA L10-30	
Wiring Type	Back & side wire	
Environmental Specifications	Flammability: Meets UL94 requirements; VO rated Temperature Rating: -40°C to 60°C (-40°F to 140°F)	
Electrical Specifications	Dielectric Voltage: <300V: 2000V, 301-600V: 3000V per UL498 Current Interrupting: Yes, at full-rated current Temperature Rise: Max. 30°C (86°F) after 50 cycles of overload @ 150% of rated current (DC)	
Mechanical Specifications	Terminal Accommodation: #14 - #8 AWG Voltage Ratings: Permanently marked on device	

Table 5. Materials

Catalog No.	NEMA L10-30 Single Receptacle
NEMA Config	NEMA L10-30
Face	Glass-filled nylon
Base	Glass-filled nylon
Mounting Strap	0.050" thick steel, zinc plated
Line Contacts	0.041" thick brass
Terminal Screws	#10-32 brass, nickel plated (neutral screw)
Ground Screw	#10-32 brass (green)
Terminal Clamps/Plates	0.041" thick brass
Ground Contacts	0.041" thick brass
Back Plate	0.041" thick brass, nickel plated
Mounting Screws	Steel, zinc plated

Product Dimensions

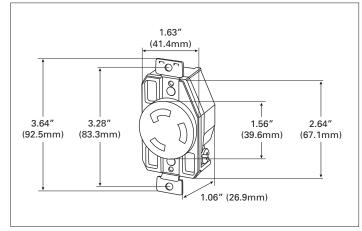


Figure 4. AHL1030R

Project Name:	Prepared By:
Project Number:	Date:
Catalog Number:	Туре:

Flanged Outlet & Inlet

NEMA L10-30 30A, 125/250V/AC, 3P-3W

Table 6. Specifications

Catalog No.	NEMA L10-30 Flanged Outlet	NEMA L10-30 Flanged Inlet
NEMA Config	NEMA L10-30	NEMA L10-30
Wiring Type	Back wire	Back wire
Environmental Specifications	Flammability: Meets UL94 requirements; V2 rated Temperature Rating: -40°C to 60°C (-40°F to 140°F)	Flammability: Meets UL94 requirements; V2 rated Temperature Rating: -40°C to 60°C (-40°F to 140°F)
Electrical Specifications	Dielectric Voltage: ≤300V: 2000V, 301-600V: 3000V per UL498 Current Interrupting: Yes, at full-rated current Temperature Rise: Max. 30°C (86°F) after 50 cycles of overload @ 150% of rated current (DC)	Dielectric Voltage: ≤300V: 2000V, 301-600V: 3000V per UL498 Current Interrupting: Yes, at full-rated current Temperature Rise: Max. 30°C (86°F) @ maximum rated current (DC)
Mechanical Specifications	Terminal Accommodation: #14 - #8 AWG Voltage Ratings: Permanently marked on device	Terminal Accommodation: #14 - #8 AWG Voltage Ratings: Permanently marked on device

Table 7. Materials

Catalog No.	NEMA L10-30 Flanged Outlet	NEMA L10-30 Flanged Inlet
NEMA Config	NEMA L10-30	NEMA L10-30
Outer Shell	Nylon	Nylon
Interior Body	Nylon	Nylon
Terminal Retainer	Polycarbonate	Polycarbonate
Blades	N/A	0.062" thick brass
Line Contacts	0.031" thick bronze	N/A
Terminal Clamps	Steel	Steel
Terminal Screws	#10-32 brass, nickel plated (neutral screw)	#10-32 brass, nickel plated (neutral screw)
Ground Screw	#10-32 brass (green)	#10-32 brass (green)
Assembly Screws	Steel, nickel plated	Steel, nickel plated
Mounting Screws	Steel, zinc plated	Steel, zinc plated

Product Dimensions

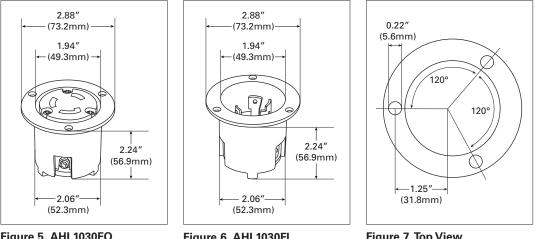
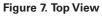


Figure 5. AHL1030FO

Figure 6. AHL1030FI



Project Name:	Prepared By:
Project Number:	Date:
Catalog Number:	Туре:

Certifications & Compliances

Catalog No.		c (UL) us	(h)	۹Ð	NÚM 426	9	
AHL1030P		•				٠	•
AHL1030C		•				•	•
AHL1030R			٠		•	•	•
AHL1030F0			•	•		•	•
AHL1030FI		•				•	•
KEY:	c (UL) us	cULus		(h)	UL	() ()	- CSA

🖉 Parts are manufactured and designed in accordance with article 4 of the European Union's RoHS2 directive 2011/65/EU

Compliances, specifications and availability are subject to change without notice.

Electrical Sector 203 Cooper Circle Peachtree City, GA 30269 United States Eaton.com Arrowhart.com Electrical Sector Canada Operations 5925 McLaughlin Road Mississauga, Ontario, L5R 1B8 Canada EatonCanada.ca Arrowhart.com Electrical Sector Mexico Operations Carr. Tlalnepantla -Cuautitlan Km 17.8 s/n Col. Villa Jardin esq. Cerrada 8 de Mayo Cuautitlan, Mexico CP 54800 Mexico Eaton.mx Arrowhart.com

Eaton

1000 Eaton Boulevard Cleveland, OH 44122 United States Eaton.com

© 2014 Eaton All Rights Reserved Printed in USA Publication No. 125-0109-13 January 2014

Eaton is a registered trademark.

All other trademarks are property of their respective owners.

