

Industrial grade L14-20 locking devices

	Project Name:	Prepared By:
Ī	Project Number:	Date:
	Catalog Number:	Type:



AHL1420P



AHL1420C



AHL1420R



AHL1420FO

Description

NEMA L14-20 20A, 125/250V/AC, 3P-4W





L14-20R

Design features for plugs & connectors

- All nylon construction
- EPDM gasket seals cord hole from dust and debris
- · Back wire terminal clamps for easy secure wiring
- Individual wiring compartments with tapered channel for easy insertion of wires
- Clear cover over wiring compartments allows easy inspection of wiring terminations
- Rating printed on side of device
- · Largest-in-class grommet size allows for entire cord size range

Design features for receptacles

- · Rugged glass filled nylon body
- Clearly marked rating, NEMA configuration and approval listings on receptacle face
- One piece brass contacts offer superior performance and minimal heat rise
- Back and side wiring terminal clamps for easy, secure wiring

Design features for flanged inlets & outlets

- All nylon construction
- Mounting holes interchangeable with competitive units
- · Back wire terminal clamps for easy, secure wiring
- Individual wiring compartments with tapered channel for easy insertion of wires

Table 1. NEMA L14-20 Industrial Grade Locking Devices

Description	Amps	Volts	Color
Ultra grip plug	20	125/250	Black & white
Ultra grip plug	20	125/250	Black
Ultra grip connector	20	125/250	Black & white
Ultra grip connector	20	125/250	Black
Single receptacle	20	125/250	Black
Single receptacle, isolated ground	20	125/250	Orange
Flanged outlet	20	125/250	Black & white
Flanged inlet	20	125/250	Black & white
	Ultra grip plug Ultra grip plug Ultra grip connector Ultra grip connector Single receptacle Single receptacle, isolated ground Flanged outlet	Ultra grip plug 20 Ultra grip plug 20 Ultra grip connector 20 Ultra grip connector 20 Single receptacle 20 Single receptacle, isolated ground 20 Flanged outlet 20	Ultra grip plug 20 125/250 Ultra grip plug 20 125/250 Ultra grip connector 20 125/250 Ultra grip connector 20 125/250 Single receptacle 20 125/250 Single receptacle, isolated ground 20 125/250 Flanged outlet 20 125/250



Project Name:	Prepared By:
Project Number:	Date:
Catalog Number:	Type:

Plugs & Connectors

NEMA L14-20 20A, 125/250V/AC, 3P-4W

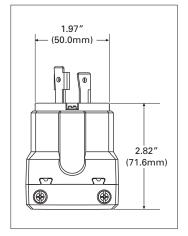
Table 2. Specifications

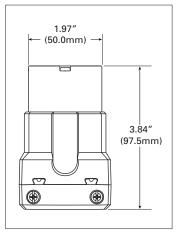
Catalog No.	NEMA L14-20 Plugs & Connectors
NEMA Config	NEMA L14-20
Wiring Type	Back wire
Environmental Specifications	Flammability: Meets UL94 requirements; V2 rated Temperature Rating: -40°C to 60°C (-40°F to 140°F)
Electrical Specifications	Dielectric Voltage: Twice the device rating + 1000V per UL498 Current Interrupting: Yes, at full-rated current Temperature Rise: Max. 30°C (86°F) after 50 cycles of overload at 150% of rated current (DC)
Mechanical Specifications	Terminal Accommodation: #14 - #8 AWG Voltage Ratings: Permanently marked on device

Table 3. Materials

Catalog No.	NEMA L14-20 Plugs & Connectors
NEMA Config	NEMA L14-20
Outer Shell	Nylon
Interior Body	Nylon
Terminal Retainer	Polycarbonate
Blades	Brass
Line Contacts	Bronze, tin plated
Terminal Clamps	Steel, tin plated
Terminal Screws	#10-32 brass, zinc plated (neutral screw)
Ground Screw	#10-32 brass
Assembly Screws	Steel, nickel plated
Gasket/Dust Shield	EPDM
Cord Clamp Screws	Steel, nickel plated
Cord Clamp	Nylon

Product Dimensions





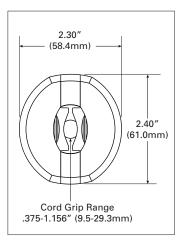


Figure 1. AHL1420P

Figure 2. AHL1420C

Figure 3. Base Angle

Project Name:	Prepared By:
Project Number:	Date:
Catalog Number:	Type:

Single Receptacles

NEMA L14-20 20A, 125/250V/AC, 3P-4W

Table 4. Specifications

Catalog No.	NEMA L14-20 Single Receptacles	NEMA L14-20 Isolated Ground Single Receptacles
NEMA Config	NEMA L14-20	NEMA L14-20
Wiring Type	Back & side wire	Back & side wire
Environmental Specifications	Flammability: Meets UL94 requirements; V0 rated Temperature Rating: -40°C to 60°C (-40°F to 140°F)	Flammability: Meets UL94 requirements; V0 rated Temperature Rating: -40°C to 60°C (-40°F to 140°F)
Electrical Specifications	Dielectric Voltage: ≤300V; 2000V, 301-600V: 3000V per UL498 Current Interrupting: Yes, at full-rated current Temperature Rise: Max. 30°C (86°F) after 250 cycles of overload @ 200% of rated current (DC)	Dielectric Voltage: ≤300V: 2000V, 301-600V: 3000V per UL498 Current Interrupting: Yes, at full-rated current Temperature Rise: Max. 30°C (86°F) after 50 cycles of overload @ 150% of rated current (DC)
Mechanical Specifications	Terminal Accommodation: #14 - #8 AWG Voltage Ratings: Permanently marked on device	Terminal Accommodation: #14 - #8 AWG Voltage Ratings: Permanently marked on device

Table 5. Materials

Catalog No.	NEMA L14-20 Single Receptacles	NEMA L14-20 Isolated Ground Single Receptacles
NEMA Config	NEMA L14-20	NEMA L14-20
Face	Glass-filled nylon	Glass-filled nylon
Base	Glass-filled nylon	Glass-filled nylon
Mounting Strap	.050" thick steel, zinc plated	.050" thick steel, zinc plated
Line Contacts	0.041" thick brass	0.041" thick brass
Terminal Screws	#10-32 brass, nickel plated (neutral screw)	#10-32 brass, nickel plated (neutral screw)
Ground Screw	#10-32 brass (green)	#10-32 brass (green)
Terminal Clamps/Plates	.041" thick brass	.041" thick brass
Ground Contacts	.041" thick brass	.041" thick brass
Back Plate	.041" thick brass, nickel plated	.041" thick brass, nickel plated
Mounting Screws	Steel, zinc plated	Steel, zinc plated

Product Dimensions

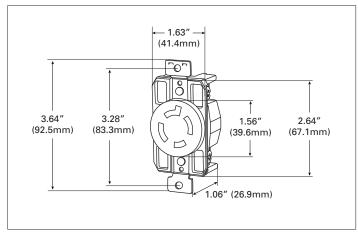


Figure 4. AHL1420R

Project Name:	Prepared By:
Project Number:	Date:
Catalog Number:	Type:

Flanged Outlet & Inlet

NEMA L14-20 20A, 125/250V/AC, 3P-4W

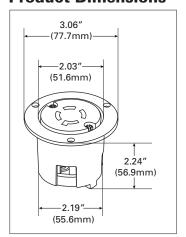
Table 6. Specifications

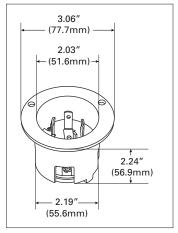
Catalog No.	NEMA L14-20 Flanged Outlets	NEMA L14-20 Flanged Inlets
NEMA Config	NEMA L14-20	NEMA L14-20
Wiring Type	Back wire	Back wire
Environmental Specifications	Flammability: Meets UL94 requirements; V2 rated Temperature Rating: -40°C to 60°C (-40°F to 140°F)	Flammability: Meets UL94 requirements; V2 rated Temperature Rating: -40°C to 60°C (-40°F to 140°F)
Electrical Specifications	Dielectric Voltage: ≤300V: 2000V, 301-600V: 3000V per UL498 Current Interrupting: Yes, at full-rated current Temperature Rise: Max. 30°C (86°F) after 50 cycles of overload @ 150% of rated current (DC)	Dielectric Voltage: ≤300V: 2000V, 301-600V: 3000V per UL498 Current Interrupting: Yes, at full-rated current Temperature Rise: Max. 30°C (86°F) @ maximum rated current (DC)
Mechanical Specifications	Terminal Accommodation: #14 - #8 AWG Voltage Ratings: Permanently marked on device	Terminal Accommodation: #14 - #8 AWG Voltage Ratings: Permanently marked on device

Table 7. Materials

Catalog No.	NEMA L14-20 Flanged Outlets	NEMA L14-20 Flanged Inlets
NEMA Config	NEMA L14-20	NEMA L14-20
Outer Shell	Nylon	Nylon
Interior Body	Nylon	Nylon
Terminal Retainer	Polycarbonate	Polycarbonate
Blades	N/A	.062" thick brass
Line Contacts	.031" thick bronze, tin plated	N/A
Terminal Clamps	Steel, tin plated	Steel, tin plated
Terminal Screws	#10-32 brass, nickel plated (neutral screw)	#10-32 brass, nickel plated (neutral screw)
Ground Screw	#10-32 brass (green)	#10-32 brass (green)
Assembly Screws	Steel, nickel plated	Steel, nickel plated
Mounting Screws	Steel, zinc plated	Steel, zinc plated

Product Dimensions





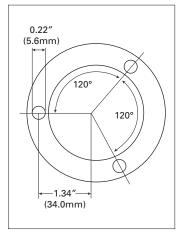


Figure 5. AHL1420FO

Figure 6. AHL1420FI

Figure 7. Top View

Industrial grade L14-20 locking devices

Project Name:	Prepared By:
Project Number:	Date:
Catalog Number:	Type:

Certifications & Compliances

Catalog No.	c UL us	(h)	(∰-	F (N) S	4	(
AHL1420P	•				•	•
AHL1420PBK	•					•
AHL1420C	•				•	•
AHL1420CBK	•					•
AHL1420R		•	•	•	•	•
AHIGL1420R		•	•		•	•
AHL1420F0BK		•	•			•
AHL1420F0		•	•		•	•
AHL1420FIBK	•				•	•
AHL1420FI	•				•	•
KEY: ·•	us cULus		(l)	UL	⊕	CSA

Parts are manufactured and designed in accordance with article 4 of the European Union's RoHS2 directive 2011/65/EU

F∰s Fed Spec

Compliances, specifications and availability are subject to change without notice.

Electrical Sector 203 Cooper Circle Peachtree City, GA 30269 United States Eaton.com Arrowhart.com Electrical Sector Canada Operations 5925 McLaughlin Road Mississauga, Ontario, L5R 1B8 Canada EatonCanada.ca Arrowhart.com

ROHS

NAFTA

Electrical Sector Mexico Operations Carr. Tilalnepantla -Cuautitlan Km 17.8 s/n Col. Villa Jardin esq. Cerrada 8 de Mayo Cuautitlan, Mexico CP 54800 Mexico Eaton.mx Arrowhart.com



1000 Eaton Boulevard Cleveland, OH 44122 United States Eaton.com

© 2014 Eaton All Rights Reserved Printed in USA Publication No. 125-0090-13 February 2014

Eaton is a registered trademark.

All other trademarks are property of their respective owners.

