Arrow Hart industrial grade L18-20 locking devices

Project Name:	Prepared By:
Project Number:	Date:
Catalog Number:	Type:



AHL1820P



AHL1820C



AHL1820R



AHL1820FO

Description

4-Pole, 4-Wire 20A, 3ØY/120/208V/AC NEMA L18-20





Design features for plug & connector

- All nylon construction
- EPDM gasket seals cord hole from dust and debris
- Back wire terminal clamps for easy secure wiring
- Individual wiring compartments with tapered channel for easy insertion of wires
- Clear cover over wiring compartments allows easy inspection of wiring terminations
- Rating printed on side of device
- Largest-in-class grommet size allows for entire cord size range

Design features for receptacle

- Rugged glass filled nylon body
- Clearly marked rating, NEMA configuration and approval listings on receptacle face
- One piece brass contacts offer superior performance and minimum heat rise
- · Back and side wiring terminal clamps for easy, secure wiring

Design features for flanged inlet & outlet

- All nylon construction
- Mounting holes interchangeable with competitive units
- Back wire terminal clamps for easy, secure wiring
- Individual wiring compartments with tapered channel for easy insertion of wires

Table 1. NEMA L18-20 Industrial Grade Locking Devices

Catalog No.	Description	Amps	Volts	Color
☐ AHL1820P	Ultra grip plug, 3-phase	20	120/208	Black & white
☐ AHL1820C	Ultra grip connector, 3-phase	20	120/208	Black & white
☐ AHL1820R	Single receptacle, 3-phase	20	120/208	Black
☐ AHL1820F0	Flanged outlet, 3-phase	20	120/208	Black & white
☐ AHL1820FI	Flanged inlet, 3-phase	20	120/208	Black & white



Project Name:	Prepared By:
Project Number:	Date:
Catalog Number:	Type:

Plug & Connector

4-Pole, 4-Wire 20A, 3ØY/120/208V/AC NEMA L18-20

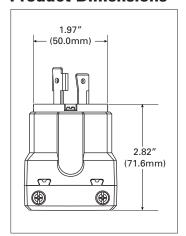
Table 2. Specifications

Catalog No.	NEMA L18-20 Plug & Connector
NEMA Config NEMA L18-20	
Wiring Type	Back wire
Environmental Specifications Flammability: Meets UL94 requirements; V2 rated Temperature Rating: -40°C to 60°C (-40°F to 140°F)	
Electrical Specifications	Dielectric Voltage: Twice the device rating + 1000V per UL498 Current Interrupting: Yes, at full-rated current Temperature Rise: Max. 30°C (86°F) after 50 cycles of overload at 150% of rated current (DC)
Mechanical Specifications	Terminal Accommodation: #16 - #8 AWG Voltage Ratings: Permanently marked on device

Table 3. Materials

Catalog No.	NEMA L18-20 Plug & Connector
NEMA Config	NEMA L18-20
Outer Shell	Nylon
Interior Body	Nylon
Terminal Retainer	Polycarbonate
Blades	Brass
Line Contacts	Bronze, tin plated
Terminal Clamps	Steel, tin plated
Terminal Screws	#10-32 brass, zinc plated (neutral screw)
Ground Screw	#10-32 brass
Assembly Screws	Steel, nickel plated
Gasket/Dust Shield	EPDM
Cord Clamp Screws	Steel, nickel plated
Cord Clamp	Nylon

Product Dimensions



1.97"
← (50.0mm) →

3.84"
(97.5mm)

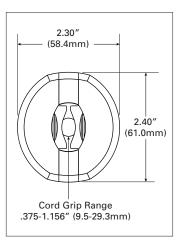


Figure 1. AHL1820P

Figure 2. AHL1820C

Figure 3. Base Angle

Arrow Hart industrial grade L18-20 locking devices

Pr	oject Name:	Prepared By:
Pr	oject Number:	Date:
Ca	atalog Number:	Type:

Single Receptacle

4-Pole, 4-Wire 20A, 3ØY/120/208V/AC NEMA L18-20

Table 4. Specifications

NEMA L18-20 Single Receptacle
NEMA L18-20
Back & side wire
Flammability: Meets UL94 requirements; V0 rated Temperature Rating: -40°C to 60°C (-40°F to 140°F)
Dielectric Voltage: ≤300V: 2000V, 301-600V: 3000V per UL498 Current Interrupting: Yes, at full-rated current Temperature Rise: Max. 30°C (86°F) after 250 cycles of overload @ 200% of rated current (DC)
Terminal Accommodation: #14 - #8 AWG Voltage Ratings: Permanently marked on device

Table 5. Materials

Catalog No.	NEMA L18-20 Single Receptacle
NEMA Config	NEMA L18-20
Face	Glass-filled nylon
Base	Glass-filled nylon
Mounting Strap	0.050" thick steel, zinc plated
Line Contacts	0.041" thick brass
Terminal Screws	#10-32 brass, nickel plated (neutral screw)
Ground Screw	#10-32 brass (green)
Terminal Clamps/Plates	0.041" thick brass
Ground Contacts	0.041" thick brass
Back Plate	0.041" thick brass, nickel plated
Mounting Screws	Steel, zinc plated

Product Dimensions

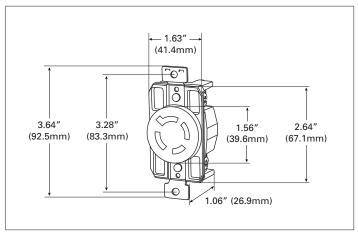


Figure 4. AHL1820R

Project Name:	Prepared By:
Project Number:	Date:
Catalog Number:	Туре:

Flanged Outlet & Inlet

4-Pole, 4-Wire 20A, 3ØY/120/208V/AC NEMA L18-20

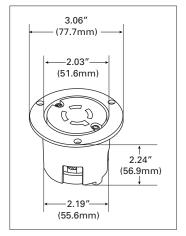
Table 6. Specifications

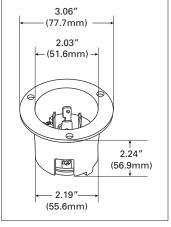
Catalog No.	NEMA L18-20 Flanged Outlet	NEMA L18-20 Flanged Inlet
NEMA Config	NEMA L18-20	NEMA L18-20
Wiring Type	Back wire	Back wire
Environmental Specifications	Flammability: Meets UL94 requirements; V2 rated Temperature Rating: -40°C to 60°C (-40°F to 140°F)	Flammability: Meets UL94 requirements; V2 rated Temperature Rating: -40°C to 60°C (-40°F to 140°F)
Electrical Specifications	Dielectric Voltage: ≤300V: 2000V, 301-600V: 3000V per UL498 Current Interrupting: Yes, at full-rated current Temperature Rise: Max. 30°C (86°F) after 50 cycles of overload @ 150% of rated current (DC)	Dielectric Voltage: <300V: 2000V, 301-600V: 3000V per UL498 Current Interrupting: Yes, at full-rated current Temperature Rise: Max. 30°C (86°F) after 50 cycles of overload @ 150% of rated current (DC)
Mechanical Specifications	Terminal Accommodation: #14 - #8 AWG Voltage Ratings: Permanently marked on device	Terminal Accommodation: #14 - #8 AWG Voltage Ratings: Permanently marked on device

Table 7. Materials

Catalog No.	NEMA L18-20 Flanged Outlet	NEMA L18-20 Flanged Inlet	
NEMA Config	NEMA L18-20	NEMA L18-20	
Outer Shell	Nylon	Nylon	
Interior Body	Nylon	Nylon	
Terminal Retainer	Polycarbonate	Polycarbonate	
Blades	N/A	0.062" thick brass	
Line Contacts	0.031" thick bronze	N/A	
Terminal Clamps	Steel	Steel	
Terminal Screws	#10-32 brass, nickel plated (neutral screw)	#10-32 brass, nickel plated (neutral screw)	
Ground Screw	#10-32 brass (green)	#10-32 brass (green)	
Assembly Screws	Steel, nickel plated	Steel, nickel plated	
Mounting Screws	Steel, zinc plated	Steel, zinc plated	

Product Dimensions





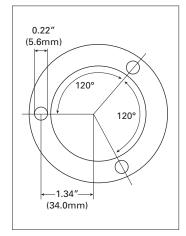


Figure 5. AHL1820FO

Figure 6. AHL1820FI

Figure 7. Top View

Arrow Hart industrial grade L18-20 locking devices

Project Name:	Prepared By:
Project Number:	Date:
Catalog Number:	Type:

Certifications & Compliances

c(UL) us	(ll)	F (l) S	NOM 426	_	£
•			•	•	•
•			•	•	•
	•	•	•	•	•
	•				•
•			•		•
			<u> </u>		₹ 91 0

Compliances, specifications and availability are subject to change without notice.

Electrical Sector 203 Cooper Circle Peachtree City, GA 30269 United States Eaton.com Arrowhart.com Electrical Sector Canada Operations 5925 McLaughlin Road Mississauga, Ontario, L5R 1B8 Canada EatonCanada.ca Arrowhart.com Electrical Sector
Mexico Operations
Carr. TilaInepantla Cuautitlan Km 17.8 s/n
Col. Villa Jardin esq.
Cerrada 8 de Mayo
Cuautitlan, Mexico CP 54800
Mexico
Eaton.mx
Arrowhart.com



1000 Eaton Boulevard Cleveland, OH 44122 United States Eaton.com

© 2020 Eaton All Rights Reserved Printed in USA Publication No. TD630063EN March 2020

Eaton is a registered trademark.

All other trademarks are property of their respective owners.

