BUSSMANN SERIES

ATC

Blade fuses





Product description:

A range of UL® Recognized fast-acting ATC blade fuses for automotive and low-voltage control circuits.

Featuring the same form, fit, and electrical and performance characteristics, ATC fuses are available in a variety of housing materials specific to orderable catalog numbers to meet application needs.

Features and benefits:

- Industry standard color coding for quick identification of amp rating
- Tin-plated zinc terminals for corrosion resistance and enhanced conductivity
- UL Recognized for use in low voltage control circuits
- Wide -40°C to +100°C operating temperature range meets the needs of extreme environments
- · Lead free, halogen free and RoHS complaint
- Test points on specific part/package numbers may speed up circuit troubleshooting



Technical Data 2009

Effective December 2015

Catalog symbol: ATC

Applications:

· Automotive and low-voltage control circuits.

Ratings:

- Volts
 - · 32V
- · Amps
 - · 1-40A
- · Interrupting rating
 - 1kA

Agency information:

- · UL Recognized File E56412, Guide JFHR2, UL 248-1 (1-40A).
- · ISO 8820-3 / SAE J1284 / JASO 612 (1-40A).
- SAE J1171 (Ignition protection) see catalog number tables for specific orderable product.
- · RoHS compliant

Materials:

- · Terminals
 - · Tin-plated zinc
- · Element
 - · Tin-plated zinc
- Housing (see catalog number tables for specific housing materials)
- · Housing flammability rating
 - · UL 94

Environmental:

- Operating temperature range -40°C to 100°C, 95% RH non-condensing.
- Storage temperature range -5°C to 35°C or lower, 85% RH non-condensing.

Basic part numbers*

Part number (amp)	Color code	Part number (amp)	Color code
ATC-1	Black	ATC-15	Blue
ATC-2	Gray	ATC-20	Yellow
ATC-3	Violet	ATC-25	Clear
ATC-4	Pink	ATC-30	Green
ATC-5	Tan	ATC-35	Blue/Green
ATC-71/2	Brown	ATC-40	Orange
ATC-10	Red		

^{*} See catalog number tables on page four for specific construction, housing material and package availability.

Electrical characteristics @23°C* for all available catalog numbers

	Operating time (sec)		
% of fuse amp rating	Min		Max
110		100 Hrs	_
135		0.75	120 (240**)
160		0.25	50
200		0.15	5
350		0.04	0.5
600		0.02	0.1

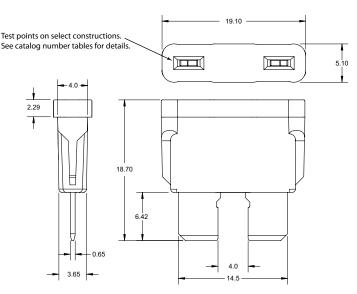
^{*} Fuse derating with change in ambient temperature = -0.15% / 1°C

Recommended fuse panels, holders and fuseclips

Part no.	Description	Max amps	Lead wire length/size
1560020	ATC Fuse panel in 4- to 20-poles	20A	_
ННС	Yellow, water resistant in-line fuse holder	20A	2x4"/#16
HHD	Black, heavy-duty in-line fuse holder	30A	2x4"/#12
HHF	Black, in-line fuse holder w/ cover	20A	2x4"/#14
HHG	Black, heavy-duty in-line fuse holder w/cover	30A	2x4"/#12
HHR	Heavy-duty, water resistant in- line fuse holder	30A	2x5"/#12
BP/HHS-RP	Self-stripping in-line fuse holder	20A	#18 to #14
BP/HHA-RP	Add-A-Fuse	10A	N/A
ATC-FHID	Illuminating in-line fuse holder	20A	2x6"/#16
1A5600*	PCB Fuseclip	20A	_
1A5780*	PCB Fuseclip	15A	_

^{*} See Data Sheet No. 2131 for details.

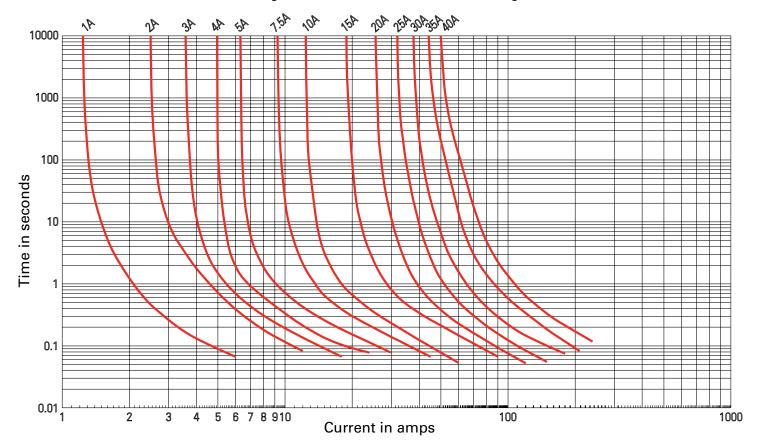
Dimensions - mm



 $Dimensions \ shown \ are \ basic for \ all \ ampacities, constructions \ and \ housing \ materials.$

^{** 135%} Operating time of less than 4 amps.

$\label{lem:time-current} \textbf{Time-current characteristic curves} - \textbf{average melt-for all fuse constructions/housing materials}$



ATC fuse construction and housing material availability by catalog number

Table 1. ATC fuse catalog number availability for open body housing without test points*

Reload	Bulk packs	Blister packs	Assortments/kits/trays	Housing material
ATC-5RLD	BK/ATC-5	BP/ATC-5-RP	BP/ATC-A5-RP (fuse assortment)	Nylon
ATC-71/2RLD	BK/ATC-7½	BP/ATC-71/2-RP	BP/ATC-AH8-RPP (fuse emergency kit)	Nylon
ATC-10RLD	BK/ATC-10	BP/ATC-10-RP	BP/ATC-AL8-RP (low amp assortment)	Nylon
ATC-15RLD	BK/ATC-15	BP/ATC-15-RP	DIA-1 (diagnostic kit)	Nylon
ATC-20RLD	BK/ATC-20	BP/ATC-20-RP	NO.44 (fuse emergancy kit)	Nylon
ATC-25RLD	BK/ATC-25	BP/ATC-25-RP	NO.80 (bulk assortment)	Nylon
ATC-30RLD	BK/ATC-30	BP/ATC-30-RP	NO.95BK (ATC/ATM bulk assortment)	Nylon
_	_	_	NO.53 (ATC/MAX fuse emergency kit)	Nylon
			NO.160BK (bulk assortment)	Nylon
			NO.225 (tilt bin assortment)	Nylon

^{*} For specific quantities and amp ratings, see consumer aftermarket product catalog No. 5084.

Table 2. ATC fuse catalog number availability for closed body housing with test points and SAE J1171 ignition protected

Reload	Bulk packs*	Blister packs	5-in tins**	Value packs	Assortments	Housing material
_	BK/ATC-1	BP/ATC-1-RP	ATC-1	_	_	Polycarbonate
_	BK/ATC-2	BP/ATC-2-RP	ATC-2	_	_	Polycarbonate
ATC-3RLD	BK/ATC-3	BP/ATC-3-RP	ATC-3	_	-	Polycarbonate
ATC-4RLD	BK/ATC-4	BP/ATC-4-RP	ATC-4	_		Polycarbonate
_	BK/ATC-5M	_	ATC-5	VP/ATC-5-RP	-	Polycarbonate
_	BK/ATC-71/2M	_	ATC-71/2	VP/ATC-7-1/2-RP		Polycarbonate
_	BK/ATC-10M	_	ATC-10	VP/ATC-10-RP	-	Polycarbonate
_	BK/ATC-15M	_	ATC-15	VP/ATC-15-RP	-	Polycarbonate
_	BK-ATC-20M	_	ATC-20	VP/ATC-20-RP	_	Polycarbonate
_	BK-ATC-25M	_	ATC-25	VP/ATC-25-RP	-	Polycarbonate
_	BK-ATC-30M	_	ATC-30	VP/ATC-30-RP		Polycarbonate
_	BK-ATC-35	_	ATC-35	_	_	Polysulfone
_	BK-ATC-40	BP/ATC-40-RP	ATC-40	_		Polyethersulfone
_	_	_	_	_	CDY10TRY-ATC (fuse tray)***	_
_	_	_	_	_	NO.290 [†]	_

^{* 2000} fuses per pack.

(10 each) - ATC 10, 15, 20, 25, 30, 35 and 40A.

The only controlled copy of this data sheet is the electronic read-only version located on the Eaton network drive. All other copies of this document are by definition uncontrolled. This bulletin is intended to clearly present comprehensive product data and provide technical information that will help the end user with design applications. Eaton reserves the right, without notice, to change design or construction of any products and to discontinue or limit distribution of any products. Eaton also reserves the right to change or update, without notice, any technical information contained in this bulletin. Once a product has been selected, it should be tested by the user in all possible applications.

Eaton

1000 Eaton Boulevard Cleveland, OH 44122 United States Eaton.com

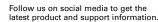
Bussmann Division 114 Old State Road Ellisville, MO 63021 United States Eaton.com/bussmannseries

© 2015 Eaton All Rights Reserved Printed in USA Publication No. 2009 - BU-SB13997 December 2015

Eaton and Bussmann are valuable trademarks of Eaton in the US and other countries. You are not permitted to use the Eaton trademarks without prior written consent of Eaton.

UL is a registered trademark of the Underwriters Laboratories, Inc.

For Eaton's Bussmann series product information, call 1-855-287-7626 or visit: Eaton.com/bussmannseries













^{** 5} fuses per tin.

Contains (5 each) - ATC 3, 4, 5, and 7-1/2.

[†] Contains one 5-in tin each of ATC 3, 4, 5, 7 1/2, 10, 15, 20, 25, 30, 35 and 40A.