

Catalog Number Notes Type

Hit the Tab key or mouse over the page to see all interactive elements

Introduction

The D-Series floodlights feature a site-wide offering to meet specifier's every floodlighting need in application. The D-Series flood offers three sizes delivering 3,000 to 27,000 lumens. Available with seven precision optics, three mountings and three color temperatures, D-Series floodlights offer vast design capabilities while delivering significant energy savings and long life.

The DSXF1 delivers 3,000 to 5,500 lumens, meeting a large breadth of illumination requirements for design and renovation when replacing 70W to 150W HID floodlights. All configurations are assembled in the USA allowing for quick delivery.

EXAMPLE: DSXF1 LED P1 40K MSP MVOLT THK DDBXD

DSXF1 LED					
Series	Performance Package	Color Temperature	Distribution	Voltage	Mounting
DSXF1 LED	P1	30K 3000K	WFL Wide flood (6X6)	MVOLT ¹	Shipped included
	P2	40K 4000K	FL Flood (5X5)	347	THK Knuckle with 1/2" NPT threaded pipe
		50K 5000K	MFL Medium flood (4X4)		IS Integral slipfitter (fits 2-3/8" O.D. tenon)
			WFR Wide flood rectangular (6X5)		YKC62 Yoke with 2ft 16-3 SO cord
			HMF Horizontal medium flood (6X4)		
			MSP Medium spot (4X4)		
			NSP Narrow spot (3X3)		

Options				Finish (rec	uired)
Shipped ir	nstalled	Shipp	ed separately ³	DDBXD	Dark bronze
PE	Photocontrol, button style ²	UBV	Upper/bottom visor (universal)	DBLXD	Black
DMG	0-10v dimming wires pulled outside fixture (for use with an external control, ordered separately)	FV	Full visor	DNAXD	Natural aluminum
SPD10KV	Separate surge protection	VG	Vandal guard	DWHXD	White
			-		

Accessories ³ Ordered and shipped separately.							
DSXF1/2TS DDBXD U	Slipfitter for 1-1/4" to 2-3/8" OD tenons; 1/2" THK required (specify finish)						
FTS CG6 DDBXD U	Slipfitter for 2-3/8" to 2-7/8" OD tenons; YKC62 required (specify finish)						
FRWB DDBXD U	Radius wall bracket, 2-3/8" OD tenon (specify finish)						
FSPB DDBXD U	Steel square pole bracket, 2–3/8" OD tenon (specify finish)						
DSXF1UBV DDBXD U	Upper/bottom visor accessory (specify finish)						
DSXF1FV DDBXD U	Full visor accessory (specify finish)						
DSXF1VG U	Vandal guard accessory						
	re mounting options, visit our lighting Accessories pages.						

Ordering Information

NOTES

 MVOLT driver operates on line voltage from 120-277V.

- Requires MVOLT or 347V (not available in 480V).
- 3. Also available as accessories; see Accessories

information at left.



Mountings



IS – Adjustable Slipfitter (Fits 2-3/8" O.D. tenon)



YKC62 - Yoke with 16-3 S0 cord, 2ft



THK - Threaded Knuckle with 1/2" NPT threaded pipe

External Shields



UBV Visor Top Mounted



UBV Visor Bottom Mounted



FV - Full Visor

Accessories



VG - Vandal Guard



DSXF1/2TS - THK Slipfitter Accessory



Lumen Output

Lumen values are from photometric tests performed in accordance with IESNA LM-79-08. Data is considered to be representative of the configurations shown within applicable tolerances. Actual performance may differ as a result of end-user environment and application. Actual wattage may differ by +/- 8% when operating between 120-480V +/- 10%. Contact factory for performance data on any configurations not shown here.

Performance Package			Field Angle		Beam Angle		30K (3000K, 70 CRI)			40K (4000K, 70 CRI)			50K (5000K, 70 CRI)		
	e Watts	Туре	°H	°۷	°H	°۷	Lumens	LPW	Max Cd	Lumens	LPW	Max Cd	Lumens	LPW	Max Cd
		NSP	37	38	18	19	2,601	124	16,316	2,876	137	18,039	2,876	137	18,039
		MSP	51	51	27	28	2,578	123	9,908	2,850	136	10,954	2,850	136	10,954
		MFL	60	60	46	45	2,435	116	4,027	2,692	128	4,452	2,692	128	4,452
P1	21W	FL	84	91	59	72	2,682	128	2,255	2,965	141	2,494	2,965	141	2,494
		WFL	109	101	86	85	2,766	132	1,494	3,058	146	1,652	3,058	146	1,652
		WFR	103	92	80	71	2,794	133	1,809	3,089	147	2,000	3,089	147	2,000
		HMF	124	63	100	48	2,329	111	2,001	2,575	123	2,212	2,575	123	2,212
		NSP	37	38	18	19	4,741	113	29,740	5,242	125	32,881	5,242	125	32,881
		MSP	51	51	27	28	4,699	112	18,060	5,195	124	19,967	5,195	124	19,967
		MFL	60	50	46	45	4,439	106	7,340	4,908	117	8,115	4,908	117	8,115
P2	42W	FL	84	91	59	72	4,889	116	4,111	5,406	129	4,545	5,405	129	4,545
		WFL	109	101	86	85	4,753	113	2,568	5,573	133	3,011	5,573	133	3,011
		WFR	103	92	80	71	5,094	121	3,297	5,631	134	3,645	5,632	134	3,645
		HMF	124	63	100	48	4,245	101	3,647	4,693	112	4,032	4,693	112	4,032

Projected LED Lumen Maintenance

Data references the extrapolated performance projections for

the DSXF1EE P2 platform noted in a 25C ambient, based on 10,000 hours of LED testing (tested per IESNA LM-80-08 and projected per IESNA TM-21-11).

To calculate LLF, use the lumen maintenance factor that corresponds to the desired number of operating hours below. For other lumen maintenance values, contact factory.

60,000 hrs

Lumen Ambient Temperature (LAT) Multipliers

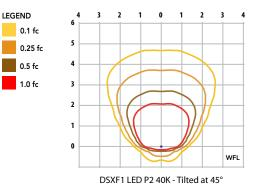
Use these factors to determine relative lumen output for average ambient temperatures from 0-40 $^\circ C$ (32-104 $^\circ F).$

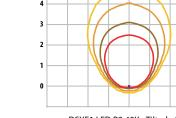
	Ambient
0°C	32°F
10°C	50°F
20°C	68°F
25°C	77°F
30°C	86°F
40°C	104°F

Electrical Load

		Current (A)							
Light Engines	System Watts	120	208	240	277	347	480		
P1	21W	0.18	0.1	0.09	0.08	0.07	-		
P2	42W	0.35	0.20	0.18	0.15	0.12	-		

Isofootcandle plots for DSXF1. Distances are in units of mounting height (15ft).





2

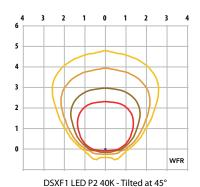
6

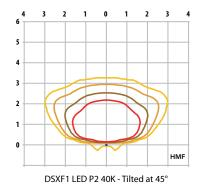
5

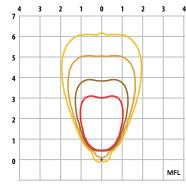
DSXF1 LED P2 40K - Tilted at 45°

FL

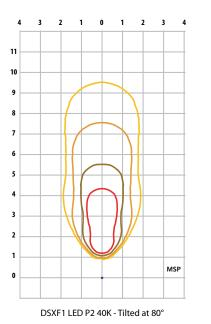
0 1 2 3 4

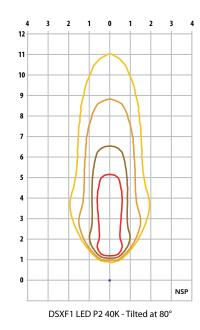






DSXF1 LED P2 40K - Tilted at 60°





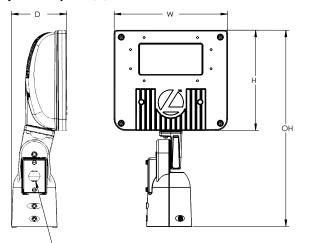
MH = 15ft Grid = 15ft x 15ft



COMMERCIAL OUTDOOR

Dimensions

Adjustable Slipfitter (IS)

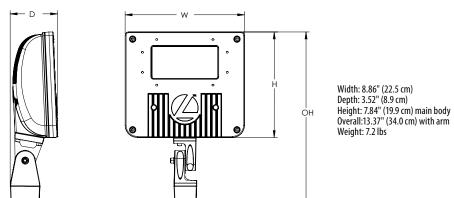


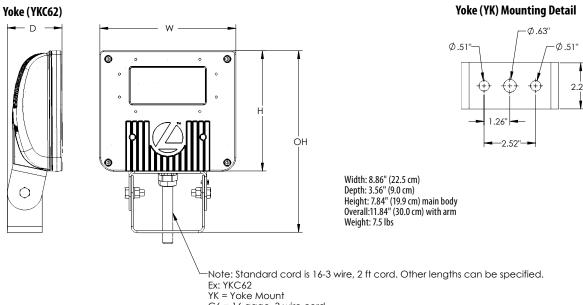
Width: 8.86" (22.5 cm) Depth: 4.32" (11.0 cm) Height: 7.84" (19.9 cm) main body Overall:15.35" (39.0 cm) with arm Weight: 7.7 lbs

Qty (2) - splice covers included (includes one with 7/8" thru-hole allowing conduit from exterior)

Threaded Knuckle (THK)

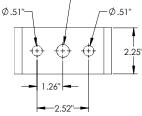
-1/2" NPT





One Lithonia Way • Conyers, Georgia 30012 • Phone: 1-800-705-SERV (7378) • www.lithonia.com © 2012-2023 Acuity Brands Lighting, Inc. All rights reserved.

COMMERCIAL OUTDOOR



C6 = 16 gage, 3 wire cord 2 = 2 feet (5 = 5ft, 6 = 6ft, etc.)

Accessories including bullhorns, cross arms and other adapters are available. For the complete line of accessories available, visit the accessories tab at Lithonia's Outdoor Poles and Arms product page. Click here to visit Accessories.

FEATURES & SPECIFICATIONS

INTENDED USE

The sleek and compact design of the D-Series floodlights reflects the embedded high performance LED technology while offering a clean aesthetic suitable for specification and general purpose floodlighting applications. Three sizes are available with seven precision optics allowing for maximum design versatility. DSXF1 delivers 3,000 to 5,500 lumens and is ideal for commercial lighting applications including new construction and replacing 70W to 150W HID floodlights. DSXF1 is ideal for security, facade, flagpole, column grazing and signage lighting applications.

CONSTRUCTION

The DSXF1 LED floodlight features rugged die-cast aluminum construction with integral heat sink fins that optimize thermal management through conductive and convective cooling. The LED driver is mounted in direct contact with the casting to promote low operating temperature and long life. The housing and lens frame are completely sealed against moisture and environmental contaminants providing an IP66 rating. Low EPA (0.8 ft2) for optimized wind loading. DSXF1 is 1.5G vibration rated per ANSI C136.31.

FINISH

Exterior painted parts are protected by a zinc-infused Super Durable TGIC thermoset powder coat finish that provides superior resistance to corrosion and weathering. A tightly controlled multi-stage process ensures a 3 mils thickness for a finish that can withstand extreme climate changes without cracking or peeling. Standard Super Durable colors include dark bronze, black, natural aluminum, and white. Available in textured and non-textured finishes.

OPTICS

Seven unique precision-molded vacuum-metalized specular reflectors are engineered for superior field-to-beam ratios, uniformity and spacing. Light engines are available in 3000K, 4000K or 5000K (minimum 70 CRI) configurations. Optional visors offer additional versatility when shielding is required.

ELECTRICAL

Light engines consist of chip-on-board (COB) LEDs directly coupled to the housing to maximize heat dissipation and promote long life. LED lumen maintenance is L88/60,000 hours. Class 1 electronic 0-10V continuous dimming drivers ensure system power factor. 90% and THD <20%. Optional 10kV surge protection device meets a minimum Category C low operation (per ANSI/IEEE C62.41.2).

CONTROLS

DSXF2 features MVOLT (120-277V) and 347V button photocontrol.

INSTALLATION

The die-cast integral "IS" mount features an adjustable slipfitter that mounts on a 2 3/8" OD tenon. Includes integral splice compartment offering easy installation and wiring. An extra cover plate with 7/8" through hole is provided to accommodate 1/2" water-tight fitting for power run from outside of the tenon. The "THK" adjustable knuckle mount includes a 1/2-14 NPT pipe thread. A steel yoke "YK" mount is available and includes a water tight cord grip and cord. DSXF1 features a glass lens enclosure that is protected to IP66 and is rated for lighting aimed up above 90°. Suitable for mounting within 4 feet of ground.

LISTINGS

CSA Certified to meet U.S. and Canadian standards. Suitable for wet locations. Rated for -40 $^{\circ}\mathrm{C}$ minimum ambient.

DesignLights Consortium[®] (DLC) Premium qualified product and DLC qualified product. Not all versions of this product may be DLC Premium qualified or DLC qualified. Please check the DLC Qualified Products List at www.designlights.org/QPL to confirm which versions are qualified.

BUY AMERICAN ACT

This product is assembled in the USA and meets the Buy America(n) government procurement requirements under FAR, DFARS and DOT regulations.

Please refer to www.acuitybrands.com/resources/buy-american for additional information.

5-year limited warranty. This is the only warranty provided and no other statements in this specification sheet create any warranty of any kind. All other express and implied warranties are disclaimed. Complete warranty terms located at:

Note: Actual performance may differ as a result of end-user environment and application. All values are design or typical values, measured under laboratory conditions at 25 °C. Specifications subject to change without notice.

