

## Description

The E4RTATSB is a remodel Non-IC Air-Tite™ housing optimized and listed for EISA compliant tungsten-halogen lamps, CFL and LED lamps as well as incandescent. Housing features an adjustable socket bracket, and is suitable for residential or commercial applications. Installation in non-insulated ceilings with Air-Tite code compliant construction. If insulation is present it must be kept 3" from all sides of the housing. May be retrofit with compatible Halo LED lighting systems.

Catalog #	Туре
Project	
Project	
Comments	Date
Prepared by	

# **Specification Features**

## Housing

- Die-formed CRS
- For installation from below the finished ceiling
- Air-Tite gasket pre-installed on remodel flange

## **Remodel Clips**

 Four remodel clips secure housing and accommodates 1/2" and 5/8" ceiling materials.

## **Junction Box**

- Seven conduit knockouts are uniform 1/2" size with true pry-out slots
- Four pry-outs with integral strain relief simplify "NM" non-metallic sheathed cable installation
- Three quick connect wire connectors included

## Includes:

# Quick Connect™

- (3) Push wire nuts included, for speed & reliability
- Clear caps for wire connection visibility

# Air-Tite<sup>™</sup> code compliant

ASTM E283 compliant

### Socket

 Adjustable position porcelain socket with nickel plated brass screw shell provides flexibility in lamp positioning.

## **Thermal Protector**

 Self resetting thermal protector deactivates fixture if overheating occurs due to improper lamping or misapplied insulation.

## Trims

 Halo Fit-All concept offers multiple trim options in a variety of design styles, and functional beam distributions to control beam angle and lumen delivery in accommodating various lamp types

## Compliance

- cULus Listed 1598 Luminaire
- cULus Listed for Damp Location
- cULus Listed for Wet Location, with select trims
- · RoHS compliant
- Air-Tite code compliant. Certified under ASTM E283; not exceeding 2.0 cfm (0.944 L/s) air leakage rate tested at a 1.57 psf (75 Pa) pressure differential









# **E4RTATSB**

4" Non-Insulated Ceilng AIR-TITE Remodel Housing with Adjustable Socket Bracket

4" Trims

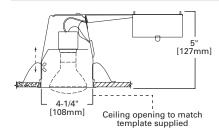
FOR USE IN EXISTING CEILINGS

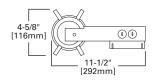
FOR USE IN
NON-INSULATED CEILINGS
OR
INSULATED CEILINGS BUT
INSULATION MUST BE

**KEPT 3" FROM ALL SIDES** 

**OF FIXTURE** 

## **Dimensions**





## **Special Features**

Quick Connect™ push wire nuts Air-Tite™ code compliant



## Ordering Information

Sample Number: E4RTATSB 4003SC

Order housing, trim and lamp (by others) separately for a complete luminaire.

E4RTATSB = 4" non-insulated ceiling AIR-TITE small aperture remodel housing with adjustable socket bracket

## **Trims**

## **Reflectors**



999 Reflector Cone OD: 5-1/16" [129mm]

999P=Specular Clear, White Trim Ring 999RG=Residential Gold, White Trim Ring 999W=White Reflector, White Trim Ring 999H=Haze Reflector, White Trim Ring 999MB=Specular Black Reflector,

White Trim Ring 999SN=Satin Nickel Reflector with Satin Nickel Trim Ring

999TBZ=Tuscan Bronze Reflector with Tuscan Bronze Trim Ring



4003 Reflector Cone OD: 4-3/4" [120mm]

4003SC=Specular Clear Reflector, White Trim Ring

# **Baffles**



953 Metal Baffle

OD: 5-1/16" [129mm]
953P=Black Baffle with White Trim Ring
953W=White Baffle with White Trim Ring 953SN=Satin Nickel Baffle with Satin Nickel Trim Ring


953TBZ=Tuscan Bronze Baffle with Tuscan **Bronze Trim Ring** 

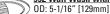


990 Pinhole Trim OD: 5-1/16" [129mm]

990P=White Die Cast Trim 990AC=Antique Copper Die Cast Trim 990SN=Satin Nickel Die Cast Trim 990TBZ=Tuscan Bronze Die Cast Trim

## **Baffles**





992P= White Scoop and Trim Ring, Black Baffle 992AC=Antique Copper, Scoop and Trim Ring, Black Baffle

992W=White Scoop and Trim Ring, White Baffle 953SN=Satin Nickel Scoop and Trim Ring, Black Baffle

953TBZ=Tuscan Bronze Scoop and Trim Ring, Black Baffle



993 Coilex Baffle OD: 5-1/16" [129mm]

993P=Black Baffle with White Trim Ring

993W=White Baffle with White Trim Ring 993SN=Black Baffle with Satin Nickel Trim Ring

993TBZ=Black baffle with Tuscan Bronze Trim Ring



4001 Step Baffle

OD: 4-3/4" [120mm]

4001BB=Black Plastic Baffle, White Trim Ring 4001WB=White Plastic Baffle, White Trim Ring



4010 Metal Baffle OD: 5" [127mm]

4010BB=Black Metal Baffle, White Trim Ring 4010WB=White Metal Baffle, White Trim Ring



4013 Metal Baffle

OD: 5" [127mm]

4013BB=Black Metal Baffle, White Trim Ring 4013WB=White Metal Baffle, White Trim Ring





996 Eyeball 15° Tilt OD: 5-1/16" [129mm] 996P=White Eyeball

996SN=Satin Nickel Eyeball 996TBZ=Tuscan Bronze Eyeball



998 Eyeball 30° Tilt OD: 5-1/16" [129mm]

998P=White Eyeball 998SN=Satin Nickel Eyeball 998TBZ=Tuscan Bronze Eyeball



4002 Eyeball OD: 4-3/4" [120mm] 4002WH=White Eyeball

## Lens / Wet Location Listed



951 Prismatic Glass Lens with Full

Cone Reflector 951PS=Full Reflector and Glass Lens,

White Trim 951SNS=Full Reflector and Glass Lens, Satin Nickel Trim

951TBZS=Full Reflector and Glass Lens, Tuscan Bronze Trim



952 Cone Reflector 952PS=White Trim Ring, Dome Lens Shower Light



945 Metropolitan Ice Light

OD: 5-5/16" [135mm] **945**=Clear Frosted 945Blue=Blue Frosted



4055 Prismatic Glass Lens Shower Light

OD: 4-3/4" [120mm] 4055WH=Shower Light, White Trim Ring,

Prismatic Flat Glass Lens



For use in Halo listed housings.