# 6" LED / PAR LED / INCANDESCENT EZ SERIES IC AIR-SHUT HOUSING

# **EZ6IC-AT**

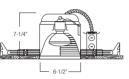
6" UNIVERSAL IC HOUSING WITH LOOSE SOCKET AND QUICK CONNECTORS

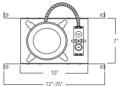


**DESIGNED FOR 2" X 8" JOIST CONSTRUCTION** 

### **DESCRIPTION**

For new construction. Thermally protected, IC rated specification grade recessed housing. Accommodates up to 75W PAR30, R30 lamps, 60W A19 lamps, 65W BR30 lamps, up to 12W LED PAR30 lamps and RL series LED retrofit module.









# SERIES NO SOCKET BRACKET RECESSED DOWNLIGHTS DESIGNED FOR ALL AF-SERIES TRIMS AND B-SERIES ADJUSTABLE TRIMS

#### **SPECIFICATION**

**A. HOUSING** - Die-formed all aluminum construction for maximum heat dissipation and rust protection. Adjusts vertically in plaster frame to accommodate 1/2" to 1-3/8" ceiling.

**B. SOCKET** - Medium base screw shell porcelain socket that attaches directly to the AF series trims.

**C. BAR HANGERS** - Preinstalled bar hangers allow housing to be positioned and locked at any point within a 24" joist span. They can be positioned on either the long or short axis of the housing and can be shortened for 12" joists. They contain a double-headed real nail for secure attachment into the joist. Bar hanger nails are installed on a 20° downward angle for better contact, and the 90° pivoting mounting plate makes installation fast and accurate. Bar hangers can fit onto T-Bar spline with additional slots and holes for special mounting methods if necessary.

**D. JUNCTION BOX** - UL listed for through-branch circuit wiring and has four 1/2" KOs, one 3/4" KO and four Romex knockouts with true pry-out slots and strain clamps. With quick-connectors included.

**E. THERMAL PROTECTION** - Standard thermal protection device guards against improper installation, overlamping and misuse of insulation material.

#### **UL and C-UL listed**

For Damp location
For Feed-through wiring
For Direct contact with insulation

#### **OPTION**

- 1. AIR-SHUT-
- Gasket to prevent air flow from heated or air conditioned spaces.
- Meets all national air flow requirements.











6" UNIVERSAL IC REMODEL HOUSING WITH LOOSE SOCKET AND QUICK CONNECTORS



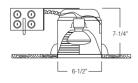
NO SOCKET BRACKET RECESSED DOWNLIGHTS
DESIGNED FOR ALL AF-SERIES TRIMS AND B-SERIES ADJUSTABLE TRIMS

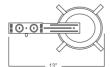


**DESIGNED FOR 2" X 8" JOIST CONSTRUCTION** 

## **DESCRIPTION**

Thermally protected, IC rated specification grade remodel recessed housing. For remodeling installations where housing will be in direct contact with insulation. Accommodates up to 75W PAR30, R30 lamps, 60W A19 lamps, 65W BR30 lamp, up to 12W LED PAR30 lamps and RL series LED retrofit module.





### **SPECIFICATION**

**A. HOUSING** - Die-formed, all aluminum construction for maximum heat dissipation and rust protection.

**B. SOCKET** - Medium base screw shell porcelain socket that attaches directly to the AF series trims.

**C. INSTALLATION** - For fast and easy installation in existing plaster or mechanical ceilings from 1/2" to 1-3/8" thick. Four remodel clips are easily retractable for fixture removal if necessary.

**D. JUNCTION BOX** - UL listed for through-branch circuit wiring, provided with eight 1/2" KOs and four Romex knockouts with strain relief. With quick-connectors included.

**E. THERMAL PROTECTION** - Standard thermal protection device guards against improper installation, overlamping and misuse of insulation material.

# TYPE EZ6RIC-AT

#### **UL and C-UL listed**

For Damp location
For Feed-through wiring
For Direct contact with insulation

#### **OPTION**

- 1. AIR-SHUT-
- Gasket to prevent air flow from heated or air conditioned spaces.
- Meets all national air flow requirements.













LED PAR30, 10-12W Equivalent to 65W CFL Lamp is compatible with the series on this page.



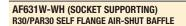


HOUSIN

( LAMP WATTAGE: (1) MAXIMUM 75W R/PAR30, 60W A19, 65W BR30)

**Catalog Number:** Project Name: Type: Note:

LIGHTING





#### AF649W-WH (SOCKET SUPPORTING) R40/PAR38 DEEP SELF FLANGE AIR-SHUT BAFFLE



#### AF630W-0V (SOCKET SUPPORTING) R30/PAR30 AIR-SHUT BAFFLE W/ OVER-SIZED RING



AF651W (SOCKET SUPPORTING) **R30/PAR30 CONE OPEN TRIM** 



AF637W-WH (SOCKET SUPPORTING) **SELF FLANGE AIR-SHUT BAFFLE** 



AF640W-WH (SOCKET SUPPORTING) **DEEP SELF FLANGE AIR-SHUT BAFFLE** 



AF634W-CL-WH (SOCKET SUPPORTING) R30/PAR30 AIR-SHUT REFLECTOR W/ BAFFLE



AF632RG-WH (SOCKET SUPPORTING) R30/PAR30 AIR-SHUT REFLECTOR



AF639W-WH (SOCKET SUPPORTING) **SELF FLANGE AIR-SHUT BAFFLE** 



AF644W-WH (SOCKET SUPPORTING) PAR30 OPEN RATED SHOWER TRIM



AF601CP (SOCKET SUPPORTING) **METAL ALBALITE SHOWER TRIM** 





AF605PB (SOCKET SUPPORTING) **METAL FRESNEL SHOWER TRIM** 



LENS: FRESNEL

TRIM/RING FINISH: WH, BK, SN, CP, CH, PB, BZ



AF606CP (SOCKET SUPPORTING) **METAL DROP OPAL SHOWER TRIM** 



LENS: DROP OPAL

TRIM/RING FINISH: WH, BK, SN, CP, CH, PB, BZ



AF636W-WH (SOCKET SUPPORTING) **BAFFLE W/ FRESNEL LENS** 



**BAFFLE FINISH:** W, P, SN, CP, BZ

TRIM/RING FINISH: WH, BK, SN, CP, CH, PB. BZ



#### AF635P-WH (SOCKET SUPPORTING) **BAFFLE W/ ALBALITE LENS**



**BAFFLE FINISH:** W, P, SN, CP, BZ

TRIM/RING FINISH: WH, BK, SN, CP, CH, PB. BZ



### AF642CL-WH (SOCKET SUPPORTING) **REFLECTOR W/ FRESNEL LENS**



REFLECTOR FINISH: CL, RG, W, MB, CP, SN. SHZ

TRIM/RING FINISH: WH. BK. SN. CP. CH.





( LAMP WATTAGE: (1) MAXIMUM 75W R/PAR30, 60W A19, 65W BR30)

Catalog Number:	
Project Name:	Туре:
Note:	elite

# AF641RG-WH (SOCKET SUPPORTING) **REFLECTOR W/ ALBALITE LENS**



REFLECTOR FINISH:

CL, RG, W, MB, CP,

TRIM/RING FINISH:

WH, BK, SN, CP, CH, PB, BZ

SN. SH7

LENS:

TRIM/RING FINISH:

WHITE PLASTIC















TRIM/RING FINISH: WH, BK, SN, CP, CH, PB, BZ



#### AF638W-WH (SOCKET SUPPORTING) **BAFFLE W/ DROP OPAL LENS**





**BAFFLE FINISH:** 

TRIM/RING FINISH: WH, BK, SN, CP, CH, PB. B7



#### AF601L (SOCKET SUPPORTING) PLASTIC ALBALITE SHOWER TRIM



LENS: ALBALITE

TRIM/RING FINISH:



#### AF605L (SOCKET SUPPORTING) PLASTIC FRESNEL SHOWER TRIM















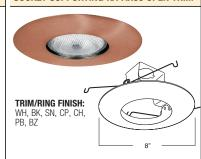
PLASTIC DROP OPAL SHOWER TRIM

AF606L (SOCKET SUPPORTING)





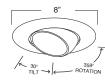
# AF633CP SOCKET SUPPORTING R/PAR30 OPEN TRIM



#### **B602SN EYEBALL**



TRIM/RING FINISH: WH, BK, SN, CP, CH, PB, BZ



# B609W-WH REGRESSED EYEBALL WITH BAFFLE



**BAFFLE FINISH:** W. P. SN. CP. BZ

WH, BK, SN, CP, CH, PB, BZ






7-1/4"

### B663PB **PAR30 GIMBAL RING**



TRIM/RING FINISH: WH, BK, SN, CP, CH, PB. BZ




#### **B673W-WH** PAR30 BAFFLE W/ GIMBAL RING



**BAFFLE FINISH:** W. P. SN. CP. BZ

TRIM/RING FINISH: WH, BK, SN, CP, CH, PB, BZ



В	BAFFLE		REFLECTOR		TRIM RING	
V	V	White	CL	Chrome	WH	White
P	•	Black	RG	Gold	BK	Black
S	N	Satin Nickel	W	White	SN	Satin Nickel
C	P	Copper	MB	Black	CP	Copper
В	Z	Bronze	CP	Copper	CH	Chrome
			SN	Satin Nickel	PB	Polish Brass
					BZ	Bronze

\*For custom baffle, reflector, trim ring, glass color and lens options, please consult factory.

# 6" LED / PAR LED / INCANDESCENT EZ SERIES IC AIR-SHUT HOUSING

# **EZ6IC-AT**


6" UNIVERSAL IC HOUSING WITH LOOSE SOCKET AND QUICK CONNECTORS




**DESIGNED FOR 2" X 8" JOIST CONSTRUCTION** 

### **DESCRIPTION**

For new construction. Thermally protected, IC rated specification grade recessed housing. Accommodates up to 75W PAR30, R30 lamps, 60W A19 lamps, 65W BR30 lamps, up to 12W LED PAR30 lamps and RL series LED retrofit module.









# SERIES NO SOCKET BRACKET RECESSED DOWNLIGHTS DESIGNED FOR ALL AF-SERIES TRIMS AND B-SERIES ADJUSTABLE TRIMS

#### **SPECIFICATION**

**A. HOUSING** - Die-formed all aluminum construction for maximum heat dissipation and rust protection. Adjusts vertically in plaster frame to accommodate 1/2" to 1-3/8" ceiling.

**B. SOCKET** - Medium base screw shell porcelain socket that attaches directly to the AF series trims.

**C. BAR HANGERS** - Preinstalled bar hangers allow housing to be positioned and locked at any point within a 24" joist span. They can be positioned on either the long or short axis of the housing and can be shortened for 12" joists. They contain a double-headed real nail for secure attachment into the joist. Bar hanger nails are installed on a 20° downward angle for better contact, and the 90° pivoting mounting plate makes installation fast and accurate. Bar hangers can fit onto T-Bar spline with additional slots and holes for special mounting methods if necessary.

**D. JUNCTION BOX** - UL listed for through-branch circuit wiring and has four 1/2" KOs, one 3/4" KO and four Romex knockouts with true pry-out slots and strain clamps. With quick-connectors included.

**E. THERMAL PROTECTION** - Standard thermal protection device guards against improper installation, overlamping and misuse of insulation material.

#### **UL and C-UL listed**

For Damp location
For Feed-through wiring
For Direct contact with insulation

#### **OPTION**

- 1. AIR-SHUT-
- Gasket to prevent air flow from heated or air conditioned spaces.
- Meets all national air flow requirements.











6" UNIVERSAL IC REMODEL HOUSING WITH LOOSE SOCKET AND QUICK CONNECTORS




NO SOCKET BRACKET RECESSED DOWNLIGHTS
DESIGNED FOR ALL AF-SERIES TRIMS AND B-SERIES ADJUSTABLE TRIMS




**DESIGNED FOR 2" X 8" JOIST CONSTRUCTION** 

## **DESCRIPTION**

Thermally protected, IC rated specification grade remodel recessed housing. For remodeling installations where housing will be in direct contact with insulation. Accommodates up to 75W PAR30, R30 lamps, 60W A19 lamps, 65W BR30 lamp, up to 12W LED PAR30 lamps and RL series LED retrofit module.





### **SPECIFICATION**

**A. HOUSING** - Die-formed, all aluminum construction for maximum heat dissipation and rust protection.

**B. SOCKET** - Medium base screw shell porcelain socket that attaches directly to the AF series trims.

**C. INSTALLATION** - For fast and easy installation in existing plaster or mechanical ceilings from 1/2" to 1-3/8" thick. Four remodel clips are easily retractable for fixture removal if necessary.

**D. JUNCTION BOX** - UL listed for through-branch circuit wiring, provided with eight 1/2" KOs and four Romex knockouts with strain relief. With quick-connectors included.

**E. THERMAL PROTECTION** - Standard thermal protection device guards against improper installation, overlamping and misuse of insulation material.

# TYPE EZ6RIC-AT

#### **UL and C-UL listed**

For Damp location
For Feed-through wiring
For Direct contact with insulation

#### **OPTION**

- 1. AIR-SHUT-
- Gasket to prevent air flow from heated or air conditioned spaces.
- Meets all national air flow requirements.













LED PAR30, 10-12W Equivalent to 65W CFL Lamp is compatible with the series on this page.






HOUSIN

( LAMP WATTAGE: (1) MAXIMUM 75W R/PAR30, 60W A19, 65W BR30)

**Catalog Number:** Project Name: Type: Note:

LIGHTING





#### AF649W-WH (SOCKET SUPPORTING) R40/PAR38 DEEP SELF FLANGE AIR-SHUT BAFFLE



#### AF630W-0V (SOCKET SUPPORTING) R30/PAR30 AIR-SHUT BAFFLE W/ OVER-SIZED RING



AF651W (SOCKET SUPPORTING) **R30/PAR30 CONE OPEN TRIM** 



AF637W-WH (SOCKET SUPPORTING) **SELF FLANGE AIR-SHUT BAFFLE** 



AF640W-WH (SOCKET SUPPORTING) **DEEP SELF FLANGE AIR-SHUT BAFFLE** 



AF634W-CL-WH (SOCKET SUPPORTING) R30/PAR30 AIR-SHUT REFLECTOR W/ BAFFLE



AF632RG-WH (SOCKET SUPPORTING) R30/PAR30 AIR-SHUT REFLECTOR



AF639W-WH (SOCKET SUPPORTING) **SELF FLANGE AIR-SHUT BAFFLE** 



AF644W-WH (SOCKET SUPPORTING) PAR30 OPEN RATED SHOWER TRIM



AF601CP (SOCKET SUPPORTING) **METAL ALBALITE SHOWER TRIM** 





AF605PB (SOCKET SUPPORTING) **METAL FRESNEL SHOWER TRIM** 



LENS: FRESNEL

TRIM/RING FINISH: WH, BK, SN, CP, CH, PB, BZ



AF606CP (SOCKET SUPPORTING) **METAL DROP OPAL SHOWER TRIM** 



LENS: DROP OPAL

TRIM/RING FINISH: WH, BK, SN, CP, CH, PB, BZ



AF636W-WH (SOCKET SUPPORTING) **BAFFLE W/ FRESNEL LENS** 



**BAFFLE FINISH:** W, P, SN, CP, BZ

TRIM/RING FINISH: WH, BK, SN, CP, CH, PB. BZ



#### AF635P-WH (SOCKET SUPPORTING) **BAFFLE W/ ALBALITE LENS**



**BAFFLE FINISH:** W, P, SN, CP, BZ

TRIM/RING FINISH: WH, BK, SN, CP, CH, PB. BZ



### AF642CL-WH (SOCKET SUPPORTING) **REFLECTOR W/ FRESNEL LENS**



REFLECTOR FINISH: CL, RG, W, MB, CP, SN. SHZ

TRIM/RING FINISH: WH. BK. SN. CP. CH.





( LAMP WATTAGE: (1) MAXIMUM 75W R/PAR30, 60W A19, 65W BR30)

Catalog Number:	
Project Name:	Туре:
Note:	elite

# AF641RG-WH (SOCKET SUPPORTING) **REFLECTOR W/ ALBALITE LENS**



REFLECTOR FINISH:

CL, RG, W, MB, CP,

TRIM/RING FINISH:

WH, BK, SN, CP, CH, PB, BZ

SN. SH7

LENS:

TRIM/RING FINISH:

WHITE PLASTIC















TRIM/RING FINISH: WH, BK, SN, CP, CH, PB, BZ



#### AF638W-WH (SOCKET SUPPORTING) **BAFFLE W/ DROP OPAL LENS**





**BAFFLE FINISH:** 

TRIM/RING FINISH: WH, BK, SN, CP, CH, PB. B7



#### AF601L (SOCKET SUPPORTING) PLASTIC ALBALITE SHOWER TRIM



LENS: ALBALITE

TRIM/RING FINISH:



#### AF605L (SOCKET SUPPORTING) PLASTIC FRESNEL SHOWER TRIM
















PLASTIC DROP OPAL SHOWER TRIM

AF606L (SOCKET SUPPORTING)






# AF633CP SOCKET SUPPORTING R/PAR30 OPEN TRIM



#### **B602SN EYEBALL**



TRIM/RING FINISH: WH, BK, SN, CP, CH, PB, BZ



# B609W-WH REGRESSED EYEBALL WITH BAFFLE



**BAFFLE FINISH:** W. P. SN. CP. BZ

WH, BK, SN, CP, CH, PB, BZ






7-1/4"

### B663PB **PAR30 GIMBAL RING**



TRIM/RING FINISH: WH, BK, SN, CP, CH, PB. BZ




#### **B673W-WH** PAR30 BAFFLE W/ GIMBAL RING



**BAFFLE FINISH:** W. P. SN. CP. BZ

TRIM/RING FINISH: WH, BK, SN, CP, CH, PB, BZ



В	BAFFLE		REFLECTOR		TRIM RING	
V	V	White	CL	Chrome	WH	White
P	•	Black	RG	Gold	BK	Black
S	N	Satin Nickel	W	White	SN	Satin Nickel
C	P	Copper	MB	Black	CP	Copper
В	Z	Bronze	CP	Copper	CH	Chrome
			SN	Satin Nickel	PB	Polish Brass
					BZ	Bronze

\*For custom baffle, reflector, trim ring, glass color and lens options, please consult factory.