

The Versatile Outlet Box for New or Old Work



Fast and easy to install, Arlington's versatile outlet box is the **ONE-BOX™** for new or old work.

It mounts directly to a wood or steel stud for a super secure installation.

Angled screws inside the ONE-BOX affix it firmly to the stud. It has no wings so there's no wobble.

NEW WORK

ONE-BOX set too far forward or back? No problem. Back the screws out and adjust it.

OLD WORK

ONE-BOX provides a secure installation. It mounts directly to the stud, not just the drywall.




- Extra-large cubic inch capacity
- cULus Listed
- Single gang (horizontal and vertical) and multiple gang styles
- For power and low voltage applications with the F102D voltage separator installed
- Installed NM cable connector



1 Stauffer Industrial Park Scranton, PA 18517 800/233.4717 Fax 570/562.0646 www.aifittings.com

Secure Installation • Mounts Directly to a Wood or Steel Stud



Ships with captive installation screws




1 Attach ONE-BOX to wood or steel stud with captive installation screws. If the box is too far forward or back, simply back the screws out and reposition it.



2 Pull wire through the connector. (ships with installed NM cable connector)



1 For old work, position ONE-BOX adjacent to stud. Use box as the template to cut hole.



UPC/DEI/NAED

Mfg. #018997

43626

43640

43641

43642

2 Pull wire. Insert ONE-BOX.

Catalog

Number

F101

F102

F103

F104



3 Mount ONE-BOX directly to stud with shipped in place screws.

Cubic Inch

Capacity

22.0

42.1

61.2

80.5

Unit

Pkg

50

25

20

20

Std

Pkg

50

25

20

20

25

20



1 Stauffer Industrial Park Scranton, PA 18517 800/233.4717 Fax 570/562.0646

F102D 43544 Separator 25 22.0 20 F101H 43641 Single gang Horizontal F101 F102 F103 F104 F101H

Description

Non-Metallic Outlet Box

Single gang Vertical

2-gang

3-gang

4-gang

Distributed by

www.aifittings.com ONE-BOX 0207/30M



The Versatile Outlet Box for New or Old Work



Fast and easy to install, Arlington's versatile outlet box is the **ONE-BOX™** for new or old work.

It mounts directly to a wood or steel stud for a super secure installation.

Angled screws inside the ONE-BOX affix it firmly to the stud. It has no wings so there's no wobble.

NEW WORK

ONE-BOX set too far forward or back? No problem. Back the screws out and adjust it.

OLD WORK

ONE-BOX provides a secure installation. It mounts directly to the stud, not just the drywall.




- Extra-large cubic inch capacity
- cULus Listed
- Single gang (horizontal and vertical) and multiple gang styles
- For power and low voltage applications with the F102D voltage separator installed
- Installed NM cable connector



1 Stauffer Industrial Park Scranton, PA 18517 800/233.4717 Fax 570/562.0646 www.aifittings.com

Secure Installation • Mounts Directly to a Wood or Steel Stud



Ships with captive installation screws




1 Attach ONE-BOX to wood or steel stud with captive installation screws. If the box is too far forward or back, simply back the screws out and reposition it.



2 Pull wire through the connector. (ships with installed NM cable connector)



1 For old work, position ONE-BOX adjacent to stud. Use box as the template to cut hole.



UPC/DEI/NAED

Mfg. #018997

43626

43640

43641

43642

2 Pull wire. Insert ONE-BOX.

Catalog

Number

F101

F102

F103

F104



3 Mount ONE-BOX directly to stud with shipped in place screws.

Cubic Inch

Capacity

22.0

42.1

61.2

80.5

Unit

Pkg

50

25

20

20

Std

Pkg

50

25

20

20

25

20



1 Stauffer Industrial Park Scranton, PA 18517 800/233.4717 Fax 570/562.0646

F102D 43544 Separator 25 22.0 20 F101H 43641 Single gang Horizontal F101 F102 F103 F104 F101H

Description

Non-Metallic Outlet Box

Single gang Vertical

2-gang

3-gang

4-gang

Distributed by

www.aifittings.com ONE-BOX 0207/30M