

Approvals

SPECIFICATIONS

Intended Use:

Compact LED flood with a variety of NEMA distribution for lighting applications such as safety/security, accent, flag pole, columns, or signs

Cat.#

Job

Construction:

- · Corrosion resistant, rugged die-cast aluminum housing with powder coat paint finish
- · High impact UV stabilized acrylic outer lens protects LEDs and allows for cleaning and debris removal
- · Vented housing isolates LED module from driver, maximizing product life and performance
- · Visor and vandal lens available

LED:

- 20 high powered LED's
- Ambient operating temperature -35°C to 40°C
- Stock Versions: 4000K and 5000K CCT
- MTO Versions: 3000K nominal with 80 CRI. 4000K and 5000K CCT nominal with 70 CRI

Optical/Electrical

- Variety of NEMA distributions: N (3x3), M (4x4), RM (5x4) and W (6x6) - for wide range of lighting applications; Stock version Wide (6x6) only
- 120-277V operation, 50/60Hz
- · Driver IP66 and RoHS compliant driver
- · 10KV surge protector comes standard

Optical/Electrical (Cont.)

• 0-10V dimming driver standard, continuous dimming option to have leads pulled out for easy connection

Type

Installation:

- Traditional 1/2" x 14 NPS threaded adjustable knuckle mounting
- · Easy maintenance access to electrical components with removal of 4 screws from back of fixture housing.

Listings:

- IP65
- EPA is .54 sq/ft.
- · Listed to UL1598 for use in wet locations
- DLC Qualified (4000K and 5000K models only); Consult DLC website for more details: http://www.designlights.org/QPL
- · This product qualifies as a "designated country construction material" per FAR 52.225-11 Buy American-Construction Materials under Trade Agreements effective 04/23/2020. See **Buy American Solutions**

Warranty:

5 year limited warranty, for more information visit:

http://www.hubbelllighting.com/resources/warranty/

PRODUCT IMAGE(S)



DIMENSIONS C n E

6.68"	9.63"	4.53"	10.20"	3.52"	1.71"	1.54"
169 mm	244 mm	115 mm	254mm	89mm	43mm	29mm

CERTIFICATIONS/LISTINGS







IP65

SHIPPING INFORMATION

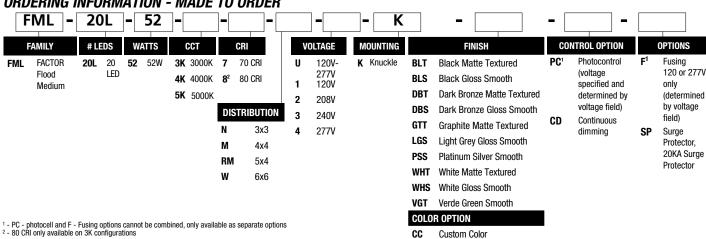
Catalan	C W/km\/	Carton Dimensions						
Catalog Number	G.W(kg)/ CTN	Length Inch (cm)	Width Inch (cm)	Height Inch (cm)				
FML-52 or 20 (Single carton 1 pc.)	3.81 lbs (1.7)	11.81" (30)	9.45" (24)	7.48" (19)				
FML-52 (Master carton 2 pcs.)	7.61 lbs (3.5)	19.69" (50)	12.40" (32)	8.46" (21.5)				

Carton dimensions for shipping purposes only

ORDERING INFORMATION - STOCK VERSION

Catalog Number	Mount	Max Candle Power	Beam Pattern	Wattage	Drive Current	Voltage	Color Temperature	Lumens	LPW	Weight lbs. (kg)	Finish
FML-52	1/2" thread	3291	Wide	52	700mA	120-277V	5000K	4957	96	8.5 (3.8)	Dark Bronze
FML-52-PCU	1/2" thread	3291	Wide	52	700mA	120-277V	5000K	4957	96	8.5 (3.8)	Matte
FML-52-4K	1/2" thread	3150	Wide	52	700mA	120-277V	4000K	4552	94	8.5 (3.8)	Textured
FML-52-4K-PCU	1/2" thread	3150	Wide	52	700mA	120-277V	4000K	4552	94	8.5 (3.8)	

ORDERING INFORMATION - MADE TO ORDER



ACCESSORIES/REPLACEMENT PARTS - Order Separately

Catalog Number	Description			
FML-SPC	Vandal resistant polycarbonate lens (Replaces existing acrylic outer frame)			
FML-VISOR-XX ¹	Top/Bottom visor (Tap holes in lens frame for field installation)			
93047961AC	Acrylic lens w/ gasket			
93047971	FML14, 50w, 120-277V Dimming driver 1050mA			
93043808	FML20, 50w, 120-277V Dimming driver 700mA			
20750110264	Knuckle mount Dark Bronze finish. Contact factory for additional finishes			
S-302	Slipfits 1 1/2" or 2" pipe (1.9" OD or 2 3/8" OD) with 1/2" N.P.S.M. hub; Gray			
S-302-M51	Slipfits 1 1/2" or 2" pipe (1.9" OD or 2 3/8" OD) with 1/2" N.P.S.M. hub; Bronze			
S-302-M52	Slipfits 1 1/2" or 2" pipe (1.9" OD or 2 3/8" OD) with 1/2" N.P.S.M. hub; White			
TRN-XX ¹	Trunnion adaptor for 1/2" threaded knuckle mount			

¹ Specify finish color to match fixture, e.g. $\ensuremath{\mathsf{DB}}$ - $\ensuremath{\mathsf{Bronze}}.$









PERFORMANCE DATA					(500	5k OK nomi	(nal, 70 CRI)	(400	4 OK nom	K inal, 70 CRI)	(3000	3l OK nomi	(inal, 80 CRI)	
# 0F	DRIVE	SYSTEM	DIST.		FIELD ANGLE			MAX BEAM			MAX BEAM			MAX BEAM
LEDS	CURRENT	WATTS	TYPE	NEMA	H° X V°	LUMENS	LPW ¹	CANDLEPOWER	LUMENS	LPW ¹	CANDLEPOWER	LUMENS	LPW ¹	CANDLEPOWER
			N	3 x 3	32 x 32	5185	103	41534	4675	98	38703	3618	75	31214
20	700mA	52w	M	4 x 4	54 x 54	5083	99	15056	4712	98	13606	3618	74	10399
20	700mA	J∠W [RM	5 x 4	83 x 66	4338	84	7273	4017	83	6543	3132	63	5527
			W	6 x 6	107 x 107	4957	96	3291	4552	94	3150	3466	69	2548

^{1 -} Lumen values are from photometric tests performed in accordance with IESNA LM-79-08. Data is considered to be representative of the configurations shown. Actual performance may differ as a result of end-user environment and application.

PROJECTED LUMEN MAINTENANCE

AMBIENT				¹ TM-21-11		Calculated L70
TEMP.	0	25,000	50,000	60,000	100,000	(HOURS)
25°C / 77°F	1.00	0.98	0.96	0.96	0.94	>696,000
40°C / 104°F	0.99	0.96	0.95	0.94	0.92	>565,000

ELECTRICAL DATA

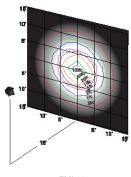
	NUMBER OF	DRIVE CURRENT	INPUT VOLTAGE	CURRENT	SYSTEM POWER	
# OF LEDS	DRIVERS	(mA)	(V)	(Amps)	(W)	
20	2	700mA	120	0.56	52	
20	2	TUUIIIA	277	0.26	52	

LUMINAIRE AMBIENT TEMPERATURE FACTOR (LATF)


AMBIENT TEMP	ERATURE	LUMEN MULTIPLIER
0°C	32°F	1.02
10°C	50°F	1.01
20°C	68°F	1.00
25°C	77°F	1.00
30°C	86°F	1.00
40°C	104°F	0.99
50°C	122°F	0.98

Use these factors to determine relative lumen output for average ambient temperatures from 0-50°C (32-122°F).

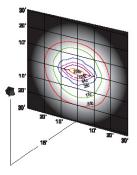
PHOTOMETRICS For additional photometric information and IES downloads, visit our web site at www.hubbelloutdoor.com



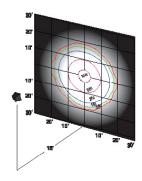
FML20 3x3 Narrow



FML20 4x4 Medium



FML20 5x4 Rectangular Medium



FML20 6x6 Wide

