DESCRIPTION

The Enterprise 22 industrial low-bay luminaire combines a round, faceted reflector with an injection-molded lens to provide an efficient, symmetrical beam pattern. U.L. listed and labeled for damp location. CSA Certified. The Enterprise 22 combines durable construction with precise optics for mounting heights below 20'. Perfect for warehouses, foundries, gyms, assembly areas, food processing plants and hangars.

Lumark

Catalog #	Туре			
Project				
Comments	Date			
Prepared by				

SPECIFICATION FEATURES

Construction

HOUSING: Heavy-duty, formed steel housing with an open air ballast for cooler operation is finished in a white polyester powder coat.

Electrical

BALLAST: High power factor ballast with class H insulation. Minimum starting temperature is -40°C (-40°F) for HPS and -30°C (-20°F) for MH. SOCKET: Mogul-base porcelain socket standard for HPS. For Metal Halide, protected socket standard, for use with "0" (Open) rated protected Metal Halide lamps only.

Optical

SEALED OPTICS: Enclosed and gasketed optics seal out dirt and other contaminants. REFLECTOR: Computer designed, faceted reflector provides maximum photometric performance. HANDS-FREE RELAMPING: Trunk latches secure the reflector to the housing, allowing toolless entry, while internal hangers hold reflector/refractor for hands-free relamping. LENS: 100% virgin UV stabilized acrylic refractor.

Mounting

Easy slide-on die-cast aluminum mounting box with tapped opening for 3/4" conduit.

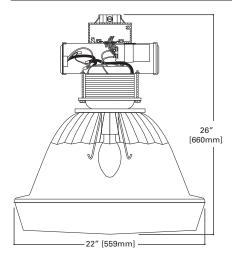


ENTERPRISE 22

70 - 450W High Pressure Sodium Pulse Start Metal Halide Metal Halide

ALUMINUM LOW-BAY

DIMENSIONS

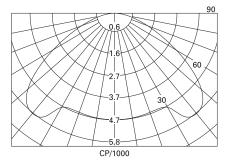






ADH082409 2015-12-02 10:26:09

_




HPEP-R22-250-MT-Q 250-Watt HPS

27,500-Lumen Clear Lamp	
-------------------------	--

	Effe	ctive fl	oor ca	vitv refle	ectance		20%								Degree	CP
rc	80%			70%			50%			30%			0	4793		
rw	70	50	30	10	70	50	30	10	50	30	10	50	30	10	5	4751
RCR															10	4695
1	75	72	69	67	73	70	68	65	67	65	63	64	63	61	15	4658
2	69	64	59	55	67	62	58	55	60	56	53	57	54	52	20	4687
3	63	56	51	46	61	55	50	46	53	48	45	51	47	44	25	4800
4	58	50	44	40	56	49	43	39	47	42	39	45	41	38	30	5139
5	53	44	38	34	51	43	38	33	42	37	33	40	36	32	35	5584
6	48	39	33	29	47	38	33	28	37	32	28	36	31	28	40	5757
7	44	35	28	24	43	34	28	24	33	27	24	32	27	23	45	5517
8	40	31	25	21	39	30	25	21	29	24	20	28	24	20	50	4862
9	37	28	22	18	36	27	21	18	26	21	17	25	21	17	55	3840
10	34	25	19	15	33	24	19	15	23	18	15	23	18	15	60	2763
															65	1966
Spacing Criterion 1.7												70	1388			
Zone	ie %Lamp Zoi		one	%Lamp										75	989	
0-30	1	4.6	0	-90	67.9										80	700
0-40	2	7.3	9	0-180	1.3										85	454
0-60	5	5.1	Т	otal	69.2										90	281

F				
ŀ	Powering	Busine	ess Wo	orldwide



contaminants)

STOCK SAMPLE NUMBER

Stock Sample #: FS25-NL

F

NOTES:

Series F=Enterprise

S=High Pressure Sodium M=Metal Halide P=Pulse Start Metal Halide

Lamp Type

Options not available with stock products. Order Accessories as separate items for field installation. Refer to standard ordering information to add options and accessories



Eator 1121 Highway 74 South Peachtree City, GA 30269 P: 770-486-4800

www.eaton.com/lighting

Lamp Wattage

40Q=400W and Quartz Restrike

258=250W (Canada, Triple-Tap Ballast)

408=400W (Canada, Triple-Tap Ballast)

. 25=250W

32=320W

35=350W

40=400W

Specifications and dimensions subject to change without notice