## Description

4 and 6-inch new construction mounting frame accepts 'install from below' fixture fittings securing ceiling location. Use to meet local code requirements where install from below housings must be supported directly by building structure.

Catalog #		Type
Project		
Comments		Date
Prepared by		

### **Specification Features**

### **Plaster Frame**

- Galvanized steel plaster frame with integral bar hanger receivers. Locking screws provide positive horizontal locking.
- Aperture accepts 'install from below'
   fixture fittings.
- Remote driver/junction box can be attached to mounting frame to facilitate electrical rough-in.

### **Bar Hangers**

- Captive preinstalled bar hangers adjust from 8-1/2" to 24" wide
- Pass thru allows shortening without removal.
- Captive nail penetrates standard and engineered lumber.
- Mounting flange levels platform with ceiling.

**HL6NCMF** 

 Integral clip attaches direction to tee grid.

### Compliance

 Can be used to meet local code requirements where install from below fixture fittings must be supported directly by building structure.

#### Warranty

One year limited warranty, consult website for details. www.cooperlighting.com



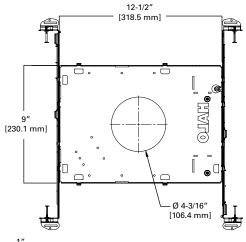
# HL4NCMF HL6NCMF


**HALO**<sup>TM</sup>

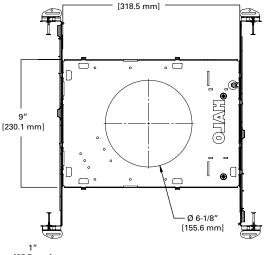
4" & 6"
New Construction
Mounting Frame

### **Dimensions**

## **HL4NCMF**



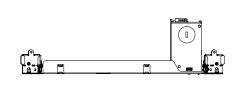


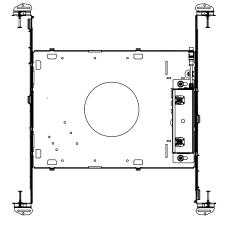


12-1/2"



# **Driver/Junction box mounting**





### Ordering Information

Ordering information			
Housing	Compatible Fixture Fittings		
<b>HL4NCMF</b> = 4" New Construction Mounting Frame	HLB4		
HL6NCMF = 6" New Construction Mounting Frame	HLB6		