Project	Catalog #	Туре	
Prepared by	Notes	Date	

**HALO** 

**Typical Applications** 


Flat Canless Round-to-Square New

2", 3", 4", 6", 8", & 12" Flat New Construction Mounting Frames for Round or Square Canless LED Downlights

Office • Healthcare • Hospitality • Institutional • Mixed-Use/Retail • Residential

**Construction Mounting Frames** 

(Does not have drywall collar)



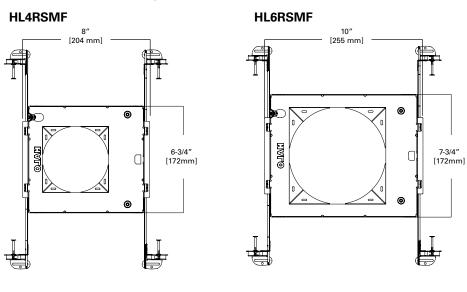
## Interactive Menu

- Order Information page 2
- Connected Systems
- Product Warranty

### **Top Product Features**

- Use in New Construction/Remodeling projects where round or square "install from below" canless LED downlights are installed
- · Knock-outs allow the frame to accept square fixtures
- · Reserve the fixture's location in the ceiling with 8" to 24" wide screw-locking hanger bars
- · Captive integrated thumbscrews hold HALO canless junction boxes to the frame during the rough-in phase
- Use to meet local code requirements where canless fixtures need to be supported by building structure

### **Dimensional and Mounting Details**







## **Order Information**

Mounting Frame	Compatible Canless HALO Fixtures (Sold Separately)
HL2RSMF = 2-inch Round-to-Square Canless New Construction Mounting Frame	HALO LCR2 = 2" Round LED Wall Wash and Downlight
HL3RSMF = 3-inch Round-to-Square Canless New Construction Mounting Frame	HALO HLA3 = 3" Slim Round Canless Adjustable HLB3 = 3" Slim Round Canless Downlight HLB3S = 3" Slim Square Canless Downlight LT3-DM = 3" Round Recessed Canless Downlight
HL4RSMF = 4-inch Round-to-Square Canless New Construction Mounting Frame	HALO   HLA4 = 4" Slim Round Canless Adjustable   HLA4 = 4" Slim Round Canless Adjustable   HLB4 = 4" Slim Round Canless Downlight (Including HLBE4, HLBSL4, HLBPH4, HLB4-WiZ)   HLB45 = 4" Slim Square Canless Downlight (W/ Round Cutout)   HLB45 = 4" Slim Round Recessed Canless Downlight   HLB45 = 4" Round Recessed Canless Downlight   RL4-DM = 4" Round Recessed Canless Downlight   RL4-DM = 4" Round Recessed Canless Downlight   RL4-DM = 4" Round Recessed Canless Downlight   RL4 = 4" Regressed Sloped Ceiling Canless Adjustable Downlight   CJB4 = 4" Round Itegrated JBox Downlight   ML4 = 4" Round Canless Wall Wash and Downlight   LCR4 = 4" Round LED Wall Wash and Downlight   HALO Housing   H245RICAT = 4" Remodel Housing   HALO Commercial   PR4R*   HC4R*
HL6RSMF = 6-inch Round-to-Square Canless New Construction Mounting Frame	HALO   HLB6 = 6" Slim Round Canless Downlight (Including HLBE6, HLBSL6, HLBPH6, HLB6-WiZ)   HLB65 = 6" Slim Round Recessed Canless Downlight   LT6-DM = 6" Round Recessed Canless Downlight   RL6-DM = 6" Round Recessed Canless Downlight   RL6-DM = 6" Round Recessed Canless Downlight   RL6-DM = 6" Round Recessed Canless Downlight   RL6-G = 6" Round Recessed Canless Downlight   RL6 = 6" Round Recessed Adjustable Canless Gimbal   RLS6 = 6" Round Integrated JBox Downlight   LCR6 = 6" Round LED Wall Wash and Downlight   HALO Commercial   PR6R*
HL8RSMF = 8-inch Round-to-Square Canless New Construction Mounting Frame	HALO HLB8 = 8" Slim Round Canless Downlight LCR8 = 8" Round LED Wall Wash and Downlight
HL12RSMF = 12-inch Round-to-Square Canless New Construction Mounting Frame	HALO HLB12 = 12" Slim Round Canless Downlight

## **Product Specifications**

#### **Mounting Frame**

- Galvanized steel mounting frame with offset aperture and integral bar hanger receivers
- Locking screws provide positive horizontal locking
- Captive thumbscrews provide toolless attachment of the fixture's remote driver / junction box to the mounting frame for wiring during rough-in phase
- Corner knock-outs allow the frame to accept square fixtures. (Cannot revert to round after the knock-outs are removed.)

#### **Bar Hangers**

- GOT NAIL! Gen 3 bar hangers adjust from 8" to 24" wide
- Pass thru feature allows shortening without removal
- Captive nail penetrates standard and engineered lumber
- Mounting flange levels platform with ceiling
- Integral clip attaches directly to tee-bar.

#### Compliance

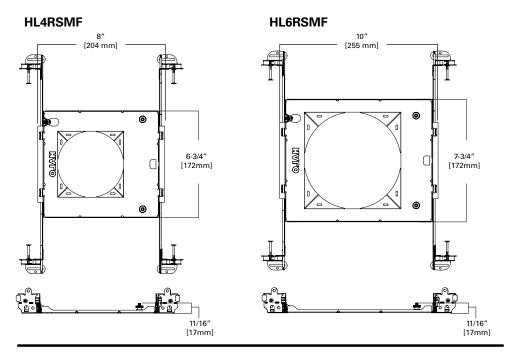
 Can be used to meet local code requirements where install from below fixture fittings must be supported directly by building structure

#### Warranty

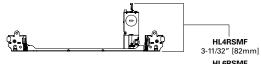
 One year limited warranty, consult website for details. www.cooperlighting.com/legal



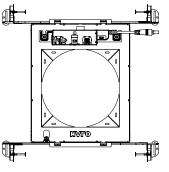
# **Dimensional and Mounting Details**



Remote driver / junction box attached



HL6RSMF 3-11/32" [82mm]





© 2023 Cooper Lighting Solutions All Rights Reserved. Specifications and dimensions subject to change without notice.