Project	Catalog #	Туре	
Prepared by	Notes	Date	



HALO

HLS Series

Round LED Low Profile Surface Mount Fixture

Typical Applications

Residential

Interactive Menu

- Order Information page 2
- Product Specifications page 3
- Energy Data page 3
- Photometric Data page 4
- · Product Warranty

Product Certification











Refer to ENERGY STAR® Certified Products List.

Can be used to comply with California Title 24 High Efficacy requirements.

Certified to California Appliance Efficiency Database under JA8.

Product Features

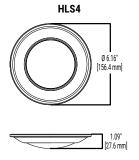


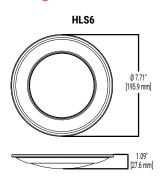


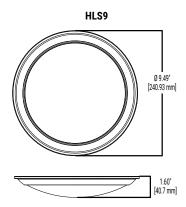
Top Product Features

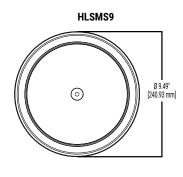
- · Below the ceiling installation, no clips or plates needed
- Installs in many 3-1/2" and 4" ceiling junction and pancake boxes
- · 3000K, 4000K, or 5000K fixed CCT, CRI value 90+
- Dimmable down to 10%
- · Wet location listed
- · Motion Sensor option available

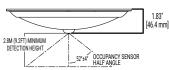
Dimensional and Mounting Details













HALO HLS Series

Order Information

SAMPLE ORDER NUMBER: HLS6099301EWH-12BP

4-inch Models	Lumens	CRI / CCT	Driver	Finish	Packaging	Compliance
4-inch Models	Lumens	CRI / CCT	Driver	Finish	Packaging	Compliance
HLS4 = 4" LED surface light	07 = 700 lumens (nominal)	930 = 90 CRI minimum, 3000K CCT 940 = 90 CRI minimum, 4000K CCT 950 = 90 CRI minimum, 5000K CCT	1E = 120V 60Hz, LE & TE phase cut 10% dimming	WH = matte white flange	-6BP = Qty 6 bulk pack (not for individual sale) -12BP = Qty 12 bulk pack (not for individual sale) ⁽¹⁾	[blank] = Compliant in all states besides California -CA = state of California compliant
Notes	Notes	Notes	Notes	Notes	Notes 1. Only available in 3000K.	Notes
6-inch Models	Lumens	CRI / CCT	Driver	Finish	Packaging	Compliance
6-inch Models	Lumens	CRI / CCT	Driver	Finish	Packaging	Compliance
HLS6 = 6" LED surface light	09 = 900 lumens (nominal)	930 = 90 CRI minimum, 3000K CCT 940 = 90 CRI minimum, 4000K CCT 950 = 90 CRI minimum, 5000K CCT	1E = 120V 60Hz, LE & TE phase cut 10% dimming	WH = matte white flange	-6BP = Qty 6 bulk pack (not for individual sale) -12BP = Qty 12 bulk pack (not for individual sale) ⁽¹⁾	[blank] = Compliant in all states besides California -CA = state of California compliant
Notes	Notes	Notes	Notes	Notes	Notes 1. Only available in 3000K.	Notes
				1		
9-inch Models	Lumens	CRI / CCT	Driver	Finish	Compliance	
9-inch Models	Lumens	CRI / CCT	Driver	Finish	Compliance	
HLS9 = 9" LED surface light HLSMS9 = 9" motion sensor, LED surface light (2)	12 = 1200 lumens (nominal)	930 = 90 CRI minimum, 3000K CCT 940 = 90 CRI minimum, 4000K CCT	1E = 120V 60Hz, LE & TE phase cut 10% dimming	WH = matte white flange	[blank] = Compliant in all st besides California -CA = state of California co	
Notes 2. Damp location rated only	Notes	Notes	Notes	Notes	Notes	



HALO HLS Series

Product Specifications

Construction

· Stamped aluminum

- Precision engineered optic provides uniform luminance from a low-profile convex lens
- Removable lens for easy install from below

- · Backlit LED technology
- · Color Temperature options include: 3000K, 4000K or 5000K (4-inch and 6-inch only)
- 90 CRI is standard
- L70 at 50,000 hours projected in accordance with TM-21

Driver

- · Integral 120V 60Hz constant current driver provides virtually noise free operation.
- Continuous, flicker-free dimming from 100% to 10% with select leading or trailing edge 120V phase cut dimmers. See dimming guide.
- Dimming to 10% is best assured using dimmers with low end trim adjustment. Consult dimmer manufacturer for compatibility and conditions of use. (Note some dimmers require a neutral in the
- Inline electrical quick connect (provided) provides

Electrical Junction Box Mounting

- · HLS series may be used in compatible electrical junction boxes in direct contact with insulation including spray foam insulation
- · Install from below design
- · Suitable for installation in many 3-1/2" and 4" octagon and round electrical junction boxes.
- Compatible with compact (pancake) junction boxes
- Installer must ensure compatibility of fit, wiring and proper mounting in the electrical junction box. This includes all applicable national and local electrical and building coded NEMA LSD 57-2013

Compliance

- · UL Certified for US and Canada
- Wet Location listed (except for 9-inch motion sensor version)
- Suitable for use in clothes closets when installed in accordance with the NEC 410.16 spacing requirements.
- EMI/RFI emissions per FCC 47CFR Part 15B
- Contains no mercury or lead and RoHS compliant.
- Photometric testing in accordance with IES
- Lumen maintenance projections in accordance with IES LM-80-08 and TM-21-11.
- Can be used for State of California Title 24 high efficacy luminaire compliance
- Can be used for International Energy Conservation Code (IECC) and Washington State Energy Code high efficiency luminaire Compliance
- ENERGY STAR® Certified luminaire consult ENERGY STAR® Certified Product List

Warranty

Five year limited warranty, consult website for details. www.cooperlighting.com/warranty

Energy and Performance Data

HLS4				
Lumens	700			
Input Voltage	120V			
Input current	105mA			
Input Power	13W			
Efficiency	70.00%			
Inrush(A)	1.005			
THD	29%			
PF	>0.9			
Sound Rating	≤22DB			

HLS6					
Lumens	900				
Input Voltage	120V				
Input current	132mA				
Input Power	16W				
Efficiency	70.00%				
Inrush(A)	1.108				
THD	29%				
PF	>0.9				
Sound Rating	≤22DB				

HLS9					
Lumens	1200				
Input Voltage	120V				
Input current	145mA				
Input Power	17.5W				
Efficiency	70.00%				
Inrush(A)	1.3				
THD	29%				
PF	>0.9				
Sound Rating	≤22DB				

,					
HLSMS9					
Lumens	1200				
Input Voltage	120V				
Input current	150mA				
Input Power	17.5W				
Efficiency	70.00%				
Inrush(A)	1.1				
THD	29%				
PF	>0.9				
Sound Rating	≤22DB				

	CCT	Watts	lumens	LPW	CRI
HLS4079301EWH	3000K	12.2	765	62.7	93
HLS4079401EWH	4000K	12.3	780	63.4	92
HLS4079501EWH	5000K	12.4	790	63.7	93

	ССТ	Watts	lumens	LPW	CRI
HLS6099301EWH	3000K	15.4	925	60.1	93
HLS6099401EWH	4000K	15.4	945	61.4	92
HLS6099501EWH	5000K	15.6	970	62.2	93

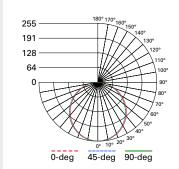
	ССТ	Watts	lumens	LPW	CRI
HLS9129301EWH	3000K	17.8	1245	69.9	94
HLS9129401EWH	4000K	18.0	1295	71.9	93
HLS9129501EWH	5000K	18.0	1310	72.8	94

	ССТ	Watts	lumens	LPW	CRI
HLSMS9129301EWH	3000K	17.7	1265	71.5	94
HLSMS9129401EWH	4000K	17.8	1330	74.7	93
HLSMS9129501EWH	5000K	17.8	1340	75.3	94



HALO HLS Series

Photometric Data



HLS4079301EWH -3000K

Spacing criterion:

(0-180) 1.26 | (90-270) 1.26 | (Diagonal) 1.38

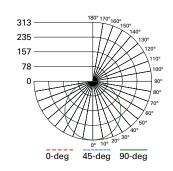
Beam Angle: 114° Field Angle: 170° Lumens: 765 Input Watts: 12.2 W Efficacy: 62.7 LPW UGR: 20

Test Report: P645599

Zonal Lumen	Lumens	% Lumens
0-30	198	25.9
0-40	326	42.6
0-60	580	75.8
0-90	765	100

TM-30-15	Rf = 95	
	Rg = 100	
CRI/CIE	Ra = 95.3	
	R9 = 61	





HLS6099301EWH -3000K

Spacing criterion:

(0-180) 1.26 | (90-270) 1.26 | (Diagonal) 1.38

Beam Angle: 144° Field Angle: 167° Lumens: 925 Input Watts: 15.4 W Efficacy: 60.1 LPW

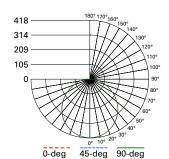
UGR: 21

Test Report: P645602

Zonal Lumen	Lumens	% Lumens
0-30	243	26.3
0-40	398	43.1
0-60	710	76.7
0-90	925	100







HLS9129301EWH -3000K

Spacing criterion:

(0-180) 1.26 | (90-270) 1.26 | (Diagonal) 1.38

Beam Angle: 113° Field Angle: 170° Lumens: 1245 Input Watts: 17.8 W Efficacy: 69.9 LPW

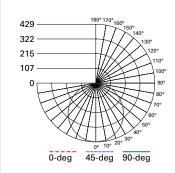
UGR: 20

Test Report: P645605

Zonal Lumen	Lumens	% Lumens
0-30	325	26.1
0-40	534	42.9
0-60	947	76.1
0-90	1245	100

TM-30-15	Rf = 95	
	Rg = 100	
CRI/CIE	Ra = 95.7	
CRI/CIE	R9 = 62	





HLSMS9129301EWH -3000K

Spacing criterion:

(0-180) 1.26 | (90-270) 1.26 | (Diagonal) 1.37

Beam Angle: 112° Field Angle: 172° Lumens: 1265 Input Watts: 17.7 W Efficacy: 71.5 LPW UGR: 20

Test Report: P645608


Zonal Lumen	Lumens	% Lumens
0-30	333	26.3
0-40	546	43.1
0-60	963	76.1
0-90	1265	100

TM-30-15	Rf = 95
	Rg = 100
CRI/CIE	Ra = 95.6
	R9 = 62



HALO HLS Series

Product Specifications




HLS4079301EWH-6BP HLS4079301EWH-12BP




HLS4079401EWH-6BP HLS4079401EWH-12BP




HLS4079501EWH-6BP HLS4079501EWH-12BP




HLS6099301EWH-6BP HLS6099301EWH-12BP




HLS6099401EWH-6BP HLS6099401EWH-12BP




HLS6099501EWH-6BP HLS6099501EWH-12BP




HLS9129301EWH




HLS9129401EWH




HLS9129501EWH



HLSMS9129301EWH



HLSMS9129401EWH



HLSMS9129501EWH