## ARROW/HART

# Construction grade isolated ground straight blade duplex receptacles

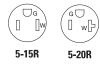
| Project Name:   | Prepared By: |
|-----------------|--------------|
| Project Number: | Date:        |
| Catalog Number: | Туре:        |



IG5362

#### Description

2-Pole, 3-Wire Grounding 15A 125V/AC; 20A 125V/AC NEMA 5-15, 5-20



#### **Design features**

- High impact- and chemical-resistant nylon face maintains receptacle integrity
- All terminal and mounting screws triple combination (slot/ Phillips/Robertson) head for maximum installer flexibility
- Automatic grounding system eliminates need for bonding jumper in grounded metal enclosures
- Extra long/wide mounting strap maintains assembly security and helps reach oversize cutouts

#### Table 1. Construction Grade Isolated Ground Duplex Receptacles, Back & Side Wire

| Catalog No. | Description  | Amps | Volts | Color Suffix            |
|-------------|--|------|-------|-------------------------|
| □ IG5262    | NEMA 5-15R IG Duplex Receptacle,<br>Back & Side Wire | 15   | 125   | GY, RD, RN,<br>V, W     |
| □ IG5362    | NEMA 5-20R IG Duplex Receptacle,<br>Back & Side Wire | 20   | 125   | BK, GY, RD, RN,<br>V, W |

Compliances, specifications and availability are subject to change without notice.



| Project Name:   | Prepared By: |
|-----------------|--------------|
| Project Number: | Date:        |
| Catalog Number: | Type:        |

#### Applications

Construction grade duplex receptacles are challenged on a daily basis to provide a consistent, reliable means of connectivity in a wide variety of environments including commercial office spaces. The breadth of Arrow Hart's line of straight blade receptacles provide solutions to all environments and applications. High impact and chemical resistant nylon faces withstand abuse to maintain structural integrity. The durable contact designs provide long life blade retention. Arrow Hart's line of construction grade isolated ground receptacles utilize our exclusive 0.030" solid brass, non-riveted, integral one-piece isolated grounding shunt system to assure ground integrity under the heaviest use and is designed to provide a dependable, long lasting user experience.

#### Table 2. Specifications

| Catalog No.                  | IG5262, IG5362 Series  |  |
|------------------------------|--|--|
| Device Type                  | Construction Grade Isolated Ground Duplex Receptacles  |  |
| Wiring Type                  | Back & side wire   |  |
| Testing & Code Compliance    | <ul> <li>cULus Listed to UL 498, file no. E15058</li> <li>UL verified to Federal Spec. WC-596G</li> <li>cULus certified to CSA spec C22.2, no. 42</li> <li>NOM certified</li> </ul>                    |  |
| Environmental Specifications | Flammability: Meets UL 94 requirements; V2 rated<br>Temperature Rating: -20°C to 70°C (-4°F to 158°F)  |  |
| Electrical Specifications    | Dielectric Voltage: Withstands 2000V per UL 498<br>Current Interrupting: Yes, at full-rated current<br>Temperature Rise: Max. 30°C (86°F) after 250 cycles of overload @ 200% of rated<br>current (DC) |  |
| Mechanical Specifications    | Terminal Accommodation: #14 - 10 AWG<br>Voltage Ratings: Permanently marked on device  |  |

#### Table 3. Materials

| Catalog No.     | IG5262, IG5362 Series              |
|-----------------|------------------------------------|
| Face            | Nylon                              |
| Base            | Nylon                              |
| Strap           | 0.040" thick steel                 |
| Auto Ground     | Brass staple                       |
| Line Contacts   | 0.030" thick 3-leaf brass          |
| Ground Contact  | 0.030" thick brass grounding shunt |
| Terminal Screws | #8-32 steel, brass plated          |
| Ground Screw    | #8-32 steel, zinc-plated (green)   |

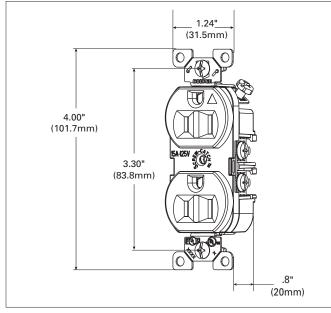
#### Table 4. Color Ordering Information

For ordering devices, include Cat. No. followed by the color code: BK (Black), GY (Gray)



### Construction grade isolated ground straight blade duplex receptacles

| Project Name:   | Prepared By: |
|-----------------|--------------|
| Project Number: | Date:        |
| Catalog Number: | Туре:        |



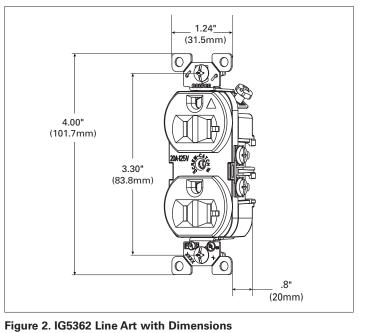


Figure 1. IG5262 Line Art with Dimensions

#### **Certifications & Compliances**



🖉 Parts are manufactured and designed in accordance with article 4 of the European Union's RoHS2 directive 2011/65/EU

🕋 Build-To-Spec Customizable Devices

Compliances, specifications and availability are subject to change without notice.

Electrical Sector 203 Cooper Circle Peachtree City, GA 30269 United States Eaton.com Cooperwiringdevices.com Electrical Sector Canada Operations 5925 McLaughlin Road Mississauga, Ontario, L5R 1B8 Canada EatonCanada.ca Coopervivingdevices.com Electrical Sector Mexico Operations Carr. Tilahepantla -Cuautitlan Km 17.8 s/n Col. Villa Jardin esq. Cerrada 8 de Mayo Cuautitlan, Mexico CP 54800 Mexico Eaton.mx Cooperwiringdevices.com

Eaton 1000 Eaton Boulevard Cleveland, OH 44122 United States Eaton.com

© 2014 Eaton All Rights Reserved Printed in USA Publication No. E125-0146-14 December 2014

Eaton is a registered trademark.

All other trademarks are property of their respective owners.

