



KT-LED15T8-48G-8CSJ-DX2 **T8 LED LAMP**

DESCRIPTION

15W T8 LED Lamp 3000/3500/4000/5000/6500K > 80 CRI High-Efficiency Single- or Double-ended Line Voltage Wiring

LAMP TYPE: Linear

BULB TYPE: T8 LED

BASE TYPE: G13 (Medium Bi-Pin)

WATTAGE: 15W

COLOR TEMPERATURE: 3000/3500/4000/5000/6500K

COLOR RENDERING INDEX (CRI): >80

WARRANTY: 5 Years

PRODUCT FEATURES

- · Replacement for conventional fluorescent lamp
- Single- or double-ended line voltage wiring
- Keystone Color Select technology (3000/3500/4000/5000/6500K)
- Instant startup
- Frosted glass lens eliminates pixelation
- Approximately 60% more energy-efficient than standard F32T8 lamps
- Environmentally friendly: No mercury used
- 135+ Lumens per Watt
- Operating temperature: -20°C/-4°F to 45°C/113°F
- Storage temperature: -30°C/-22°F to 60°C/140°F
- Operating humidity: 10–80%
- Integral driver (isolated) eliminates the need for external driver or ballast

COLOR SELECT (CCT) ADJUSTMENT

ELECTRICAL CHARACTERISTICS

12

- This fixture is equipped with field-adjustable Keystone Color Select technology.
- Adjustable CCT (3000/3500/4000/5000/6500K).
- Adjust dip switch to desired setting (preset to 4000K CCT).



| Input Voltage | Power Consumption | CCT* | Lumen Output | Efficacy | CRI | Beam Angle | Visible Light Area | Power Factor | THD | Input Current | Lifetime |
|------------------|----------------------|--------|-----------------|----------|-----|---------------|-----------------------|-----------------|------|---------------------------|------------|
| | | 3,000K | 2,050 | 136 lm/W | | | | | | | |
| | | 3,500K | 2,135 | 142 lm/W | | | | | | | |
| 120–277 Vac 60Hz | 15W | 4,000K | 2,200 | 146 lm/W | >80 | 240° | 325° | >0.9 | >20% | 125mA @120V 53mA @277V | 50,000 hrs |
| | | 5,000K | 2,200 | 146 lm/W | | | | | | | |
| | | 6,500K | 2,125 | 142 lm/W | | | | | | | |

* Preset to 4000K CCT; Color Uniformity: CCT (Correlated Color Temperature) range as per guidelines outlined in ANSI C78.377-2017





- Not compatible with Keystone AC emergency drivers: KT-EMRG-LED-5-500-AC, KT-EMRG-LED-5-500-AC/DF, KT-EMRG-LED-12-1200-AC, or KT-EMRG-LED-12-1200-AC /DF
- Not rated for use in Vapor Tight style fixtures
- Meets FCC Part 15, Class B
- 50,000+ hour lifetime
- DLC Listed
- UL Classified
- Lamp is dimmable when used with an appropriate dimming accessory (purchased separately). Contact Keystone for more details to find out what is best for the intended application.





KT-LED15T8-48G-8CSJ-DX2 T8 LED LAMP

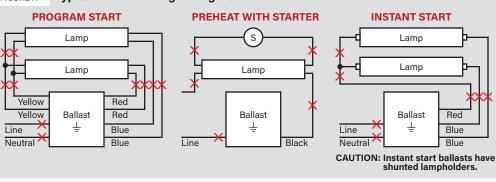
WIRING DIAGRAMS

WARNING: NOT COMPATIBLE WITH KEYSTONE AC EMERGENCY BACKUPS

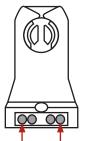
SINGLE-ENDED WIRING DIAGRAM

1. Cut all existing connections to ballast as shown below and remove ballast. See Figure A for typical ballast configurations. Note: Single-ended wiring requires non-shunted lampholders.

FIGURE A Typical Ballast Wiring Configurations



TYPICAL NON-SHUNTED LAMPHOLDER

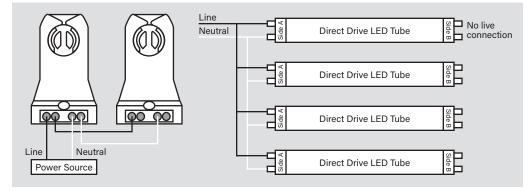


Connect wires directly to these terminals

CAUTION: FOR SINGLE-ENDED WIRING USE ONLY NON-SHUNTED LAMPHOLDERS.

For Single-ended wiring, do not install product in a fixture with shunted lampholders (found in all fixtures using instant start ballasts). If the current lampholders are shunted, remove them and replace them with non-shunted lampholders. Make new connections directly to terminals as indicated above. Keystone can provide any style replacement lampholders. Call us at 800-464-2680.

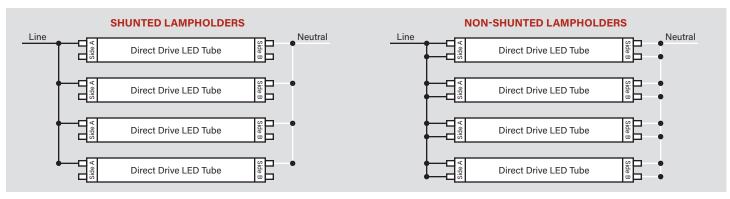
2. Rewire fixture as shown below.



DOUBLE-ENDED WIRING DIAGRAM

- 1. Cut all existing connections to ballast as shown below and remove ballast. See Figure A above for typical ballast configurations.
- 2. Re-wire fixture as shown below. For double-ended wiring, use either shunted or nonshunted lampholders.

NOTE: There should not be any exposed wires at the end of installation.







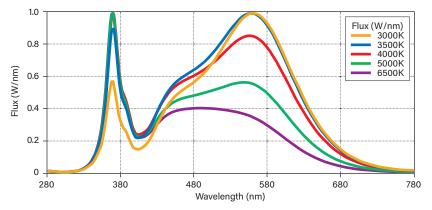


Page 3 of 3

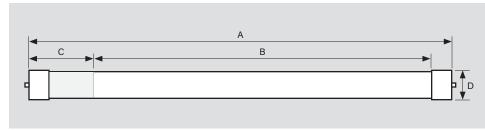
KT-LED15T8-48G-8CSJ-DX2 T8 LED LAMP

PHOTOMETRIC CHARACTERISTICS

SPECTRAL DISTRIBUTION



PHYSICAL CHARACTERISTICS



LAMP DIMENSIONS

| A (Body Length) | 47.20" |
|--------------------------|--------|
| B (Illuminated Length) | 44.00" |
| C (End Cap/Sticker Area) | 2.25" |
| D (Diameter) | 1.10" |

NOMINAL LENGTH: 48" BASE TYPE: G13 (Medium Bi-Pin)

| ORDERING INFORMATION | | | | |
|--|-----------------|--------------|-------------------|----------------|
| ORDER CODE | CARTON QUANTITY | UPC | EASY CODE | DLC PRODUCT ID |
| KT-LED15T8-48G-8CSJ-DX2 | 25 pcs | 843654140841 | QWC-62 | S-UD3RQB |
| | | | | |
| | | | | |
| CATALOG NUMBER BREAK | (DOWN | | | |
| KT-LED15 | T8-486 | G-8091 | -DY2 | |
| | | | DAL | |
| 1 2 3 | 4 5 | 6 7 8 9 | 10 | |
| 1 Keystone Technologies | | | | |
| 2 LED Lamp | | | | |
| | | | | |
| 3 Wattage | | | | |
| 3 Wattage 4 Lamp Type | | | | |
| • | | | | |
| 4 Lamp Type | | | | |
| 4 Lamp Type5 Nominal Length (Inches) | | | | |
| 4 Lamp Type 5 Nominal Length (Inches) 6 Glass Construction | | | | |
| 4 Lamp Type5 Nominal Length (Inches)6 Glass Construction7 CRI | | | 9 Color Select De | signation |