



KT-LED15T8-48GC-8XX-DX2/G2

T8 LED LAMP

DESCRIPTION

15W T8 LED | 3000-6500K | >82 CRI | High Efficiency | Single or Double-ended Wiring



BASE TYPE: G13 (Medium Bi-Pin)

WATTAGE: 15W

COLOR TEMPERATURE: 3000-6500K COLOR RENDERING INDEX (CRI): >82

WARRANTY: 5 Years

PRODUCT FEATURES

- Replacement for Conventional Fluorescent Lamp
- Single or Double-Ended Wiring
- 50,000+ Hour Lifetime
- Approximately 40% More Energy Efficient that Standard F32T8 Lamps
- Environmentally Friendly: No Mercury Used
- Instant Startup
- NSF listed: NSF/ANSI Standard 2: Food equipment, splash zone (component level—not for direct food zone without additional fixture considerations)
- Improved Lamp Durability with Shatterproof Coated Glass, designed to pass drop tests of 6' on hard surface
- DLC Listed
- Frosted Glass Lens Eliminates Pixelation

















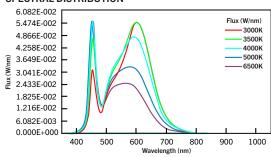
- UL Classified
- Operating Temperature: -20°C/-4°F to 45°C/113°F
- Storage Temperature: -40°C/-40°F to 70°C/158°F
- Operating Humidity: 35-80%
- THD 20%
- Integral Driver (Isolated), Eliminates the Need for External Driver or Ballast
- 125+ Lumens per Watt
- Meets FCC Part 15, Class B
- Compatible with Keystone AC Emergency Drivers: KT-EMRG-LED-5-500-AC, KT-EMRG-LED-5-500-AC/DF, KT-EMRG-LED-12-1200-AC, or KT-EMRG-LED-12-1200-AC /DF
- Lamp is dimmable when used with an appropriate dimming accessory (purchased separately). Contact Keystone for more details to find out what is best for the intended application.

PERFORMANCE SPECIFICATIONS

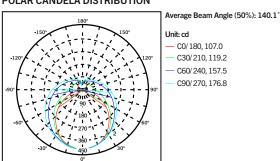
CATALOG NUMBER	INPUT VOLTAGE	WATTAGE	ССТ	LUMEN OUTPUT	EFFICACY	CRI	BEAM ANGLE	VISIBLE LIGHT AREA	POWER FACTOR	INPUT CURRENT
KT-LED15T8-48GC-830-DX2/G2			3000K	1,900	127 lm/W	>80.0	210	325	> 0.9	125mA @120V, 53mA @277V
KT-LED15T8-48GC-835-DX2/G2			3500K	1,900	127 lm/W					
KT-LED15T8-48GC-840-DX2/G2	120-277V 60Hz	15W	4000K	2,000	133 lm/W					
KT-LED15T8-48GC-850-DX2/G2			5000K	2,000	133 lm/W					
KT-LED15T8-48GC-865-DX2/G2			6500K	2,000	133 lm/W					

PHOTOMETRIC SPECIFICATIONS

SPECTRAL DISTRIBUTION



POLAR CANDELA DISTRIBUTION



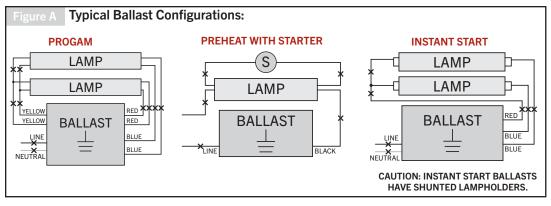




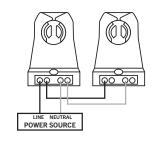
KT-LED15T8-48GC-8XX-DX2 /G2

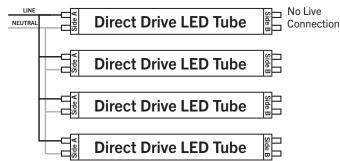
SINGLE-ENDED WIRING DIAGRAM

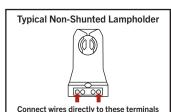
 Cut all existing connections to ballast as shown below and remove ballast. See Figure A for typical ballast configurations. Note: <u>Single-ended wiring requires non-shunted lampholders</u>.



2. Re-wire fixture as shown below.







CAUTION: For Singleended wiring use only non-shunted lampholders.

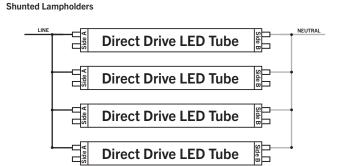
For Single-ended wiring, do not install product in a fixture with shunted lampholders (found in all fixtures using instant start ballasts). If the current lampholders are shunted, remove them and replace them with non-shunted lampholders. Make new connections directly to terminals as indicated above.

Keystone can provide any style replacement lampholders. Call us at 800-464-2680.

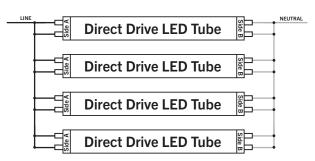
DOUBLE-ENDED WIRING DIAGRAM

- 1. Cut all existing connections to ballast as shown below and remove ballast. See Figure A above for typical ballast configurations.
- 2. Re-wire fixture as shown below. For Double-ended wiring, use either shunted or nonshunted lampholders.

Note: There should not be any exposed wires at the end of installation.



Nonshunted Lampholders



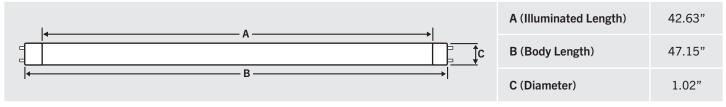




KT-LED15T8-48GC-8XX-DX2 /G2

PHYSICAL SPECIFICATIONS

LAMP DIMENSIONS



NOMINAL LENGTH: 48" BASE TYPE: G13 (Medium Bi-Pin)

ORDERING INFORMATION

ORDER CODE	PACK QTY.	UPC	EASY CODE
KT-LED15T8-48GC-830-DX2/G2	25	843654150055	RGG-26
KT-LED15T8-48GC-835-DX2/G2	25	843654150062	WBP-71
KT-LED15T8-48GC-840-DX2/G2	25	843654150079	LNS-41
KT-LED15T8-48GC-850-DX2/G2	25	843654150086	AHE-88
KT-LED15T8-48GC-650-DX2/G2	25	843654150093	QLB-60

CATALOG NUMBER BREAKDOWN

KT-LED15T8-48GC-8XX-DX2/G2

1 Keystone Technologies

- 2 LED Lamp
- 3 Wattage
- 4 Lamp Type
- 5 Nominal Length (inches)
- 6 Glass Coated
- 7 80 CRI
- 8 Color Temp.
- 9 Single or Double-Ended Wiring
- 10 Second Generation