

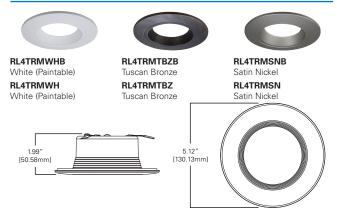


RL4 Series



- Up to 700 lumens (lumens per selected CCT and CRI)
- Use to replace 60W PAR16, 50W PAR20 or 40W R20 lamp
- 2700K, 3000K, 3500K, 4000K, 5000K Correlated Color Temperature (CCT)
- 90 CRI
- 8W 8.3W (Per CRI and CCT), 120V
- Halo matte white finish
- Push-N-Twist universal installation clips pre-installed
- · Compatible with most 4" recessed housings
- Dimmable to 5% with select dimmers
- Damp and wet location listed (shower rated)
- · Rated for IC, ICAT and may be used in Non-IC housings
- AIR-TITE[™] certified per ASTM-E283
- Diffusing, regressed lens
- Five-year limited warranty

RL4 Designer Trims (Order Separately)





A Savings are over the life of the Halo RL4 luminaire. Energy savings: \$383

Replacement lamp savings: \$166

Savings based on \$0.155 per kilowatt hour, average six hours use per day, 50,000 hours of lamp usage, and 60W PAR16 Halogen lamp lumen equivalent.

4" LED Retrofit Downlight



Ordering Information

Sample Number: **RL460WH930PK** Order Halo housing separately.

RL4 Models – 4" LED Retrofit Baffle - Trim 90 CRI

RL460WH927PK= 90 CRI, 2700K RL460WH930PK= 90 CRI, 3000K RL460WH935PK= 90 CRI, 3500K RL460WH940PK= 90 CRI, 4000K RL460WH950PK= 90 CRI, 5000K

LED Housings (Order Separately)

See Housing Compatibility, Page 12

Accessories (Order Separately)

RL4TRMSNB=Satin Nickel Trim Ring RL4TRMTBZB=Tuscan Bronze Trim Ring RL4TRMWHB=White Paintable Trim Ring HE26LED=Replacement screw base adapter (one included with unit)



HE26LED Edison Base Adapter for retrofit (included)

RL4 Energy Data	90 CRI
Max. Lumens (5000K)	600
Input Voltage	120V
Input Frequency	50/60 Hz
Input Power	8.0W - 8.3W (per CRI and CCT)
Input Current	0.075A - 0.0875A (Per input power)
Power Factor	>0.90
THD	<20%
EMI/RFI	FCC Title 47 CFR, Part 15, Class B (Consumer)
Sound Rating	Class A
Minimum Starting Temp	-30°C (-22°F)



Refer to ENERGY STAR® Certified Products List.

Can be used to comply with California Title 24 High Efficacy requirements. Certified to California Title 20 Appliance Efficiency Database. F349750

RL56 Series



- 600 Series: up to 671 lumens¹
 900 Series: up to 1100 lumens¹
 1200 Series: up to 1330 lumens¹
- 600 Series: use to replace 65W BR30 or 50W PAR30 lamp 900 Series: use to replace 75W PAR30 lamp 1200 Series: use to replace 90W BR40 lamp
- 2700K, 3000K, 3500K, 4000K, 5000K CCT²
- 90 CRI
- 600 Series: 7.2W 9.6W (per CRI and CCT), 120V
 900 Series: 13.5W, 120V
 1200 Series: 17.3W 18.0W (per CRI and CCT), 120V
- · Halo matte white finish
- Torsion springs pre-installed
- Optional Push-N-Twist universal installation two piece clips
- Compatible with most 5" and 6" standard and shallow recessed housings
- · Dimmable to 5% with select dimmers
- · Damp and wet location listed (shower rated)
- · Rated for IC, ICAT and may be used in Non-IC housings
- AIR-TITE™ certified per ASTM-E283
- · Diffusing, regressed lens
- Five-year limited warranty

1. Lumens per selected CCT and CRI 2. CCT - Correlated Color Temperature

RL56 Designer Trims (Order Separately)



RL56TRMWHB White (Paintable) RL56TRMWH White (Paintable)



RL56TRMTBZB Tuscan Bronze RL56TRMTBZ Tuscan Bronze

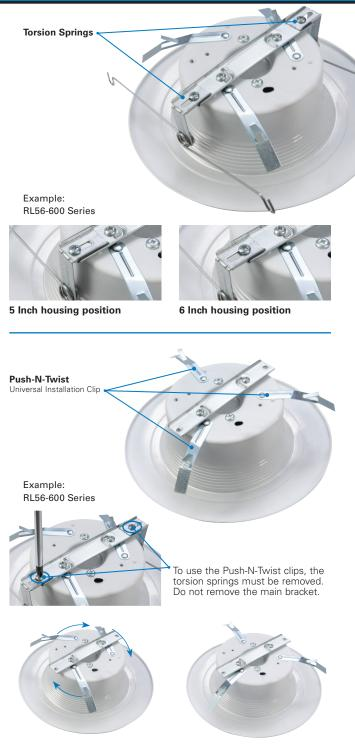


RL56TRMSNB Satin Nickel RL56TRMSN Satin Nickel



^A Savings are over the life of the Halo RL56 luminaire. Energy savings: \$430 Replacement lamp savings: \$100 Savings based on \$0.155 per kilowatt hour, average six hours use per day, 50,000 hours of lamp usage, and 65W BR30 Halogen lamp lumen equivalent.

5" / 6" LED Retrofit Downlight 600 and 900 Series



Once the torsion springs are removed, rotate the clips into position and install into the housing.

Ordering Information

Sample Number: **RL560WH6927** Order Halo housing separately.

RL56 600 Series – 5"/6" LED Retrofit Baffle - Trim

<u>90 CRI</u>

RL560WH6927= 90 CRI, 2700K RL560WH6930= 90 CRI, 3000K RL560WH6935= 90 CRI, 3500K RL560WH6940= 90 CRI, 4000K RL560WH6950= 90 CRI, 5000K

RL56 900 Series - 5"/6" LED Retrofit Baffle - Trim

90 CRI RL560WH9927= 90 CRI, 2700K RL560WH9930= 90 CRI, 3000K RL560WH9935= 90 CRI, 3500K RL560WH9940= 90 CRI, 4000K RL560WH9950= 90 CRI, 5000K

RL56 1200 Series – 5"/6" LED Retrofit Baffle - Trim

90 CRI RL560WH12927= 90 CRI, 2700K RL560WH12930= 90 CRI, 3000K RL560WH12935= 90 CRI, 3500K RL560WH12940= 90 CRI, 4000K RL560WH12950= 90 CRI, 5000K

LED Housings (Order Separately)

See Housing Compatibility, Page 13

Accessories (Order Separately)

RL56TRMSNB=Satin Nickel Trim Ring
 RL56TRMTBZB=Tuscan Bronze Trim Ring
 RL56TRMWHB=White Paintable Trim Ring
 OT400P=Oversize Flat White Metal Trim Ring, 6" I.D. x 9-1/4" O.D. (Ring slips behind RL56 ring in stepped configuration.)
 OT403P=Oversize White Plastic Trim Ring, 6" I.D. x 8" O.D. (Ring slips behind RL56 ring in stepped configuration.)

TRM690WH=Oversize Matte White Metal Trim Ring. Designed for RL56 ring to inset into oversize ring for an even (non-stepped) trim surface.
HE26LED=Replacement screw base adapter (one included with unit)



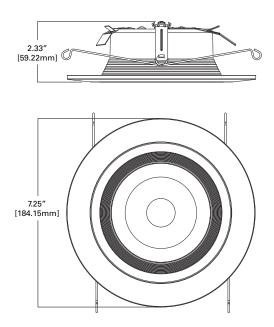


Can be used to comply with California Title 24 High Efficacy requirements. Certified to California Title 20 Appliance Efficiency Database. ERTIFIED

5" / 6" LED Retrofit Downlight 600, 900, 1200 Series

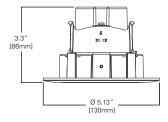
	600 Series	900 Series
RL56 Energy Data	90 CRI	90 CRI
Max. Lumens (4000K)	653	950
Input Voltage	120V	120V
Input Frequency	50/60 Hz	50/60 Hz
Input Power	7.2W - 9.6W (Per CRI and CCT)	13.5W
Input Current	0.15 A	0.15 A
Power Factor	>0.90	>0.90
THD	<20%	<20%
EMI/RFI	FCC Title 47 CFR, Part 15, Class B (Consumer)	FCC Title 47 CFR, Part 15, Class B (Consumer)
Sound Rating	Class A	Class A
Minimum Starting Temp	-30°C (-22°F)	-30°C (-22°F)

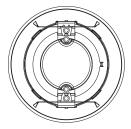
1200 Series
90 CRI
1330
120V
50/60 Hz
17.3W - 18.0W (Per CRI and CCT)
0.15 A
>0.90
<20%
FCC Title 47 CFR, Part 15, Class B (Consumer)
Class A
-30°C (-22°F)





- Adjustable Gimbal for accent, task, grazing and downlighting
 35° Tilt, up to 360° rotation
- Beam distribution options
 - NFL Narrow Flood (25°)
 - VWFL Very Wide Flood (80°)
- Up to 640 lumens (lumens per selected CCT and CRI)
- Use to replace 40W R40 lamp (VWFL), or 60W PAR16 (NFL), or 50W PAR20 lamp (NFL)
- 2700K, 3000K Correlated Color Temperature (CCT)
- 90 CRI
- 10.0W, 120V
- Halo matte white finish
- Compatible with most 4" recessed housings
- · Flexible mounting with friction blades
- Dimmable to 5% with select dimmers
- Damp location listed
- Rated for IC, ICAT and may be used in Non-IC housings
- Five-year limited warranty
- *Lumens per CCT and beam optic





Ordering Information

Sample Number: **RA406930WH** Order Halo housing separately.

RA4 Models - 4" LED Adjustable Gimbal

Very Wide Flood – VWFL Models RA406927WH= 90 CRI, 2700K RA406930WH= 90 CRI, 3000K Narrow Flood – NFL Models RA406927NFLWH= 90 CRI, 2700K RA406930NFLWH= 90 CRI, 3000K

LED Housings (Order Separately)

See Housing Compatibility, Page 12

Accessories

HE26LED=Replacement screw base adapter (one included with unit)

RA4 Energy Data	NFL	VWFL	
Max. Lumens (3000K)	640	615	
Input Voltage	120V		
Input Frequency	50/60 Hz		
Input Power	10W		
Input Current	0.85 A		
Power Factor	>0.90		
THD	<20%		
EMI/RFI	FCC Title 47 CFR, Part 15, Class B (Consumer)		
Sound Rating	Class A		
Minimum Starting Temp	-30°C (-22°F)		



^A Savings are over the life of the Halo RA4 luminaire. Energy savings: \$387 Replacement lamp savings: \$166 Savings based on \$0.155 per kilowatt hour, average six hours use per day, 50,000 hours of lamp usage, and 60W PAR16 Halogen lamp lumen enuivalent



90 CRI



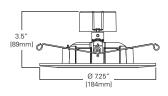
Refer to ENERGY STAR® Certified Products List. Can be used to comply with California Title 24 High Efficacy requirements. Certified to California Title 20 Appliance Efficiency Database.

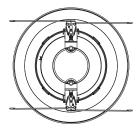
RA56 Series





- Adjustable Gimbal for accent, task, grazing and downlighting
 35° Tilt, up to 360° rotation
- Beam distribution options
 - NFL Narrow Flood (25°)
 - VWFL Very Wide Flood (80°)
- Up to 670 lumens (lumens per selected CCT, CRI and beam optic.)
- Use to replace 65W BR30 lamp (VWFL) or 50W PAR30 lamp (NFL)
- 2700K, 3000K Correlated Color Temperature (CCT)
- 90 CRI
- 10.0W, 120V
- Halo matte white finish
- Compatible with most 5" and 6" standard and shallow recessed housings
- Flexible mounting with torsion springs or friction clips (included)
- Dimmable to 5% with select dimmers
- Damp location listed
- · Listed use in IC, ICAT and may be used in Non-IC housings
- Five-year limited warranty





Ordering Information

Sample Number: **RA5606930WH** Order Halo housing separately.

RA56 Models – 5"/6" LED Adjustable Gimbal

Very Wide Flood - VWFL Models RA5606927WH= 90CRI, 2700K RA5606930WH= 90CRI, 3000K Narrow Flood - NFL Models RA5606927NFLWH= 90CRI, 2700K RA5606930NFLWH= 90CRI, 3000K

LED Housings (Order Separately)

See Housing Compatibility, Page 13

Accessories

HE26LED=Replacement screw base adapter (one included with unit)
RL56CLIP=Replacement kit of 5" and 6" Friction Clips for retrofitting into an
existing housing without torsion spring receiving brackets.
(One set of clips included with the unit.)
OT400P=Oversize Flat White Metal Trim Ring, 6" I.D. x 9-1/4" O.D.
(ring slips behind RA56 ring in stepped configuration)
OT403P=Oversize White Plastic Trim Ring, 6" I.D. x 8" O.D.
(ring slips behind RA56 ring in stepped configuration)
TRM690WH=Oversize Matte White Metal Trim Ring. Designed for RA56 ring
to inset into oversize ring for an even (non-stepped) trim surface.

Friction Clips

5" and 6" friction clips for retrofitting into an existing housing without torsion spring receiving brackets.



RA56 Energy Data	NFL	VWFL	
Max. Lumens (3000K)	640	670	
Input Voltage	120V		
Input Frequency	50/60 Hz		
Input Power	10W		
Input Current	0.85 A		
Power Factor	>0.90		
THD	<20%		
EMI/RFI	FCC Title 47 CFR, Part 15, Class B (Consumer)		
Sound Rating	Class A		
Minimum Starting Temp	-30°C (-22°F)		



^a Savings are over the life of the Halo RA56 luminaire. Energy savings: \$426

Replacement lamp savings: \$100

Savings based on \$0.155 per kilowatt hour, average six hours use per day, 50,000 hours of lamp usage, and 65W BR30 lamp lumen equivalent.



90 CRI



Refer to ENERGY STAR[®] Certified Products List. Can be used to comply with California Title 24 High Efficacy requirements. Certified to California Title 20 Appliance Efficiency Database.

RL4 / RA4 Housing Compatibility

RL4 and RA4 LED are rated for installation in 4″ HALO[®], All-Pro™ and other housings.

Halo LED ¹	H995ICAT, H995RICAT, H245ICAT, H245RICAT
Halo	H99ICAT, H99RTAT, H99TAT
Other Brands	The RL/RA Series is UL Certified for use with any 4" diameter recessed housing constructed of steel or aluminum with an internal volume that exceeds 62.3 in ³ in addition to those noted above.

1 Halo LED housings are non-screw base, high-efficacy code compliant.

H995ICAT

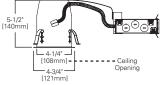
4" LED, IC, AIR-TITE, New Construction Housing



H995RICAT

4" LED, IC, AIR-TITE, Remodel Housing





H245ICAT

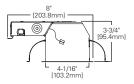
4" LED, Ultra-shallow, IC, AIR-TITE, New Construction Housing



H245RICAT

4" LED, Ultra-shallow, IC, AIR-TITE, Remodel Housing





Halo 5" LED ¹	H550ICAT, H550RICAT, E550ICAT, E550RICAT
Halo 6" LED ¹	H750ICAT, H750RICAT, H750T, H750RINTD010, H750TCP, H2750ICAT, H2750RICAT, E750ICAT, E750RICAT
Halo 5"	H5ICAT, H5RICAT, H5ICATNB, H5T, H5RT, H25ICAT, H25ICATNB, E5TAT, E5RTAT, H5TNB, E5TATNB, E5ICAT, E5RICAT, E5ICATNB
Halo 6"	H7ICAT, H7RICAT, H7ICT, H7RICT, H7ICATNB, H7ICTNB, H7T, H7RT, H7TNB, H7TCP, H7UICT, H7UICAT, H27ICAT, H27RICAT, H27T, H27RT, E7ICAT, E7RICAT, E27ICAT, E27RICAT, E7ICATNB, E7TAT, E7RTAT, E7TATNB, E27TAT, E27RICAT
Halo LED Retrofit	ML7BXRFK, ML7E26RFK
Other Brands*	The RL/RA Series is UL Certified for use with any 5"/6" diameter recessed housing constructed of steel or aluminum with an internal volume that exceeds 107.9 in ³ in addition to those noted above.

RL56 and RA56 LED are rated for installation in 5" and 6" HAL0 $^{\circ}$, All-Pro $^{\sim}$ and other housings.

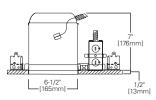
*When using RL56 torsion springs or with RA56 torsion springs for retrofit some housings will not have torsion spring receiver brackets –use Halo ML7RAB retrofit adapter band (order separately)

1 Halo LED housings are non-screw base, high-efficacy code compliant.

H750ICAT

6" LED, IC, AIR-TITE, Standard New Construction Housing

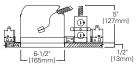




H2750ICAT

6" LED, IC, AIR-TITE, Shallow New Construction Housing

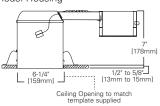




H750RICAT

6" LED, IC, AIR-TITE, Standard Remodel Housing





Cat No.	CRI	ССТ	Lumens	Power (W)	LPW
RL460WH927PK	92	2700	530	8.0	66
RL460WH930PK	90	3000	570	8.0	71
RL460WH935PK	92	3500	550	8.0	69
RL460WH940PK	92	4000	560	8.0	67
RL460WH950PK	92	5000	600	8.2	73
RL560WH6927	92	2700	630	8.7	72
RL560WH6930	91	3000	645	8.8	73
RL560WH6935	92	3500	650	8.9	73
RL560WH6940	92	4000	690	9.2	75
RL560WH6950	90	5000	715	8.9	80

RL4 and RL56 - 600 Series

RL56-600 Series Photometric*

F	RL560WH693	0	
Luminair	645		
Input watts		8.8	
LER (LER (LPW)		
	0-180	1.14	
Spacing Criteria	90-270	1.14	
ontenta	Diagonal	1.22	
Beam angle (degrees)		87.8	
Field angle	Field angle (degrees)		
Zonal lumen	Lumens	% Lumens	
0-30	240	37.2	
0-40	375	58.2	
0-60	577	89.4	
0-90	645	100	

RL56 - 900 SERIES

Cat No.	CRI	ССТ	Lumens	Power (W)	LPW
RL560WH9927	92	2700	940	12.6	75
RL560WH9930	91	3000	930	12.8	73
RL560WH9935	92	3500	940	12.7	74
RL560WH9940	90	4000	1000	13.2	76
RL560WH9950	90	5000	1015	12.9	79

RL56-900 Series Photometric*

RL560WH9830				
Luminair	Luminaire lumens 930			
Input	watts	12.8		
LER (LPW)	72.7		
	0-180	1.16		
Spacing Criteria	90-270	1.16		
ontenta	Diagonal	1.22		
Beam angl	e (degrees)	88.9		
	/ * · · · ·			
Field angle	e (degrees)	140		
Field angle Zonal lumen	e (degrees) Lumens	140 % Lumens		
Zonal lumen	Lumens	% Lumens		
Zonal lumen 0-30	Lumens 341	% Lumens 36.7		
Zonal lumen 0-30 0-40	Lumens 341 535	% Lumens 36.7 57.5		

- Downlight distribution
- Maximum spacing criteria
- Optimized design for general downlighting
- Exceeds 86% of light between 0-60° cone-of-light zone
- ENERGY STAR® and California Title 24 zonal and efficacy requirements
- *Additional photometric ies files available online.

RL56 - 1200 SERIES

Cat No.	CRI	ССТ	Lumens	Power (W)	LPW
RL560WH12927	90	2700	1230	17.3	71
RL560WH12930	90	3000	1240	17.6	70
RL560WH12935	90	3500	1280	17.7	72
RL560WH12940	90	4000	1330	18	74
RL560WH12950	90	5000	1325	17.4	76

RL56-1200 Series Photometric*

RL560WH12930			
Luminair	1240		
Input	17.6		
LER (70.5		
Spacing Criteria	0-180	1.16	
	90-270	1.16	
	Diagonal	1.22	
Beam angl	89.1		
Field angle	140.1		
Zonal lumen	Lumens	% Lumens	
0-30	454	36.6	
0-40	714	57.6	
0-60	1105	89.1	
0-90	1240	100	

	-				
Cat No.	CRI	ССТ	Lumens	Power (W)	LPW
RA406927WH	90	2700	600	10	60
RA406930WH	90	3000	615	10	62
RA5606927WH	90	2700	645	10	64
RA5606930WH	90	3000	670	10	67

RA4 and RA56 - Very Wide Flood Series

RA56 - Very Wide Flood Series Photometric*

RA5606930WH			
Luminair	670		
Input	10		
LER (67		
Spacing Criteria	0-180	1.24	
	90-270	1.24	
	Diagonal	1.3	
Beam angl	97		
Field angle	e (degrees)	147	
Zonal lumen	Lumens	% Lumens	
0-30	222	33%	
0-30 0-40	222 358	33% 53%	
0-40	358	53%	

^{*}Additional photometric ies files available online.

Cat No.	CRI	ССТ	Lumens	Power (W)	LPW
RA406927NFLWH	90	2700	640	10	64
RA406930NFLWH	90	3000	640	10	64
RA5606927NFLWH	90	2700	630	10	63
RA5606930NFLWH	90	3000	640	10	64

RA4 and RA56 - Narrow Flood Series

RA56 - Narrow Flood Series Photometric*

RA5606930NFLWH			
Luminair	640		
Input	10		
LER (LPW)		64	
Spacing Criteria	0-180	0.38	
	90-270	0.38	
	Diagonal	0.38	
Beam angl	21		
Field angle	e (degrees)	48	
Zonal lumen	Lumens	% Lumens	
0-30	542	85%	
0-40	590	92%	
0-60	627	98%	
0-90	640	100%	

*Additional photometric ies files available online.

Lighting Control Solution

Eaton dimmers offer versatile options to set the mood and reduce energy consumption. These compatible LED dimmers are ideal for both residential and light commercial applications and are compatible with decorator (screwless) style devices and wallplates. Refer to www.eaton.com for additional information.



Decorator (DAL06P)



Slide (SAL06P)



Toggle (TAL06P)



Eaton

1121 Highway 74 South Peachtree City, GA 30269 P: 770-486-4800 www.eaton.com/lighting

Canada Sales 5925 McLaughlin Road Mississauga, Ontario L5R 1B8 P: 905-501-3000 F: 905-501-3172

Our Lighting

Product Lines Halo Halo Commercial Portfolio IRiS RSA Metalux Corelite Neo-Ray Fail-Safe MWS Ametrix Shaper io Lumark McGraw-Edison Invue Lumière Streetworks AtLite Sure-Lites



Our Controls Product Lines

Greengate iLumin Zero 88 Fifth Light Technology iLight (International Only)

Eaton

1121 Highway 74 South Peachtree City, GA 30269 P: 770-486-4800 www.eaton.com/lighting

© 2017 Eaton All Rights Reserved Printed in USA Publication No. BR518044EN November 2017

Products, specifications and compliances are subject to change without notice.

Eaton is a registered trademark.

All other trademarks are property of their respective owners.