Project	Catalog #	Туре	
Prepared by	Notes	Date	



HALO

RL56 | LED 900 Series

5"/6" LED Recessed Retrofit Module-Trim

Typical Applications

Residential

Interactive Menu

- Order Information page 2
- Product Specifications page 3
- Photometric Data page 4
- Energy & Performance Data page 4
- Product Warranty

Product Certification













Refer to ENERGY STAR® Certified Products List.
Can be used to comply with California Title 24 High Efficacy requirements
Certified to California Appliance Efficiency Database under JA8.

Product Features

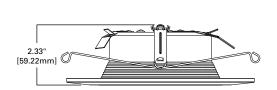


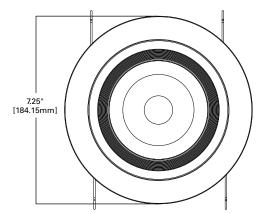


Top Product Features

- ENERGY STAR® certified
- · 90 CRI: 2700K, 3000K, 3500K, 4000K, or 5000K CCT
- · Lumens: 600, 900, 1200
- Retrofits existing 5 or 6" housings with screwbase adapter included"
- Use with 5 and 6" LED housings new construction and remodel"

RL56 Dimensions









HALO RL56 LED 900 Series

Order Information

SAMPLE ORDER NUMBER: RL560WH9927-RL56TRMSNB

Complete unit includes a RL56 Baffle-Trim LED Module and a 5" or 6" compatible housing, ordered separately. Optional accessory designer trim ring ordered separately.

RL56 900 Series

Accessories (order separately)

RL56 900 Series	Accessories (order separately)
RL560WH9927= 5"/6" Retrofit Baffle - Trim LED Module, 90CRI, 2700K, Matte White RL560WH9930= 5"/6" Retrofit Baffle - Trim LED Module, 90CRI, 3000K, Matte White RL560WH9935= 5"/6" Retrofit Baffle - Trim LED Module, 90CRI, 4000K, Matte White RL560WH9940= 5"/6" Retrofit Baffle - Trim LED Module, 90CRI, 4000K, Matte White RL560WH9950= 5"/6" Retrofit Baffle - Trim LED Module, 90CRI, 5000K, Matte White	RL56TRMSNB= 5/6" Satin Nickel Trim Ring, Baffle RL56TRMWHB= 5/6" White Paintable Trim Ring, Baffle RL56TRMWHB= 5/6" Matte Black Trim Ring, Baffle RL56TRMSNB= 5/6" Matte Black Trim Ring, Baffle RL56TRMSNB= 5/6" Satin Nickel Trim Ring RL56TRMSNB= 5/6" Tuscan Bronze Trim Ring RL56TRMSH= 5/6" White Paintable Trim Ring RL56TRMWH= 5/6" White Paintable Trim Ring RL56TRMWH= 5/6" Matte BlackTrim Ring OT400P= Oversize Flat White Metal Trim Ring 6" l.D. x 9-1/4" O.D. (ring slips behind RL56 ring, in stepped configuration) OT403P= Oversize White Plastic Trim Ring 6" l.D. x 8" O.D. (ring slips behind RL56 ring, in stepped configuration) TRM690WH= Oversize Matte White Metal Trim Ring. Designed for RL560 ring to inset into oversize ring for an even (non-stepped) trim surface HE26LED= Replacement screw base adapter (one included with unit)

Housing Compatibility

Compatible Halo LED Housings with LED luminaire connector (high-efficacy compliant)			
Halo LED 5-inch H550ICAT= 5" LED, Insulated Ceiling, Air-Tite, New Construction Housing H550RICAT= 5" LED, Insulated Ceiling, Air-Tite, Remodel Housing E550ICAT= 5" LED, Insulated Ceiling, Air-Tite, New Construction Housing E550RICAT= 5" LED, Insulated Ceiling, Air-Tite, Remodel Housing	Halo LED 6-inch H750ICAT= 6" LED, Insulated Ceiling, Air-Tite, New Construction Housing H750RICAT= 6" LED, Insulated Ceiling, Air-Tite, Remodel Housing H750RICAT= 6" LED, Non-IC, New Construction Housing H750RINT0010= 6" LED, Non-IC, New Construction/Remodel Chicago Plenum Housing H750ICAT= 6" LED, Non-IC, New Construction/Remodel Chicago Plenum Housing H750ICAT= 6" LED, Shallow, Insulated Ceiling, Air-Tite, New Construction (use with 691X, 694X, 696X trims only) H750RICAT= 6" LED, Insulated Ceiling, Air-Tite, New Construction Housing E750ICAT= 6" LED, Insulated Ceiling, Air-Tite, Remodel Housing		

Housing Compatibility

Halo LED Retrofit	Enclosures
Halo LED retrofit ML7BXRFK= 6" Retrofit Enclosure, Non-IC, BX Whip ML7E26RFK= 6" Retrofit Enclosure, Non-IC, E26 Screw base Interface	

Housing Compatibility

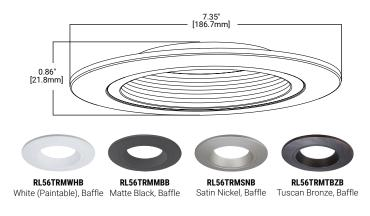
Compatible Halo Incandescent E26 Screwbase Housings			
Halo Standard Housings 5-inch	H7ICATNB= 6" Insulated Ceiling, Air-Tite New Construction Housing, No Socket Bracket		
H5ICAT= 5" Insulated Ceiling, Air-Tite New Construction Housing	H7ICTNB= 6" Insulated Ceiling, New Construction Housing, No Socket Bracket		
H5RICAT = 5" Insulated Ceiling, Air-Tite Remodel Housing	H7T= 6" Non-IC, New Construction Housing		
H5ICATNB= 5" Insulated Ceiling, Air-Tite New Construction Housing, No Socket Bracket	H7RT= 6" Non-IC, Remodel Housing		
H5T= 5" Non-IC, New Construction Housing	H7TNB= 6" Non-IC, New Construction Housing, No Socket Bracket		
H5RT= 5" Non-IC, Remodel Housing	H7TCP= 6" Non-IC, Chicago Plenum, New Construction/Remodel Housing		
H25ICAT = 5" Shallow, Insulated Ceiling, Air-Tite New Construction	H7UICAT= 6" Insulated Ceiling, Universal, Air-Tite, New Construction Housing		
H25ICATNB = 5" Shallow, Insulated Ceiling, Air-Tite New Construction, No Socket Bracket	H27ICAT = 6" Shallow, Insulated Ceiling, Air-Tite New Construction		
ESTAT = 5" Non-IC, New Construction Housing	H27RICAT= 6" Shallow, Insulated Ceiling, Air-Tite Remodel Housing		
ESRTAT = 5" Non-IC, Remodel Housing	H27T= 6" Shallow, Non-IC, New Construction Housing		
H5TNB= 5" Non-IC, New Construction Housing, No Socket Bracket	H27RT= 6" Shallow, Non-IC, Remodel Housing		
ESTATNB= 5" Non-IC, New Construction Housing, No Socket Bracket	E27ICAT= 6" Shallow, Insulated Ceiling, Air-Tite New Construction		
ESICAT= 5" Insulated Ceiling, Air-Tite New Construction Housing	E27RICAT = 6" Shallow, Insulated Ceiling, Air-Tite Remodel Housing		
ESRICAT = 5" Insulated Ceiling, Air-Tite Remodel Housing	E27TAT = 6" Shallow, Non-IC, New Construction Housing		
E5ICATNB= 5" Insulated Ceiling, Air-Tite New Construction Housing, No Socket Bracket	E27RTAT= 6" Shallow, Non-IC, Remodel Housing		
Halo Standard Housings 6-inch	E7ICAT = 6" Insulated Ceiling, Air-Tite New Construction Housing		
H7ICAT= 6" Insulated Ceiling, Air-Tite New Construction Housing	E7RICATE 6" Insulated Ceiling, Air-Tite Remodel Housing		
H7RICAT = 6" Insulated Ceiling, Air-Title New Constitution Housing H7RICAT = 6" Insulated Ceiling, Air-Title Remodel Housing	E7ICATNB= 6" Insulated Ceiling, Air-Tite New Construction Housing, No Socket Bracket		
H7ICT= 6" Insulated Ceiling, New Construction Housing	E7TAT = 6" Non-IC, New Construction Housing		
H7RICT= 6" Insulated Ceiling, New Constitution Housing	E7RTAT= 6" Non-IC, Remodel Housing		
17 MOT - 0 managed beaming, hemodel ribusing	E7TATNB= 6" Non-IC, New Construction Housing, No Socket Bracket		

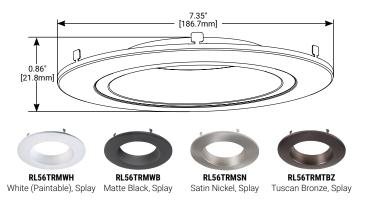
RL56 Series LED Retrofit is UL Classified for retrofit in the follow 5/6" recessed housings:
The RL Series LED light module - trim combination is UL Certified for use with any 5"/6" diameter recessed housing constructed of steel or aluminum with an internal volume that exceeds 107.9 in 3 in addition to those noted above.



HALO RL56 LED 900 Series

Designer Trim Dimensions





Energy Data

RL56 Series (Values at non-dimming line voltage)			
Minimum Starting Temp: -30°C (-22°F)			
EMI/RFI: FCC Title 47 CFR, Part 15, Class B (Consumer)			
Sound Rating: Class A			
Input Voltage: 120V			
Power Factor: >0.90			
Input Frequency: 60Hz			
THD: <20%			
Input Power: 7.6W - RL560WH6827 7.3W - RL560WH6830, RL560WH6835, RL560WH6840 9.7W - RL560WH6927 8.7W - RL560WH6930, RL560WH6940 9.0W - RL560WH6935			
Input Current: 0.15A			
Maximum IC (Insulated Ceiling) Ambient Continuous Operating Temperature: 25°C (77°F)			
Maximum Non-IC Ambient Continuous Operating Temperature 40°C (104°F)			

Product and Photometric Data

RL56 - 900 Series

Cat No.	CRI	ССТ	Lumens	Power (W)	LPW
RL560WH9927	92	2700	940	12.6	75
RL560WH9930	91	3000	930	12.8	73
RL560WH9935	92	3500	940	12.7	74
RL560WH9940	90	4000	1000	13.2	76
RL560WH9950	90	5000	1015	12.9	79

RL56-900 Series Photometric*

RL560WH6930			
Lumina	930		
Inpu	12.8		
LER	72.7		
	0-180	1.16	
Spacing Criteria	90-270	1.16	
Ontena	Diagonal	1.22	
Beam ang	88.9		
Field ang	140		
Zonal lumen	Lumens	% Lumens	
0-30	341	36.7	
0-40	535	57.5	
0-60	829	89.1	
0-90	930	100	

^{*} Tested in accordance with IES LM63. Field results may vary.



HALO **RL56 LED 900 Series**

Product Specifications

Mechanical Module - Trim

- Module construction includes LED, heat sink, reflector, lens, baffle and trim ring
- Regressed baffle
- · Heat sink designed to conduct heat away from the LED keeping the junction temperatures below specified maximums, even when installed in insulated ceiling environments. L70 at 50,000
- Designer trim finish options (sold separately)
 - · White (Paintable) Trim Ring
 - · Satin Nickel Trim Ring
 - · Tuscan Bronze Trim Ring

Lens

- · Regressed lens
- · Impact-resistant polycarbonate
- · Convex form for lamp-like appearance
- High lumen transmission
- · Diffusing for even illumination

Mounting

- · Integral torsion springs and Push-N-Twist clips offer two mounting options
 - Torsion springs are pre-installed and adjust to fit 5" or 6" compatible housings
 - · Push-N-Twist universal installation clips are preinstalled and designed to fit 5" or 6" compatible housings

Housing Compatibility

See Housing Compatibility

LED

- Color Temperature (CCT)† Options:
 - 90 CRI: 2700K, 3000K, 3500K, 4000K, and 5000K
- Can be used to comply with California Title 24 High Efficacy requirements. Certified to California Appliance Efficiency Database under JA8.

LED Chromaticity

- A tight chromaticity specification ensures LED color uniformity, sustainable Color Rendering Index (CRI) and Correlated Color Temperature (CCT) over the useful life of the LED
- · LED chromaticity of 3 SDCM exceeds ENERGY STAR® color standards per ANSI C78.377- 2008
- · High color performance with R9 greater than 50
- · Every Halo LED is quality tested, measured, and serialized in a permanent record to register lumens, wattage, CRI and CCT
- · Halo LED serialized testing and measurement ensures color and lumen consistency on a per-unit basis, and validates long-term product consistency over time

Electrical

Power Connections

- LED connector is a non-screw base luminaire disconnect offering easy installation with the matching Halo 5" and 6" LED housings
- LED Connector meets California Title-24 high efficacy luminaire requirement for a non-screw base socket, and where required to qualify as a high efficacy luminaire
- The included E26 medium screw-base Edison adapter provides easy retrofit of incandescent housings (see Housing Compatibility)

Ground Connection

Separate grounding cable included on the module for attachment to the housing during installation.

LED Driver

- Dimmable driver is a 120 Volt, high efficiency, electronic power supply providing DC power to the
- Driver meets FCC 47CFR Part 15 EMI/RFI consumer limits for use in residential and commercial installations
- Driver features high power factor and low THD and has integral thermal protection in the event of over temperature or internal failure

Dimmina

- · Designed for continuous dimming capability to nominally 5% with many 120V Leading Edge (LE) and Trailing Edge (TE) Phase Control dimmers. (Dimmers with low end trim adjustment offer greater assurance of achieving 5% level.)
- Consult dimmer manufacturer for compatibility and conditions of use

Note: some dimmers require a neutral in the wallbox.

Warranty

Eaton provides a five year limited warranty on RL56

Compliance Labels

- · UL Certified 1598 Luminaire with Halo housings and others - see Housing Compatibility
- · UL Certified for Damp Location
- · IP56 Ingress Protection rated
- May be installed in housings in direct contact with insulation** and combustible material

Compliance

- Airtight certified per ASTM E283 (not exceeding 2.0 CFM under 75 Pascals pressure difference)
- 90 CRI: Can be used to comply with California Title 24 High Efficacy requirements. Certified to California Title 20 Appliance Efficiency Database.*
- 80 CRI: Can be used to comply with California Title 24 Non-Residential Lighting Controls requirements as an LED luminaire
- Can be used for International Energy Conservation Code (IECC) high efficiency luminaire compliance
- Can be used for Washington State Energy Code
- ENERGY STAR® Certified luminaire consult **ENERGY STAR® Certified Product List***
- EMI/RFI per FCC 47CFR Part 15 Class B Consumer limits, suitable for use in residential and commercial installations
- Contains no mercury or lead and RoHS compliant.
- · Photometric testing in accordance with IES LM-79
- Lumen maintenance projections in accordance with IES LM-80 and TM-21
- Suitable for use in closets. Compliant with NFPA 70, NEC Sec. 410.16 (A)(1) and 410.16 (C)(3).



HALO RL56 LED 900 Series

Lighting Facts


RL560WH9927

2700K Source



RL560WH9930

3000K Source



RL560WH9935

RL560WH9940

4000K Source



RL560WH9950

5000K Source

