Grounding Accessories


Telecommunications Main Grounding Bar


- Used as a central consolidation point for telecommunications and other low voltage systems within the room
- Typically located on wall or entry room where exterior ground enters building
- Kit includes:
 - 1 Grounding bar assembly
 - 6 #6 compression lugs

1 each - #2, 1/0, 2/0, 3/0 compression lugs 12 each - $\frac{1}{4}$ "-20 x $\frac{3}{4}$ " (19.0mm) SS4 hex bolts, hex nuts & lock washers

6 each - %"-16 x 1" (25.4mm) SS4 hex bolts, hex nuts & lock washers

• Material: Copper bar and SS4 wall brackets







Dimensional Data

A = 4" (101.6mm)

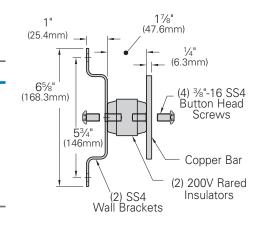
 $B = \frac{5}{8}$ " (15.8mm)

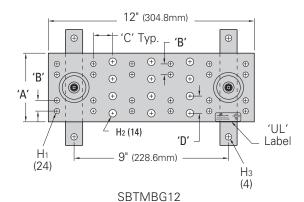
 $C = 1\frac{1}{4}$ " (31.7mm)

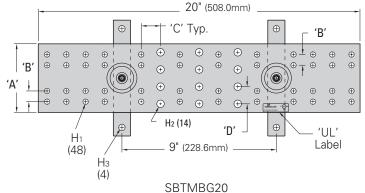
D = 1" (25.4mm)

H1 = $\frac{5}{16}$ " \emptyset (7.9 mm) H2 = $\frac{7}{16}$ " \emptyset (11.1 mm)

 $H_3 = \frac{3}{8} \% (9.5 \text{mm})$







| Part Number | Includes | Length | Wt./Ea. |
|----------------|-------------------------|-----------|-------------|
| | | in. (mm) | lbs. (kg) |
| SBTMGB12 | Grounding Bar Assy | 12" (305) | 4.7 (2.13) |
| SBTMGB12K | Bar Assy & Hardware Kit | 12" (305) | 7.7 (3.49) |
| SBTMGB20 | Grounding Bar Assy | 20" (508) | 7.1 (3.22) |
| SBTMGB20K | Bar Assy & Hardware Kit | 20" (508) | 10.1 (4.58) |

Grounding Accessories


Telecommunications Main Grounding Bar


- Used as a central consolidation point for telecommunications and other low voltage systems within the room
- Typically located on wall or entry room where exterior ground enters building
- Kit includes:
 - 1 Grounding bar assembly
 - 6 #6 compression lugs

1 each - #2, 1/0, 2/0, 3/0 compression lugs 12 each - $\frac{1}{4}$ "-20 x $\frac{3}{4}$ " (19.0mm) SS4 hex bolts, hex nuts & lock washers

6 each - %"-16 x 1" (25.4mm) SS4 hex bolts, hex nuts & lock washers

• Material: Copper bar and SS4 wall brackets







Dimensional Data

A = 4" (101.6mm)


 $B = \frac{5}{8}$ " (15.8mm)


 $C = 1\frac{1}{4}$ " (31.7mm)


D = 1" (25.4mm)

H1 = $\frac{5}{16}$ " \emptyset (7.9 mm) H2 = $\frac{7}{16}$ " \emptyset (11.1 mm)

 $H_3 = \frac{3}{8} \% (9.5 \text{mm})$







| Part Number | Includes | Length | Wt./Ea. |
|----------------|-------------------------|-----------|-------------|
| | | in. (mm) | lbs. (kg) |
| SBTMGB12 | Grounding Bar Assy | 12" (305) | 4.7 (2.13) |
| SBTMGB12K | Bar Assy & Hardware Kit | 12" (305) | 7.7 (3.49) |
| SBTMGB20 | Grounding Bar Assy | 20" (508) | 7.1 (3.22) |
| SBTMGB20K | Bar Assy & Hardware Kit | 20" (508) | 10.1 (4.58) |