SMOKE & CO COMBO ALARM

CAT. SC9120LBL









1 OYR BATTERY BACK-UP WITH LOCKED BATTERY DRAWER

9V lithium battery lasts 10 years under normal conditions. Battery drawer is shipped pre-locked so battery will not be discarded prematurely.

10YR CO SENSOR 10YR ALARM LIFE

SMOKE & CO COMBO

Electrochemical CO sensor; Ionization smoke sensor.

LATCHING ALARM INDICATOR

Remembers which unit initiated an alarm.

SILENCE FEATURE

Silences nuisance alarms.

END OF LIFE SIGNAL

Provides audible notice when alarm needs to be replaced after 10 years.









120V AC, 60Hz Wire-in with 9V Lithium Battery Backup-Locked Battery Drawer

Description:

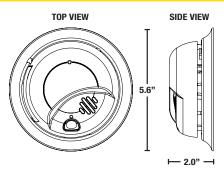
The BRK Brands, Inc. catalog no. SC9120LBL (model SC9120B) is a wire-in, 120V AC 60Hz single and/or multiple station smoke and CO alarm specifically designed for residential and institutional applications including sleeping rooms of hospitals, hotels, motels, dormitories and other multi-family dwellings as defined in standard NFPA 101. The SC9120LBL complies with UL217, UL2034, CSFM, NFPA 72, NFPA 720, HUD, FHA and other agencies that model their codes after the above agencies. They meet building codes where AC/DC with Silence smoke and CO alarms are required either separately or in combination. The alarms are interconnectable with up to 18 devices, of which 12 can be smoke alarms.

The BRK® SC9120LBL alarm features a dual ionization smoke sensing chamber and an electrochemical carbon monoxide sensor, an 85dB horn and a "silence" feature. This alarm features a 10 year battery backup. The battery drawer is shipped pre-locked so battery will not be discarded prematurely. Under normal conditions you should not have to replace the battery for the life of the alarm. "Intelligent Sensing Technology" system is designed to reduce nuisance alarms. "Latching Alarm Indication" remembers which unit initiated an alarm. When interconnected in a series, the unit that triggered the alarm rapidly flashes its red LED indicator. After the alarm condition subsides, the initiating unit will store in memory or "latch" the information and begin to flash the LED indicator 2 seconds on, 2 seconds off. The "Perfect Mount" system features a gasketless base and a mounting bracket that keeps the alarm secure over a wide rotation range to allow for true alignment. Other Contractor Preferred features include a dust cover to keep alarm clean during construction, keyhole slots in the mounting bracket eliminate the need to remove the electrical box screws



CAT. SC9120LBL







ARCHITECTURAL AND ENGINEERING SPEC

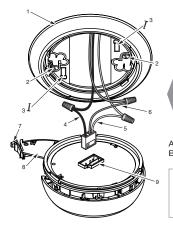
The combination smoke and CO alarm shall be a BRK Model SC9120B and shall provide at a minimum the following features and functions:

- An ionization smoke sensing chamber and an electrochemical CO sensor.
- Powered by 120V AC, 60Hz and have a monitored 9V 10YR battery backup and a solid state piezo horn rated at 85dB at 10 ft. and be capable of self restoring.
- The unit shall perform self diagnostic tests and issue a malfunction warning (three chirps) if the unit malfunctions.
- The unit shall have an "End of Life" signal. This signal should be capable of temporarily being silenced for up to 2 days. After about 2 days, the signal will resume. After about 2-3 weeks the signal cannot be silenced.
- A visual power-on indicator to confirm unit is receiving AC power or has switched to battery backup mode. Separate LED 's to indicate a smoke or CO alarm.
- The CO sensor is adjusted not to detect CO levels below 30 PPM and will not alarm when exposed to constant levels of 30 PPM for 30 days. It will alarm at the following levels: 400 PPM CO between 4 and 15 minutes, 150 PPM CO between 10 and 50 minutes and 70 PPM CO between 60 and 240 minutes.
- Two Latching features: Alarm Latch to easily identify initiating alarm after alarm condition has subsided. Low battery latch: to visually identify which unit is in low battery condition. Two Silence Features: Alarm Silence to temporarily silence nuisance alarms. Low Battery Silence to silence low battery chirp for up to 8 hours.
- 8. Two Locking features tamper resistant locking pins that lock battery drawer and/or alarm to mounting bracket. Battery drawer is shipped pre-locked so battery will not be discarded prematurely.
- The unit shall be capable of operating between 40°F (4°C) and 100°F (38°C) and relative humidity between 10% and 95%.
- 10. The unit shall have a plug in connector and be capable of interconnection of up to 18 alarms, 12 of which can be smoke alarms.
- 11. The unit shall at a minimum meet the requirements of UL217 and UL2034, CSFM, NFPA 72 and 720 and the ICC.

INSTALLATION OF ALARM

Installation of this smoke alarm must conform to all local electrical codes and Article 760 of the National Electrical Code (NFPA 70) and NFPA 72. Interconnected units must meet the following requirements: Total length of wire interconnecting units should be less than 1000 feet, be #18 gauge or larger and be rated at least 300V. It is recommended that all units be on the same fuse or circuit breaker. If local codes do not permit, be sure the neutral wire is common to both phases.

THE PARTS OF THIS SMOKE ALARM



- Mounting bracket
- Mounting Slots Locking Pins
- 3.
- Hot (Black) AC Wire
- Nuetral (White) AC Wire 6. Interconnect (Orange) Wire
- Battery Drawer Latch
- Battery Drawer Install 9V
- battery here Quick-Connect Plug
- Unswitched 120VAC 60 Hz source

(Maximum 12 Smoke Alarms)

To additional units: Maximum = 18 total

- Smoke /CO Alarm
- Ceiling or Wall
- Power Connector 4. Wire Nut
- 5. Junction Box 6. Neutral Wire (White)
- 7. Interconnect Wire (Orange)

678

8. Hot Wire (Black)

TECHNICAL SPECS

| Alarm Dimensions: | 5.6"dia. x 2.0"H |
|-----------------------------|--|
| Weight: | 8.5 oz |
| Operating Voltage: | 120V AC 60Hz w/ 9V lithium battery backup |
| Operating Current: | 0.09 amps (standby/alarm) |
| Temperature Range: | 40°F (4°C) to 100°F (38°C) |
| Humidity Range: | 10% to 95% relative humidity (RH) |
| Audio Alarm: | 85dB at 10 feet |
| Test/Silence: | Electronically simulates smoke or CO condition, causing the unit to alarm. Press and hold test/silence button. |
| Alarm Reset: | Automatic when smoke or CO clears |
| Interconnections: | Up to 18 units of First Alert or BRK Smoke, CO and Heat Alarms. Maximum of 12 smoke alarms. See user's manual for details. |
| Smoke Sensor: CO Sensor: | Dual Ionization Electrochemical |
| Indicator Lights/Sounds: | |

indicator Lights/Sou

AC Power: Constant Green LED DC Power: Intermittent Green LED Local Alarm: Red LED flashes rapidly

Remote Alarm: Red LED out.

Latching Alarm: Red LED flashes 2 sec. on/2 sec. off after local alarm Low Battery Latch: Green LED flashes on for 2 seconds, off for 2 seconds.


Listed to UL217 and UL2034 Standards Listina:

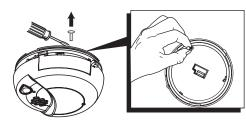
SHIPPING SPECS

| 011111111111111111111111111111111111111 | |
|---|----------------------------|
| Individual Carton Dimensions | 5.69"L x 2.25"W x 5.59"H |
| Weight | 0.63 lbs. |
| Cube | 0.04 ft3 |
| UPC | 0 29054 01537 2 |
| Master Carton Dimensions | 14.43"L x 6.19"W x 12.63"H |
| Master Pack | 12 |
| Weight | 8.1 lbs. |
| Cube: | 0.65 ft3 |
| I2of5: | 200 29054 01537 6 |
| Pallet Information | |
| Cases per Layer | 19 |
| Number of Layers: | 3 |
| Cases per Pallet: | 57 |
| Units per Pallet: | 684 |
| Cube: | 42.2 ft3 |
| Weight: | 527 lbs. |

TO UNLOCK THE BATTERY DRAWER

Score the area around the locking pin to break the seal. Insert a flathead screwdriver under the head of the locking pin or use a needle nose pliers to gently pry it out of the battery compartment lock. Discard battery.







©2014 BRK Brands, Inc. a Jarden Corporation Company (NYSE: JAH) 3901 Liberty Street Road Aurora, IL 60504-8122 All rights reserved

First Alert is a registered trademark of the First Alert Trust BRK is a registered trademark of BRK Brands, Inc.