

Date: Apr 22, 2024

CW LIGHTING, LLC 7701 West Little York Rd, Suite 300 HOUSTON TX 77040 Phone: (713) 690-9320

Phone: (713) 690-9320 Fax: (713) 690-4805

Job Name Elliott - Stock Luminaires - SF100-SCT-T CWL24-100713

> Bid Date Apr 22, 2024

Submittal Date Apr 22, 2024

Distributor: ELLIOTT - HOUSTON 7929 N Sam Houston Pkwy W Houston TX 77064 Date: Apr 22, 2024 Page 1/1



Transmittal

CW LIGHTING, LLC 7701 West Little York Rd, Suite 300

HOUSTON TX 77040

Phone: (713) 690-9320 From: MICHAEL THOMPSON

Project Elliott - Stock Luminaires - SF100-SCT-T

Quote# Location CWL24-100713

To **ELLIOTT ELECTRIC**

7929 N Sam Houston Pkwy W

SUITE 200

Houston TX 77064

Contact:

ATT	ΓACHED WE AR Drawings Prints Plans	E SENDING	☐ Sp	COPY OF THE FOLLOW ecifications ormation omittals	/ING ITEM: Other:
	ESE ARE TRANS Prior Approval Approval Approval as Sub Approval as Not	omitted	☐ Re☐ Co☐ Yo	submittal for Approval rrections ur Use view and Comment	Record Bids due on: Other:
	Туре	MFG SIGNIFY - STO	ONCO	Part SF100-SCT-T-G2-10-PCB-BZ	<u>.</u>

FF00009 Page 1/1

Elliott - Stock Luminaires - SF100-SCT-T Distributor: ELLIOTT - HOUSTON (Houston) Catalog Number: SF100-SCT-T-G2-10-PCB-BZ

Notes:

Type:

CWI 24-100713

Stonco

by (Signify

Floodlights

SlimFlood dual select

SF15/35/60/100/150/205/300



The **SlimFlood dual select** offers energy saving LED technology along with field selectable color and wattage. Versatile and stylish with seven different sizes to choose from, provides application flexibility for ground, wall or pole mounting installations. Ideal for sign lighting, building facades, security lighting, and general purpose floodlighting applications.

Qty:

Ordering guide

example: SF35-SCT-K-G2-10-PCB-BZ

Lumina SF		CCT S	СТ	Mounting T	Ge	G2	Voltage 10	Options]	Finish BZ]
SF15	SlimFlood S 15W	SCT	CCT Selectable (3000K, 4000K,	K Knucle Mount ¹	G2	Gen 2	10 120-347V	-	None ³ (SF15 only)	BZ Br	onze
SF35	SlimFlood DS 15-25-35W		5000K)	Y Yoke Mount ¹				PCB	Photocell ⁴		
SF60	SlimFlood DS 15-35-60W		·	(SF15, SF35, and SF60 only)					(SF35, SF60, SF100, SF150 only)		
SF100	SlimFlood DS 60-80-100W			S Slipfitter Mount ²							
SF150	SlimFlood DS 100-120-150W]		T Trunnion Mount ²							
SF205	SlimFlood DS 120-150-205W			(SF100, SF150, SF205, and				-	Photocell Ready,		
SF300	SlimFlood DS 205-255-300W			SF300 only)					Photocell sold separately as SFW205-300-PCB ⁵ (SF205 and SF300 only)		

- 1. Knuckle & Yoke mount options standard for SF15, SF35 and SF60 only.
- 2. Slipfitter & Trunnion mount options for SF100, SF150, SF205 and SF300 only.
- 3. Photocell option not available for SF15.
- 4. Photocell is included as standard for SF35, SF60, SF100, SF150 with an ON/OFF switch.
- 5. Photocell option can be purchased as a separate accessory for SF205 & SF300 use code SF205-300-PCB.

LED Wattage and Lumen Values

Ordering Guide	Color Temp. (K) ¹	Average System Wattage ³	Lumen Output ^{3,4}	Efficacy (LPW)
SF15	4000	15W ²	21751m	145
SF35	4000	15/25/35W	2370/3800/5075lm	145
SF60	4000	15/35/60W	2370/5320/8700lm	145
SF100	4000	60/80/100W	9540/12320/14800lm	145
SF150	4000	100/120/150W	15800/18240/21750lm	145
SF205	4000	120/150/205W	18600/22500/29725lm	145
SF300	4000	205/255/300W	31775/38250/43500lm	145

- 1. Color temperature factory setting is 4000K.
- 2. Wattage/Lumen Output factory setting set to mid power option.
- 3. SF15 is none wattage selectable.
- 4. Wattage and lumen output may vary by +/10% due to actual input voltage.
- $5.\ Lumen\,values\,based\,on\,photometric\,tests\,performed\,in\,compliance\,with\,IESNA\,LM-79.$





Elliott - Stock Luminaires - SF100-SCT-T Distributor: ELLIOTT - HOUSTON (Houston) Catalog Number:

SF100-SCT-T-G2-10-PCB-BZ

Notes:

Type:

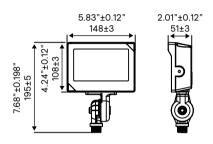
CWL24-100713

SF15/35/60/100/150/205/300

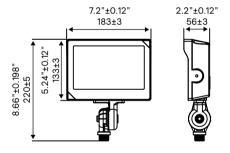
SlimFlood LED dual select 15-300W

Dimensions: 15-60W

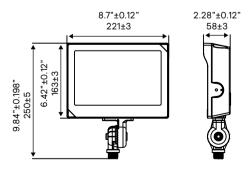
Knuckle



15W Knuckle Slim Flood 15W/3CCT/UN3/KN

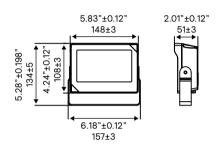


35W Knuckle Slim Flood 15-25-35W/3CCT/UN3/KN/PCB

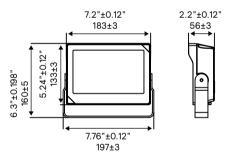


60W Knuckle Slim Flood 15-35-60W/3CCT/UN3/KN/PCB

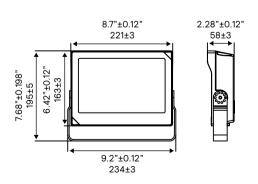
Yoke



15W Yoke Slim Flood 15W/3CCT/UN3/YK



35W Yoke Slim Flood 15-25-35W/3CCT/UN3/YK/PCB



60W Yoke Slim Flood 15-35-60W/3CCT/UN3/YK/PCB

Stonco_SlimFloodDS_SpecSheet 01/23 page 2 of 5

CW Lighting ouston, TX 77040 713.690.9320

Job Name: Elliott - Stock Luminaires - SF100-SCT-T Distributor: ELLIOTT - HOUSTON (Houston)

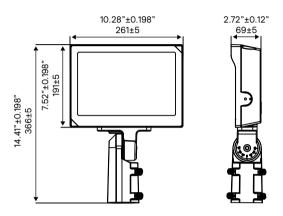
Notes:

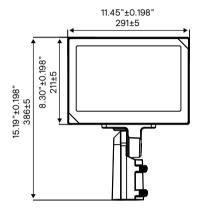
CWL24-100713


SF15/35/60/100/150/205/300

SlimFlood LED dual select 15-300W

Dimensions (cont'd): 100-150W

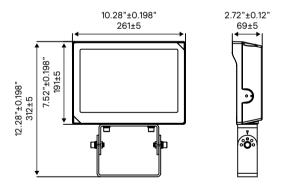




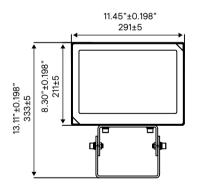


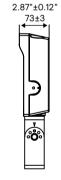
100W Slipfitter Slim Flood 60-80-100W/3CCT/UN3/SF/PCB

150W Slipfitter Slim Flood 100-120-150W/3CCT/UN3/SF/PCB



100W Trunnion Slim Flood 60-80-100W/3CCT/UN3/TN/PCB





150W Trunnion Slim Flood 100-120-150W/3CCT/UN3/TN/PCB

Stonco_SlimFloodDS_SpecSheet 01/23 page 3 of 5

CW Lighting Houston, TX 77040 713.690.9320

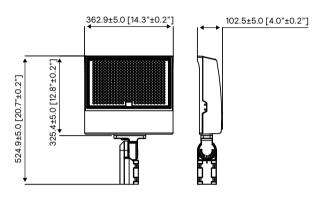
CWL24-100713



Elliott - Stock Luminaires - SF100-SCT-T Distributor: ELLIOTT - HOUSTON (Houston)

SlimFlood LED dual select 15-300W

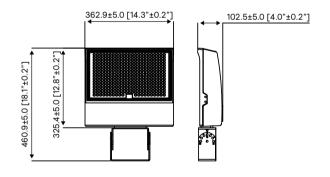
Dimensions (cont'd): 205-300W

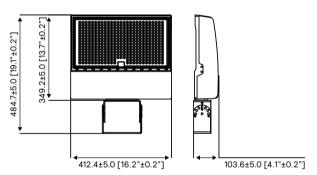


248.8±5.0 [4.3"±0.2"]

205W Slipfitter Slim Flood 120-150-205W/3CCT/UN3/SF

300W Slipfitter Slim Flood 205-255-300W/3CCT/UN3/SF





205W Trunnion Slim Flood 120-150-205W/3CCT/UN3/TN

300W Trunnion Slim Flood 205-255-300W/3CCT/UN3/TN

Stonco_SlimFloodDS_SpecSheet 01/23 page 4 of 5

Elliott - Stock Luminaires - SF100-SCT-T Distributor: ELLIOTT - HOUSTON (Houston)

Catalog Number:

SF100-SCT-T-G2-10-PCB-BZ

Notes:

Type:

CWL24-100713

SF15/35/60/100/150/205/300

SlimFlood LED dual select 15-300W

Specifications

Housing and Heat Sink

Single piece aluminum alloy die cast housing.

Mounting

Suitable for mounting within 4' (1.2m) of the ground.

Knuckle (K, see Ordering guide): Integral die cast Aluminum adjustable knuckle (K) with locking teeth and bolt to lock in aiming angle. Ships fully assembled, ready to install. Knuckle mount option standard for SF15, SF35 and SF60 only.

Yoke (Y, see Ordering guide): Integral structural steel adjustable Yoke (Y) for direct surface mounting, painted for resistance to corrosion, with bolt to lock in aiming angle. Ships fully assembled, ready to install. Yoke mount option standard for SF15, SF35 and SF60 only.

Trunnion (T, see Ordering guide): Integral structural steel adjustable trunnion (T) for direct surface mounting, painted for resistance to corrosion, with bolt to lock in aiming angle. Ships fully assembled, ready to install. Trunnion mount option for SF100, SF150, SF205 and SF300 only.

Slipfitter (S, see Ordering guide): Integral die cast Aluminum adjustable slipfitter (S) includes set screws for securing luminaire to tenon, with aiming angle markings and bolt to lock in aiming angle. Ships fully assembled, ready to install. Slipfitter mount option for SF100, SF150, SF205 and SF300 only.

Lens

15W - 150W Tempered glass lens 205W - 300W Polycarbonate lens

Light Engine

Composed of 3 main components: LED Module / Optical System / Driver. Electrical components are RoHS compliant.

Color Temperature

All luminaires are provided with three field selectable color temperature options: 3000K/4000K (Default)/5000K.

Wattage

SlimFlood dual select is provided with wattage field adjustable options.

SF15: 15W(Default); SF35: 15-25(Default)-35W; SF60: 15-35(Default)-60W; SF100: 60-80(Default)-100W; SF150: 100-120(Default)-150W; SF205: 120-150(Default)-205W; SF300: 205-255(Default)-300W.

Driver

Slim Flood dual select operates with a 120-347V; 50/60Hz Class 1 or Class 2 driver. All configurations operate with 0-10V dimming.

Other Integrated Features

Photocell: Included as standard for SF35, SF60, SF100, SF150 with an ON/OFF switch in the luminaire and can be purchased as a separate field installable accessory for SF205 & SF300 using code SF205-300-PCB.

Surge Protection: Each luminaire is provided as standard with surge protection. 15-60W: 2.5kV; 100-150W: 4kV; 205-300W: 6kV.

Beam Angle: 15-150W and 300W - 110°; 205W - 100°: Tolerance: +/-15%.

Finish

Fade and abrasion resistant powdercoat bronze finish (RAL 8019).

Certifications and Compliance

cULus Listed for Canada and USA. DLC 5.1 Premium. Entire luminaire is rated for operation in ambient temperature of -40° C (-40° F) up to $+50^{\circ}$ C ($+122^{\circ}$ F)

IP65 Rating

Entire luminaire including light engine and driver/ electrical compartment IP65 rated in all aiming positions including upward aiming floodlighting applications.

Limited Warranty

5-year limited warranty. See signify.com/ warranties for details and restrictions. Visit our eCatalog or contact your local sales representative for more information.

Predicted Lumen Depreciation Data

Ambient Temperature °C	L ₇₀ per TM21 ^{1,2}		
25°C	50,000hrs		

- 1. L_{70} is the predicted time when LED performance depreciates to 70% of initial lumen output.
- 2. Calculated per IESNA TM 21-11. Published L₇₀ hours limited to 6 times actual LED test hours.



© 2023 Signify Holding. All rights reserved. The information provided herein is subject to change, without notice. Signify does not give any representation or warranty as to the accuracy or completeness of the information included herein and shall not be liable for any action in reliance thereon. The information presented in this document is not intended as any commercial offer and does not form part of any quotation or contract, unless otherwise agreed by Signify

Signify North America Corporation 400 Crossing Blvd, Suite 600 Bridgewater, NJ 08807 Telephone: 855-486-2216

Signify Canada Ltd. 281 Hillmount Road, Markham, ON, Canada L6C 2S3 Telephone: 800-668-9008

All trademarks are owned by Signify Holding or their respective owners

www.stonco.com



Elliott - Stock Luminaires - SF100-SCT-T Distributor: ELLIOTT - HOUSTON (Houston)

Catalog Number:

SF100-SCT-T-G2-10-PCB-BZ

Notes:

Type:

CWL24-100713

Stonco Keene

by (s)ignify

Floodlighting

Slim Flood

SF15-SCT-K-G2-10-BZ SF15-SCT-Y-G2-10-BZ SF35-SCT-K-G2-10-PCB-BZ SF35-SCT-Y-G2-10-PCB-BZ SF60-SCT-K-G2-10-PCB-BZ SF60-SCT-Y-G2-10-PCB-BZ SF100-SCT-S-G2-10-PCB-BZ SF100-SCT-T-G2-10-PCB-BZ SF150-SCT-S-G2-10-PCB-BZ SF150-SCT-T-G2-10-PCB-BZ SF205-SCT-S-G2-10-BZ SF205-SCT-T-G2-10-BZ SF300-SCT-S-G2-10-BZ SF300-SCT-T-G2-10-BZ

INSTALLATION INSTRUCTIONS

IMPORTANT

Before assembling your fixture, please make sure that you carefully read through this instruction sheet.

- Proper grounding is required to ensure personal safety.
- Consider having your fixture installed by a qualified licensed electrician.
- Keep these instructions.

CAUTIONS

- 1. Do not use an electric generator to test LED fixtures.
- 2. Please abide by related country, regional and local law and regulations when install this fixture.
- 3. Please turn off the power before installation or maintenance.
- 4. Proper earth grounding is required to ensure safety.

NOTICE

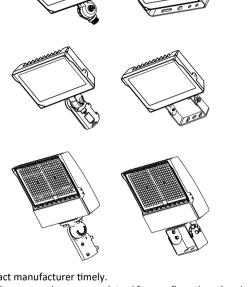
- 1. To avoid possibility of electrical shock or fire, the installation personnel must have professional electric knowledge.
- 2. Please wear gloves to avoid injury before installation.
- 3. If any smoke or spark of the wire happened, please turn off the power immediately and notify relevant personnel.

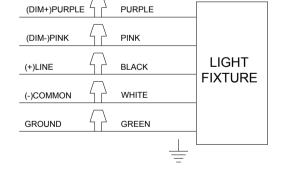
ATTENTION

- 1. Please check if there is any damage during shipping. If so, please contact manufacturer timely.
- 2. Please read the installation instruction carefully to check whether all the accessories are complete. After confirmation, then install the fixture according to installation steps.

WIRING

- Make sure that the mains voltage is appropriate and conforms with the luminaire driver.
- Connect fixture GROUND (green) wire to power supply GROUND (green) wire.
- Connect fixture WHITE wire to power supply (-) COMMON wire.
- Connect fixture BLACK wire to power supply (+)LINE wire.
- Connect fixture PURPLE wire to power supply DIM+ wire.
- Connect fixture PINK wire to power supply DIM- wire.





CONSULT A QUALIFIED ELECTRICIAN TO ENSURE CORRECT BRANCH CIRCUIT CONDUCTOR CONSULTER UN ÉLECTRICIEN QUALIFIÉ POUR VOUS ASSURER QUE LES CONDUCTEURS DE LA DÉRIVATION SONT ADÉQUATS

(s) ignify

© 2022 Signify Holding. All rights reserved. This document may be subject to change. No representation or warranty as to the accuracy or completeness of the information included herein is given and any liability for any action in reliance thereon is disclaimed. All trademarks are owned by Signify Holding or their respective owners.

2022 page 1 www.stonco.co

www.keene-lighting.com

400 Crossing Blvd, Suite 600 Bridgewater, NJ 08807 United States Telephone 855-486-2216 Signify Canada Ltd. 281 Hillmount Road, Markham, ON, Canada L6C 2S3 Telephone 800-668-9008

SF100-SCT-T-G2-10-PCB-BZ

Notes:

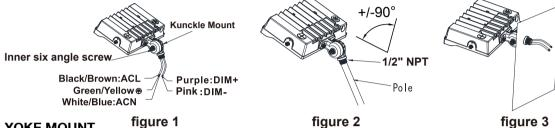
CWL24-100713

CW Lighting ouston, TX 77040 713.690.9320

KNUCKLE MOUNT

- 1. Take the fixture out of package;
- 2. Finish the wire connection according to the right mode of connection (pay attention to positive wire, negative wire, and ground wire), (figure 1).and then put wire into lamp pole; (figure 2)
- 3. Loosen screws; Adjust fixture angles as per actual demands and tighten screws later; Angles of the fixture is adjustable (pass the bracket through mounting surface, fix it with screws, then connect the wires as perproper wiring requirements).

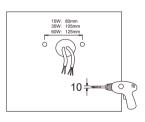
Notice: Adjustable angle is +/-90°(Figure 2)



YOKE MOUNT

Elliott - Stock Luminaires - SF100-SCT-T Distributor: ELLIOTT - HOUSTON (Houston)

- 1. Drill holes on the wall as shown. (Figure 4)
- 2. Knock the expansion bolts into the wall. (Figure 5)
- 3. Connect the fixture to the bracket and tighten the screws; connect the wires properly and put them into junction box.(Figure 5) Notice: Adjustable angle is +/-90°(Figure 6)





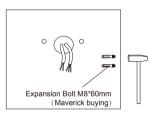


Figure 5

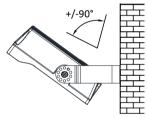


figure 6

SLIPFITTER MOUNT

- 1. Connect the wire correctly and put the wire into pole. Then fasten the locking bolts between slip fitter and the pole.(Figuer 7)
- 2. Loosen the fixing bolts and adjusting bolts, align the fixture to required angle. Tighten adjusting bolts and fixing bolts (provided) after the angle in confirmed. (Figure 8)

Notice: Adjustable angle is +/-90° (Figure 7)

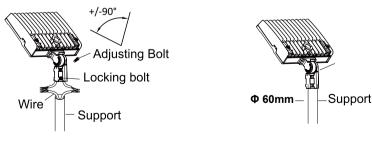


figure 7

Signify

© 2022 Signify Holding. All rights reserved. This document may be subject to change. No representation or warranty as to the accuracy or completeness of the information included herein is given and any liability for any action in reliance thereon is disclaimed All trademarks are owned by Signify Holding or their respective owners.

www.keene-lighting.com

Elliott - Stock Luminaires - SF100-SCT-T Distributor: ELLIOTT - HOUSTON (Houston)

Catalog Number:

SF100-SCT-T-G2-10-PCB-BZ

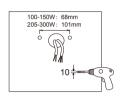
Notes:

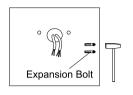
CWL24-100713

Type:

TRUNNION MOUNT

- 1. Drill holes on the wall as shown. (Figure 9)
- 2. Knock the expansion bolts (provided) into the wall. (Figure 10)
- 3. Connect the fixture to the bracket and tighten the screws; connect the wires properly.(Figure 11) Notice:Adjustable angle is +/-90°(Figure 11)





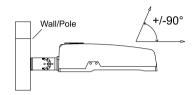


figure 9

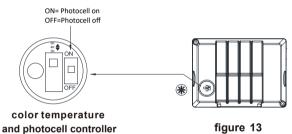
figure 10

figure 11

PHOTOCELL AND FUNCTION FOR 15-150W

15W 35W 60W 100W 150W(Integrate in the fixture)

 Open the metal plug and plastic plug counterclockwise with a screw driver (figure 12), then slide the switch up and down to adjust the power controller,CCT controller or photocell controller in your demand. (figure 13,14,16)





PRODUCT CODE SF15-SCT-K-G2-10-BZ SF15-SCT-Y-G2-10-BZ



PRODUCT CODE
SF35-SCT-K-G2-10-PCB-BZ
SF35-SCT-Y-G2-10-PCB-BZ
SF60-SCT-K-G2-10-PCB-BZ
SF60-SCT-Y-G2-10-PCB-BZ
SF100-SCT-S-G2-10-PCB-BZ
SF100-SCT-T-G2-10-PCB-BZ
SF150-SCT-S-G2-10-PCB-BZ
SF150-SCT-T-G2-10-PCR-B7

(s) ignify

© 2022 Signify Holding. All rights reserved. This document may be subject to change. No representation or warranty as to the accuracy or completeness of the information included herein is given and any liability for any action in reliance thereon is disclaimed. All trademarks are owned by Signify Holding or their respective owners.

22 page 2 www.stonco.co

www.keene-lighting.com

Signify North America Corporation 400 Crossing Blvd, Suite 600 Bridgewater, NJ 08807 United States Telephone 855-486-2216 Signify Canada Ltd. 281 Hillmount Road, Markham, ON, Canada L6C 2S3 Telephone 800-668-9008

Elliott - Stock Luminaires - SF100-SCT-T Distributor: ELLIOTT - HOUSTON (Houston) Catalog Number: SF100-SCT-T-G2-10-PCB-BZ

Notes:

Type:

CWL24-100713

PHOTOCELL AND FUNCTION FOR 205W & 300W

Attention: When the photocell function is required, it should be installed in the back of the fixture, please make sure to remove the shorting cap after installation, since if it is not removed, this will prevent photocell to work. Photocell is sold separately for 205W&300W. (figure 15)

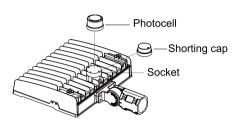


figure 15





figure 16

| PRODUCT CODE | SF205-SCT-S-G2-10-PCB-BZ | SF205-SCT-T-G2-10-PCB-BZ | SF300-SCT-S-G2-10-PCB-BZ | SF300-SCT-T-G2-10-PCB-BZ |

2. After adjusting the required conrol function, tighten the metal plug and the plastic plug clockwise. (figure 17)



PRODUCT CODE	POWER	CCT	PHOTOCELL	
SF15-SCT-K-G2-10-BZ	NA	- 3K=3000K 4K=4000K		
SF15-SCT-Y-G2-10-BZ	NA .		ON= Photocell on OFF=Photocell off	
SF35-SCT-K-G2-10-PCB-BZ	H=35W.M=25W.L=15W			
SF35-SCT-Y-G2-10-PCB-BZ	11-3300,101-2300,L-1300			
SF60-SCT-K-G2-10-PCB-BZ	H=60W,M=35W,L=15W			
SF60-SCT-Y-G2-10-PCB-BZ				
SF100-SCT-S-G2-10-PCB-BZ	H=100W.M=80W.L=60W			
SF100-SCT-T-G2-10-PCB-BZ	H=100VV,IVI=80VV,L=60VV			
SF150-SCT-S-G2-10-PCB-BZ	H=150W.M=120W.L=100W	5K=5000K		
SF150-SCT-T-G2-10-PCB-BZ	11-13000,101-12000,12-10000			
SF205-SCT-S-G2-10-PCB-BZ	H=205W.M=150W.L=120W			
SF205-SCT-T-G2-10-PCB-BZ	11-20300,101-13000,L-12000		1.	
SF300-SCT-S-G2-10-PCB-BZ	H=300W.M=255W.L=205W		*SOLD SEPARATELY	
SF300-SCT-T-G2-10-PCB-BZ	11-300 00,101-233 00,1-203 00			

(s) ignify

© 2022 Signify Holding. All rights reserved. This document may be subject to change. No representation or warranty as to the accuracy or completeness of the information included herein is given and any liability for any action in reliance thereon is disclaimed. All trademarks are owned by Signify Holding or their respective owners.

www.keene-lighting.com

Signify North America Corporation 400 Crossing Blvd, Suite 600 Bridgewater, NJ 08807 United States Telephone 855-486-2216 Signify Canada Ltd. 281 Hillmount Road, Markham, ON, Canada L6C 2S3 Telephone 800-668-9008