#### **DESCRIPTION**

The Halo Surface Mount LED Downlight (SMD) is an low profile surface mounting luminaire with a modern look and high performance. SMD4 (4") is designed for installation in many 3-1/2" and 4" square, octagon, or round junction boxes. Supply wire adapter with LED quick wiring connector included. The SMD4 may also retrofit in 4" aperture IC and Non-IC recessed housings.

Catalog #	Туре
Project	
Froject	
Comments	Date
Duamanad hu	
Prepared by	

#### SPECIFICATION FEATURES

#### HOUSING

- Non-electrically conductive polycarbonate frame.
- High impact diffuse polystyrene lens provides shielding to the light guide with no pixilation
- Stamped aluminum housing provides thermal cooling achieving L70 at 50,000 hours in IC and non-IC applications

#### **GASKETS**

 Closed cell gasket achieves restrictive airflow and wet location requirements without additional caulking

#### **OPTICS**

 Precision acrylic light guide organizes source flux into wide distribution with 1.2 – 1.4 spacing criteria useful for general area illumination

#### **LED**

- Mid power led array provide a uniform source with high efficiency and long life.
- Available in 90 CRI minimum, R9 greater than 50 and color accuracy within 3 SDCM provide color accuracy and uniformity

## **DRIVER**

- Integral 120V 50/60Hz constant current driver provides noise free operation.
- Continuous, flicker-free dimming from 100% to 5% with select leading or trailing edge 120V phase cut dimmers.
- Dimming to 5% is best assured using dimmers with low end trim adjustment. Consult dimmer manufacturer for compatibility and conditions of use. (Note some dimmers require a neutral in the wallbox.)
- Inline electrical quick connect and E26 adapter (provided) provides mains connections.

### MOUNTING/RETENTION

- Adjustable spider plate allows for quick installation into both junction boxes and recessed housings.
- Torsion springs or friction blades included

# ELECTRICAL JUNCTION BOX MOUNTING

- The SMD may be used in compatible electrical junction boxes in direct contact with insulation including spray foam insulation.
- Suitable for installation in many 3-1/2" and 4" square, octagon, and round electrical junction boxes.
- Surface mounting in a fire-rated ceiling using an appropriate fire rated electrical box.
   Note: Fire-rating is per the rating of the ceiling and applicable junction box, not the SMD.
- Installer must ensure compatibility of fit, wiring and proper mounting in the electrical junction box. This includes all applicable national and local electrical and building coded

## RECESSED HOUSING MOUNTING

 May be installed in IC recessed housings in direct contact with insulation

**Note:** Not for use in recessed housing in direct contact with spray foam insulation. Refer to NEMA LSD 57-2013.

## Friction Blade 4"

- Precision formed friction blades included
- For retrofit in 4" nominal housings
- Friction blade design allows the SMD to be installed in any position within the housing aperture (360 degrees)

## DESIGNER SKINS (SOLD SEPARATELY)

- SMD skins are accessory rings in both round and square. These skins attach to the SMD for a permanent finish. Refer to the SMD accessories specification sheet for details.
- Matte White (Paintable)
- Satin Nickel
- Tuscan Bronze

#### WARRANTY

 Five year limited warranty, consult website for details. www.eaton.com/lighting/legal

#### **COMPLIANCE**

- cULus listed / certified for use with Halo housings, classified for use with other's housings, see instruction sheet for conditions of acceptability.
- Wet and Damp Location listed, airtight per ASTM-E283
- Suitable for use in clothes closets when installed in accordance with the NEC 410.16 spacing requirements.
- EMI/RFI emissions per FCC 47CFR Part 15B
- Contains no mercury or lead and RoHS compliant.
- Photometric testing in accordance with IES LM-79-08
- Lumen maintenance projections in accordance with IES LM-80-08 and TM-21-11.
- Can be used for State of California Title 24 high efficacy luminaire compliance, reference the California Energy Commission Title 20 Appliance Efficiency Database for current listings.
- Can be used for International Energy Conservation Coe (IECC) and Washington State Energy Code high efficiency luminaire compliance





## **SMD4 Series**

4 inch Round and Square

SMD4R SMD4S

4" Surface Mount Downlight

Suitable for ceiling or wall electrical junction boxes

Suitable for 4" recessed housing retrofit

## **ENERGY DATA**

	Round	Square
Lumens (5000K models)	786	810
Input Power	9.7 W	10 W
Input Current	0.0811 A	0.0829 A
Efficiency	81 lm/W	81 lm/W
THD	13.3	13.2
Input Voltage	120V	
Frequency	50/60 Hz	
CRI	90 CRI	
Power Factor	0.99	
T Ambient	-30 - +40°C	
Sound Rating	Class A	









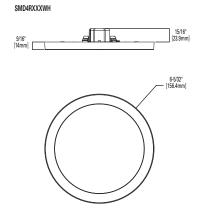


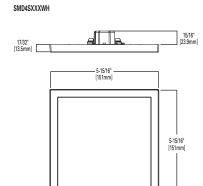




# **HALO**

## **DIMENSIONS**





# ORDERING INFORMATION

SAMPLE NUMBER: SMD4R6930WH=4" Round Surface Mount Downlight, 90CRI, 3000K Junction Box Installation: Order junction box separately, as supplied by others, to complete installation. Recessed Installation: Order Halo recessed housing separately to complete installation.

Models	Lumens	CRI / CCT	Finish	Accessories
SMD4R= 4" Round Surface Mount Downlight, 120V SMD4S= 4" Square Surface Mount Downlight, 120V	<b>6</b> =600 lumen series	927=90CRI, 2700K 930=90CRI, 3000K 935=90CRI, 3500K 940=90CRI, 4000K 950=90CRI, 5000K	WH=Mate White	Designer Trims SMD4RTRMSN=4" Round SMD Satin Nickel SMD4RTRMTBZ=4" Round SMD Tuscan Bronze SMD4RTRMWH=4" Round SMD White (paintable)
				SMD4STRMSN=4" Square SMD Satin Nickel SMD4STRMTBZ=4" Square SMD Tuscan Bronze SMD4STRMWH=4" Square SMD White (paintable)

# ACCESSORIES

# Designer Trims



SMD4RTRMWH

round, white (paintable)











## **HOUSING COMPATIBILITY**

The SMD4 is UL Listed in Halo and All-Pro recessed housings, and is UL Classified for use with any 4 inch diameter recessed housing constructed of steel or aluminum with an internal volume that exceeds 62.3 in<sup>3</sup> in addition to those noted below:

# Compatible Halo LED Housings with LED luminaire connector (high-efficacy compliant)

HALO	Recessed Can Size	Catalog Number	
LED	4"	H995ICAT, H995RICAT, H245ICAT, H245RICAT	

# Compatible Halo Incandescent E26 Screwbase Housings

HALO	Recessed Can Size	Catalog Number
IIALU	4"	H99ICAT, H99TAT, H99RTAT, E4ICATSB, E4TATSB, E4RTATSB

# Compatible All-Pro Incandescent E26 Screwbase Housings

ALL-PRO	Recessed Can Size	Catalog Number
ALL-F NU	4"	EI400ATSB, ET400ATSB, ET400RATSB

## **COMPATIBLE WITH EATON'S CROUSE-HINDS JUNCTION BOXES**



**TP316** for non-metallic cable 4" x 4" x 2-1/8" (102mm x 102mm x 54mm)



**TP317** for metal clad cable 4" x 4" x 2-1/8" (102mm x 102mm x 54mm)

- TP316 for non-metallic cable
- TP317 for metal clad cable
- UL Listed
- Suitable for two-hour fire-rated ANSI/UL 263 when properly installed in a fire-rated ceiling or wall
- Refer to www.crouse-hinds.com

## **COMPATIBLE WITH MANY OTHER JUNCTION BOXES\***



4" octagon light fixture/fan steel box 4" x 4" x 2-1/8" (102mm x 102mm x 54mm)



4" octagon steel box 4" x 4" x 1-1/2" (102mm x 102mm x 38mm)



4" square deep steel box 4" x 4" x 2-1/8" (102mm x 102mm x 54mm)



4" square standard steel box 4" x 4" x 1-1/2" (102mm x 102mm x 38mm)



4" round new work non-metallic light fixture/fan box 4" diameter x 2-3/16" (102mm x 56mm)



3-1/2" round new work non-metallic ceiling box 3-1/2" diameter x 2-3/4" (89mm x 70mm)



not the SMD.

3-1/2" round old work non-metallic box 4-1/4" O.D. flange, 3-1/2" I.D. x 2-5/8" (108mm O.D., 89mm I.D. x 67mm)



4" round surface mount box 4" diameter x 1-1/2' (102mm x 38mm) Requires SLD4RAD adapter



4" round new work non-metallic box with hanger bar assembly

4" diameter x 2-3/16" (102mm x 56mm)

\*This is a representative list of compatible junction boxes only. Information contained in this literature about other manufacturers' products is from published information made available by the manufacturer and is deemed to be reliable, but has not been verified. Eaton makes no specific recommendation on product selection and there are no warranties of performance or compatibility implied. Installer must determine that site conditions are suitable to allow proper installation of the mounting bracket in the box.

Surface mounting in a fire-rated ceiling using an appropriate electrical box

Note: Fire-rating is per the rating of the ceiling and applicable junction box,

offers a cost-effective alternative to fire-rated recessed housings.





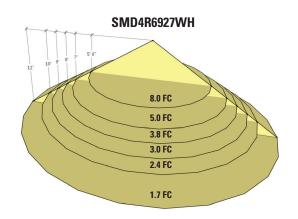
# **PHOTOMETRIC DATA**

SMD4R6927WH					
Luminair	690				
Input	9.5				
LER (	73				
	0-180	1.26			
Spacing Criteria	90-270	1.26			
	Diagonal	1.38			
Beam angl	e (degrees)	112			
Field angle	e (degrees)	162			
Max. C	andela	243			
Zonal lumen	Lumens	% Lumens			
0-30	187	27.2%			
0-40	306	44.5%			
0-40 0-60	306 542	44.5% 78.6%			

SMD4S6927WH					
Luminair	750				
Input	9.5				
LER (	79				
0	0-180	1.24			
Spacing Criteria	90-270	1.24			
	Diagonal	1.36			
Beam angl	e (degrees)	109			
Field angle	e (degrees)	162			
Max. C	andela	278			
Zonal lumen	Lumens	% Lumens			
0-30	207	27.6%			
0-40	336	44.9%			
0-60	589	78.6%			
0-90	750	100.00%			

Cat. No.	CRI	CCT	Lumens	Power (W)	LPW
SMD4R6927WH	93	2700	690	9.50	72.6
SMD4R6930WH	93	3000	700	9.70	72.2
SMD4R6935WH	94	3500	740	9.70	76.3
SMD4R6940WH	94	4000	760	9.80	77.6
SMD4R6950WH	91	5000	786	9.70	81.0
SMD4S6927WH	92	2700	750	9.50	78.9
SMD4S6930WH	92	3000	790	9.90	79.8
SMD4S6935WH	93	3500	740	9.90	74.7
SMD4S6940WH	93	4000	800	10.10	79.2
SMD4S6950WH	90	5000	810	10.00	81.0

Foot-candle Values at Nadir 0 degree Aiming Angle					
DD SMD4R6927WH SMD4S6927WH DIA (FT) (FC) (FC) (FT)					
5.5	8.0	9.2	16.3		
7	5.0	5.7	20.9		
8	3.8	4.3	23.8		
9	3.0	3.4	26.8		
10	2.4	2.8	29.7		
12	1.7	1.9	35.7		



DD = distance down to illuminated work plane FC = initial foot-candles at nadir DIA = diameter



Eaton 1121 Highway 74 South Peachtree City, GA 30269 P: 770-486-4800 www.eaton.com/lighting

Multiplier Table					
CCT Option	2700K	3000K	3500K	4000K	5000K
CCT Multipiler	1.00	1.014	1.042	1.083	1.083