3M[™] Wire Connector T/R+ (Tan/Red)





Canadian Standards Association Standard NO. 22.2 NO. 188-M1983 3M File NO. LR15503

Data Sheet

Application

Use a 3M™ Wire Connector T/R+ to electrically connect two or more conductor ends in a pigtail application and insulate the connection.

Wire

AWG Range: COPPER conductors only, No. 22 thru No. 8 solid and/or stranded (see wire matrix for specific wire combinations).

METRIC Range: COPPER conductors only, 0,5 mm² thru 6,0 mm² ridged (solid) and flexible (stranded).

Construction

Spring - Spring steel, corrosion resistant coating Insulator: - Flame retardant, polypropylene, tan and thermoplastic elastomer, red

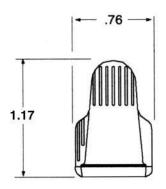
Weight

.0068 lbs. (3.1 g)

Performance Test

The following tests were performed to the specification of UL Standard 486C and CSA Standard C22.2 No. 188-M1983.

Static-Heating	Pass
Secureness	Pass
Pullout	Pass
Dielectric Voltage Withstand	Pass
Secureness-of-Insulation	Pass
Flammability	Pass



Other Tests:

per MIL-STD-1344A

Method 2005.1UV Exposure Pass
Per ASTM G-53-77 Salt Spray Pass

Fluid Immersion Test

Connectors were immersed in the following chemicals for seven days at 23°C±2°C with no affect on appearance or loss of material strength.

Typical Reagents and Materials From ASTM D 543-87 and MIL-STD-1344A

Acetic Acid

Acetone

Detergent Solution, Heavy Duty

Ethyl Alcohol (95%)

Ethyl Alcohol (50%)

Heptane

Hydrogen Peroxide Solution 28%

Methyl Alcohol

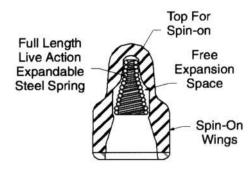
Sodium Hydroxide Solution

Mineral Spirit

Lubricating Oil

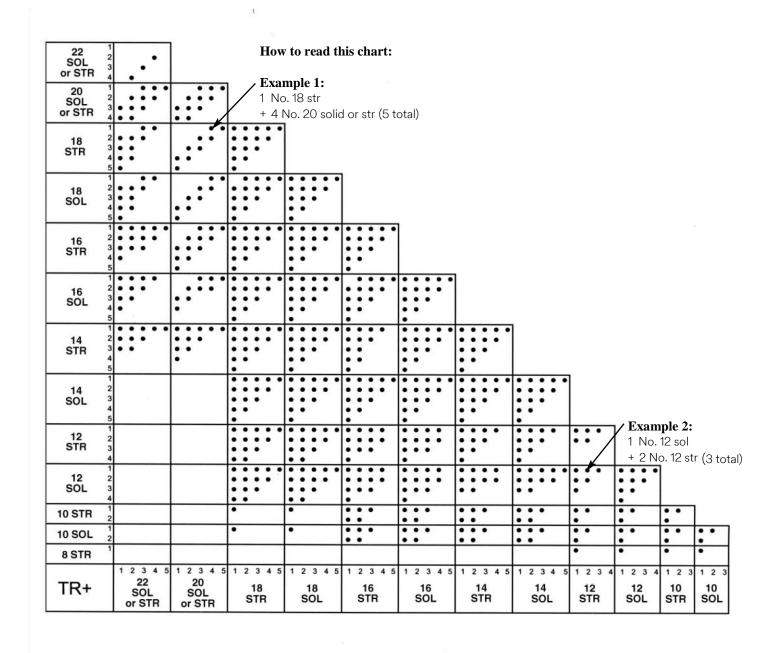
Engineering Specification

3M Wire Connector T/R+ is capable of connecting two or more wires in a pigtail application, in the wire range of No. 22 thru No. 8 AWG solid and/or stranded copper conductors. The connector shall be constructed of an active (live) spring with a corrosion resistant coating. The connector shall be UL LISTED and CSA Certified as a pressure wire connector. The connector shall be voltage rated 600 volts maximum building wire and 1000 volts maximum signs and lighting fixtures (luminaries). The connector shall have a maximum operating temperature of 105°C (221°F).



3M™ Wire Connector T/R+

AWG Wire Combinations Copper to Copper Conductors



Installation Instructions



Working around energized systems may cause serious injury or death. Installation should be performed by personnel familiar with good safety practice in handling electrical equipment. De-energize and ground all electrical systems before installing product.

- 1. Strip wire insulation 1/2".
- 2. Firmly grasp wires, making sure insulation ends are even and tightly bundled. (Wires may be twisted or untwisted.) Lead stranded wires slightly. Slip the connector over wire tips.
- **3.** Turn connector onto wires in clockwise direction until secure.
- 4. To remove, turn connector counter- clockwise.

Regulatory Agencies

UL Listed as a Pressure Cable Connector Tested per UL Standard 486C

UL File No. E23438

Operating Temperature: 105°C (221°F) Voltage Rating: 600 volts max. building wire; 1000 volts max. signs and fixtures Flammability

Rating: UL94 V-2

CSA Certified-CSA Standard C22.2 No. 0,

188-M1983

CSA File No. LR15503

Operating Temperature: 105°C (221°F)

Voltage Rating: 600 volts max. building wire 1000

volts max. signs and luminaires.

Flammability Rating: C22.2 No. 0.6 V-2 Operating Temperature: 105°C (221°F) Voltage Rating: 600 volts max. building wire; 1000 volts max. signs and fixtures Flammability

Rating: UL94 V-2

Federal Specification W-S-610:

"Commercial package only"
Type Class Kind Style
1 1 Cu G

Metric Wire Combinations

Copper Conductors Only

Cross Secti	Cross Section Capacity		
Minimum	Maximum		
2.0mm²	12.5mm²		

	Conductor Combinatio	ns
Quantity	Size	Туре
6	0,5mm²	sol/str
3-6	0,75mm²	sol/str
2-6	1,0mm²	sol/str
2-6	1,5mm²	sol/str
2.5	2,5mm²	sol/str
2.3	4.0 mm²	sol/str

Only AWG combinations are UL Listed or CSA Certified.

3M is a trademark of 3M Company.



is a trademark of Underwriters Laboratories.



is a trademark of Canadian Standards Association.

Important Notice	All statements, technical information, and recommendations related to 3M's products are based on information believed to be reliable, but the accuracy or completeness is not guaranteed. Before using this product, you must evaluate it and determine if it is suitable for your intended application. You assume all risks and liability associated with such use. Any statements related to the product, which are not contained in 3M's current publications, or any contrary statements contained on your purchase order, shall have no force or effect unless expressly agreed upon, in writing, by an authorized officer of 3M.	
Warranty; Limited Remedy; Limited Liability	emedy; Limited MAKES NO OTHER WARRANTIES INCLUDING, BUT NOT LIMITED TO, ANY IMPLIED	



Electrical Markets Division Austin, TX Phone: 800-245-3573

www.3M.com/electrical

Please Recycle. Printed in USA. © 3M 2019. All Rights Reserved. 78-8126-0603-0 Rev B