





SLIM 80W LED WALL PACK

### **DESCRIPTION**

Slim Non Cutoff LED Wall Pack | Power Select | Color Select | 120-277V Input | Medium Housing | Bronze Finish | Glass Lens

#### **APPLICATION**

Building mount for exterior illumination (perimeters, pathways, loading docks, and other general security lighting requirements)











### **PRODUCT FEATURES**

- Keystone Power Select technology (80/70/55W)
- Keystone Color Select technology (3000/4000/5000K)
- Slim, low profile design that matches footprint and distribution of legacy HID wall packs. Optimized for one-for-one replacements
- Heavy duty die cast aluminum housing with (5) 1/2" threaded conduit hubs: (1) on back and (1) on all four sides
- Powered by Keystone 0–10V dimming LED drivers
- Built-in dusk-to-dawn photocell behind translucent 3/4" threaded plug with anti-yellowing agent
- Borosilicate glass lens diffuses light source and provides uniform distribution
- Covers footprint of mid-size HID wallpacks
- Ambient operating temperature: -40°C/-40°F to 50°C/122°F
- UL Certified for wet locations; IP65 rated
- Fixture impact rating IK06
- Power Factor: >0.95
- THD: <20%
- LED chip lifetime: L70 >100,000 hrs @ 25°C/77°F ambient fixture temperature
- Meets FCC Part 15, Part B, Class A standards for conducted and radiated emissions

### **PRODUCT SPECIFICATIONS**

Catalog Number	Wattage	ССТ	Lumens	Efficacy	Input Voltage	Dimming	CRI	Photocell	Housing Color	Legacy Equivalent
	80W	3000K	10560 lm	132 lm/W	120- 277V	0–10V >8	>80	Included	Bronze	320W MH
		4000K	11280 lm	141 lm/W						
		5000K	10960 lm	137 lm/W						
	70W	3000K	9380 lm	134 lm/W						
KT-WPLED80PS-M4-8CSB-VDIM		4000K	10010 lm	143 lm/W						
		5000K	9800 lm	140 lm/W						
		3000K	7645 lm	139 lm/W						
	55W	4000K	8030 lm	146 lm/W						
		5000K	7975 lm	145 lm/W						

<sup>\*</sup> Color Uniformity: CCT (Correlated Color Temperature) range as per guidelines outlined in ANSI C78.377-2017

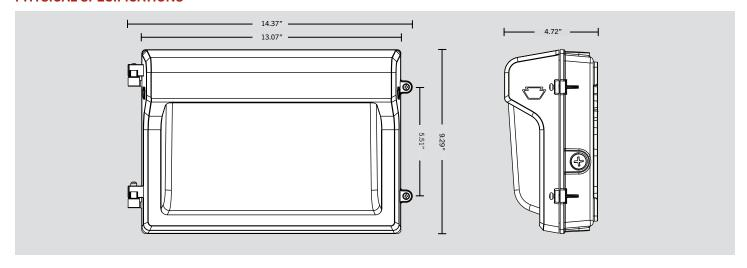






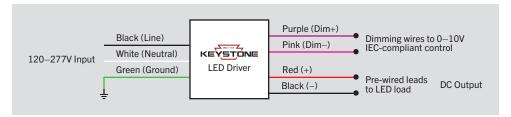
SLIM 80W LED WALL PACK

### **PHYSICAL SPECIFICATIONS**



### **GENERAL SETUP INSTRUCTIONS**

### GENERAL WIRING DIAGRAM



**Caution:** Before installing, make certain that AC power to the fixture is off.

Caution: The electrical rating of this product is 120–277V. Installer must confirm that there is 120–277V at the fixture before installation.

### PHOTOCELL ENABLE/DISABLE

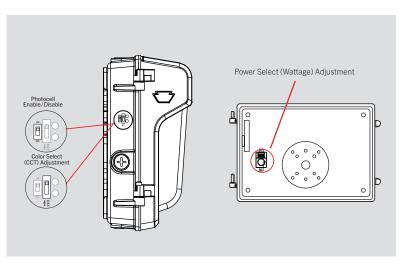
This fixture is equipped with a dusk-to-dawn photocell behind the translucent knock-out (KO) cover. Adjust the dip switch to enable (ON) or disable (OFF) the photocell function (see illustrations to the right). Fixture comes preset with photocell enabled unless otherwise noted.

### **COLOR SELECT (CCT) ADJUSTMENT**

This fixture is equipped with Color Select technology. There is an adjustable dip switch behind the translucent knock-out (KO) cover to change CCT between 5000K, 4000K, and 3000K (see illustrations to the right). Fixture comes preset at 5000K unless otherwise noted.

### POWER SELECT (WATTAGE) ADJUSTMENT

The Power Select dial for this fixture is located inside of the housing. To access the dial, open the fixture face (see below instructions for reference). This wall pack is selectable between 3 wattage options, and is preset to the highest option. Please see chart below for details.



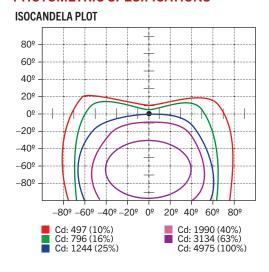






# KT-WPLED80PS-M4-8CSB-VDIM SLIM 80W LED WALL PACK

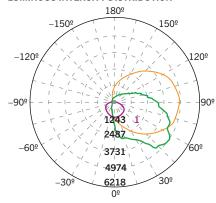
### PHOTOMETRIC SPECIFICATIONS



**MOUNTING** 

Side view

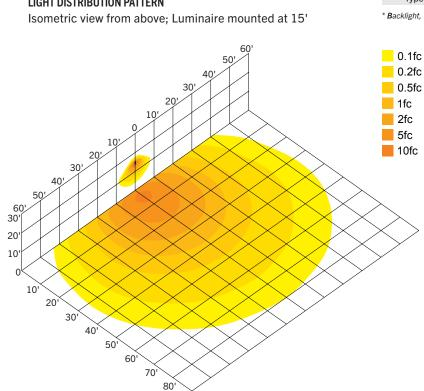
### **LUMINOUS INTENSITY DISTRIBUTION**



Average diffuse angle (50%): 122.79

- 1 Violet C0 C180
- 2 Green C90-C270
- 3 Orange G56
- Unit: cd

### LIGHT DISTRIBUTION PATTERN



### **FLUX DISTRIBUTION**

Zone	Lumens	% Luminaire
Forward Light	8,333 lm	77.0%
0º-30º	985 lm	9.1%
30º-60º	3,431 lm	31.7%
60º-80º	2,829 lm	26.1%
80º-90º	1,088 lm	10.1%
Back Light	561 lm	5.2%
0º-30º	201 lm	1.9%
30º-60º	219 lm	2.0%
60º-80º	113 lm	1.0%
80º-90º	27 lm	0.2%
Up Light	1,929 lm	17.8%
90º-100º	790 lm	7.3%
100º-180º	1,139 lm	10.5%

BUG* Rating				
Asymmetrical Luminare Types				
Type I, II, III, IV B1 U5 G5				
<b>Quadrilateral Symmetrical Luminare Types</b>				
Type V, Area Light	B1 U5 G5			

<sup>\*</sup> Backlight, Uplight, Glare







### **ACCESSORIES**

#### **SENSORS**

Factory-Installable OR Field-Installable (field-installable purchased separately)

$\checkmark$	SUFFIX*	CATALOG NUMBER	DESCRIPTION	UPC	EASY CODE
	/MW3	KTS-MW3-UV-KO-K1	Microwave Sensor Kit, Includes 120-277V input to 12V DC convertor & 12V input sensor head, IP65. Bi-Level Control with Adjustable Hold Time, Dim Level and Standby Time. Installs via standard 1/2in KO	843654134147	BKG-51



<sup>\*</sup> For factory installation of accessory, add suffix to fixture part number (see ordering examples and instructions on last page of spec sheet).

### **CORD SETS**

Factory-Installable OR Field-Installable (field-installable purchased separately)

$\checkmark$	SUFFIX*	CATALOG NUMBER	DESCRIPTION	UPC	EASY CODE
	/515P6	KT-CS-515P-6-18/3	Cord set for high bay; 125V NEMA 5-15P; straight blade plug; 6' SJTOW cable; 18/3 wire	843654140124	UKH-26
	/L515P6	KT-CS-L515P-6-16/3	Cord set for high bays; 250V NEMA L5-15P; twist lock plug; 6' SJTOW cable; 16/3 wire	843654140186	POC-82



### **MOUNTS AND BRACKETS**

Field-Installable / Field-Use ONLY (purchased separately)

$\checkmark$	SUFFIX*	CATALOG NUMBER	DESCRIPTION	UPC	EASY CODE
	-	KT-WPLED-BP-M	Back Plate for Medium Size Wallpacks, Covers Legacy Style Large HID Housing Dimensions. Standard Bronze Color.	843654130613	CCJ-21



<sup>\*</sup> For factory installation of accessory, add suffix to fixture part number (see ordering examples and instructions on last page of spec sheet).

(Accessories continued on next page)

<sup>\*</sup> For factory installation of accessory, add suffix to fixture part number (see ordering examples and instructions on last page of spec sheet).

Note: For cord sets not listed here, please contact your Keystone sales rep.

<sup>\*</sup> For factory installation of accessory, add suffix to fixture part number (see ordering examples and instructions on last page of spec sheet).







SLIM 80W LED WALL PACK

### **ACCESSORIES** (continued)

### **SURGE PROTECTORS**

Factory-Installable OR Field-Installable (field-installable purchased separately)

	•					
$\checkmark$	SUFFIX*	CATALOG	NUMBER	DESCRIPTION	UPC	EASY CODE
	/10KV	KTSP-	10KV-C	External Surge Protector, compact design. Parallel Wiring, 120-277V Input, Max Peak Protection (10KV, 10KA)	843654129204	BUU-26
_						
	External Surg KTSP-1	ge Protector OKV-C				

<sup>\*</sup> For factory installation of accessory, add suffix to fixture part number (see ordering examples and instructions on last page of spec sheet).

### ORDERING INFORMATION

CATALOG NUMBER	R PACK QTY.	EASY CODE	UPC
KT-WPLED80PS-M4-8CS	B-VDIM 1	UCX-21	843654155548

### **CATALOG NUMBER BREAKDOWN**

### KT-WPLED80PS-M4-8CSB-VDIM

11 2 Fixture Type 6 Size 7 Style 1 Keystone Technologies Wall Pack Medium Slim, Low Profile 2 Fixture Type 3 LED Lamp 8 CRI 9 Color Select Designation 4 Max Wattage 8 3000/4000/5000K >80 5 Power Select 6 Size 10 Dimming 7 Style VDIM 0-10V

- 8 Color Temperature
- 9 Color Select Designation
- 10 Dimming
- 11 Additional Options (see below for details)







SLIM 80W LED WALL PACK

### **ORDERING EXAMPLES**

FIXTURE WITH MULTIPLE FACTORY-INSTALLED ACCESSORIES\*

KT-WPLED80PS-M4-8CSB-VDIM /MW3/515P6



FIXTURE WITH SINGLE FACTORY-INSTALLED ACCESSORY KT-WPLED80PS-M4-8CSB-VDIM /MW3



FIXTURE WITH NO FACTORY-INSTALLED ACCESSORIES **KT-WPLED80PS-M4-8CSB-VDIM** 

# KEYSTONE FIXTURE CATALOG NUMBER KT-WPLED35-M1-8CSB-VDIM SENSORS ✓ SUFFIX CATALOG NUMBER ✓ /MW3 KTS-MW3-UV-KO-K1

<sup>\*</sup> When ordering more then one factory-installed accessory, use multiple suffixes as shown in the ordering examples above.

Note: All accessories can also be ordered separately for field installation using just their regular Catalog Number, UPC, or Easy Code.